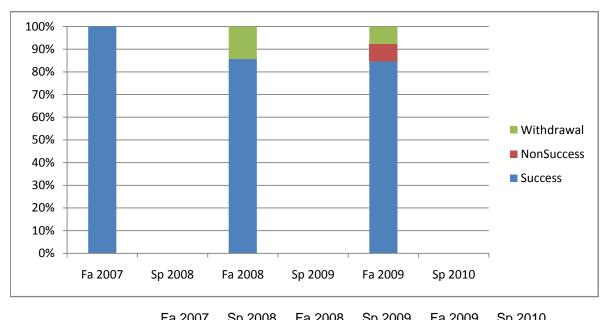
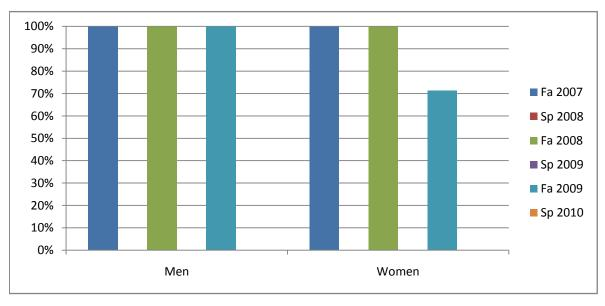
Chabot Success, Non-Success, and Withdrawal Rates By Semester Course: MUSL 2C



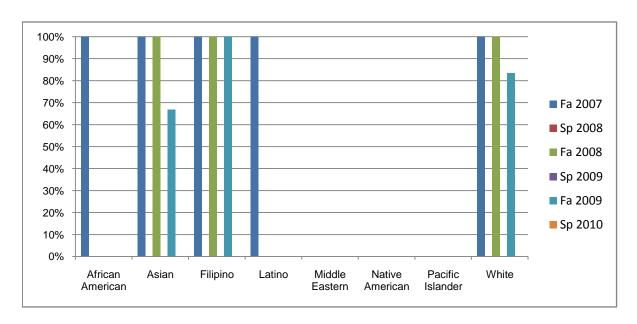
	Fa 2007	Sp 2008	ra 2008	Sp 2009	Fa 2009	Sp 2010
Success	100%	0%	86%	0%	85%	0%
Non-Success	0%	0%	0%	0%	8%	0%
Withdrawal	0%	0%	14%	0%	8%	0%
Total Percent	100%	0%	100%	0%	100%	0%
Total Enrolled	7	0	7	0	13	0

Chabot Success Rates By Gender and Semester Course: MUSL 2C



	Fa 2007	Sp 2008	Fa 2008	Sp 2009	Fa 2009	Sp 2010
Men						
Success	100%	0%	100%	0%	100%	0%
Non-Success	0%	0%	0%	0%	0%	0%
Withdrawal	0%	0%	0%	0%	0%	0%
Total Percent	100%	0%	100%	0%	100%	0%
Total Enrolled	5	0	4	0	5	0
Women						
Success	100%	0%	100%	0%	71%	0%
Non-Success	0%	0%	0%	0%	14%	0%
Withdrawal	0%	0%	0%	0%	14%	0%
Total Percent	100%	0%	100%	0%	100%	0%
Total Enrolled	2	0	2	0	7	0

Chabot Success Rates By Ethnicity and Semester Course: MUSL 2C



		Fa 2007	Sp 2008	Fa 2008	Sp 2009	Fa 2009	Sp 2010
African A	American		•				
	Success	100%	0%	0%	0%	0%	0%
	Non-Success	0%	0%	0%	0%	0%	0%
	Withdrawal	0%	0%	0%	0%	0%	0%
	Total Percent	100%	0%	0%	0%	0%	0%
	Total Enrolled	3	0	0	0	0	0
Asian							
	Success	100%	0%	100%	0%	67%	0%
	Non-Success	0%	0%	0%	0%	0%	0%
	Withdrawal	0%	0%	0%	0%	33%	0%
	Total Percent	100%	0%	100%	0%	100%	0%
	Total Enrolled	1	0	2	0	3	0
Filipino							
	Success	100%	0%	100%	0%	100%	0%
	Non-Success	0%	0%	0%	0%	0%	0%
	Withdrawal	0%	0%	0%	0%	0%	0%
	Total Percent	100%	0%	100%	0%	100%	0%
	Total Enrolled	1	0	2	0	2	0
Latino							
	Success	100%	0%	0%	0%	0%	0%
	Non-Success	0%	0%	0%	0%	0%	0%
	Withdrawal	0%	0%	0%	0%	0%	0%
	Total Percent	100%	0%	0%	0%	0%	0%
	Total Enrolled	1	0	0	0	0	0
Middle E	astern						
	Success	0%	0%	0%	0%	0%	0%
	Non-Success	0%	0%	0%	0%	0%	0%
	Withdrawal	0%	0%	0%	0%	0%	0%

	Total Percent	0%	0%	0%	0%	0%	0%
	Total Enrolled	0	0	0	0	0	0
Native A	merican						
	Success	0%	0%	0%	0%	0%	0%
	Non-Success	0%	0%	0%	0%	0%	0%
	Withdrawal	0%	0%	0%	0%	0%	0%
	Total Percent	0%	0%	0%	0%	0%	0%
	Total Enrolled	0	0	0	0	0	0
Pacific I	slander						
	Success	0%	0%	0%	0%	0%	0%
	Non-Success	0%	0%	0%	0%	0%	0%
	Withdrawal	0%	0%	0%	0%	0%	0%
	Total Percent	0%	0%	0%	0%	0%	0%
	Total Enrolled	0	0	0	0	0	0
White							
	Success	100%	0%	100%	0%	83%	0%
	Non-Success	0%	0%	0%	0%	17%	0%
	Withdrawal	0%	0%	0%	0%	0%	0%
	Total Percent	100%	0%	100%	0%	100%	0%
	Total Enrolled	1	0	2	0	6	0