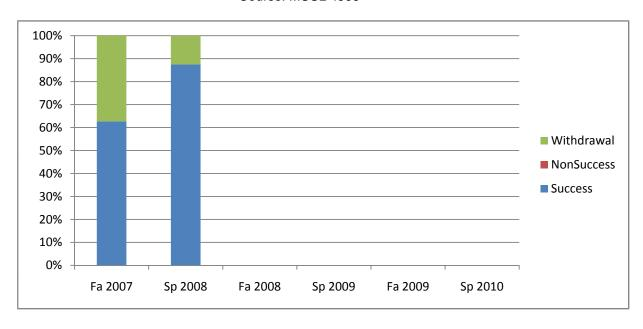
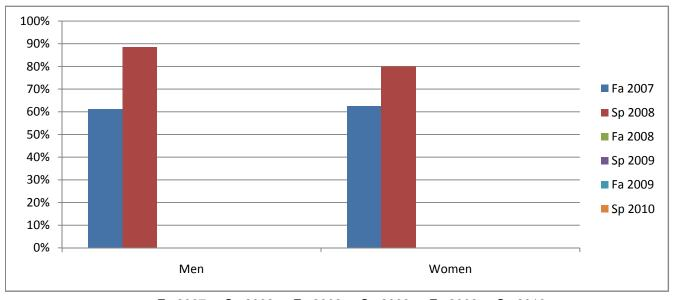
Chabot Success, Non-Success, and Withdrawal Rates By Semester Course: MUSL 4906



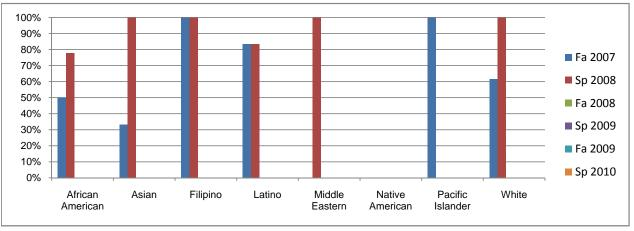
	Fa 2007	Sp 2008	Fa 2008	Sp 2009	Fa 2009	Sp 2010
Success	63%	88%	0%	0%	0%	0%
Non-Success	0%	0%	0%	0%	0%	0%
Withdrawal	37%	13%	0%	0%	0%	0%
Total Percent	100%	100%	0%	0%	0%	0%
Total Enrolled	59	32	0	0	0	0

Chabot Success Rates By Gender and Semester Course: MUSL 4906



	Fa 2007	Sp 2008	Fa 2008	Sp 2009	Fa 2009	Sp 2010
Men						
Success	61%	88%	0%	0%	0%	0%
Non-Success	0%	0%	0%	0%	0%	0%
Withdrawal	39%	12%	0%	0%	0%	0%
Total Percent	100%	100%	0%	0%	0%	0%
Total Enrolled	49	26	0	0	0	0
Women						
Success	63%	80%	0%	0%	0%	0%
Non-Success	0%	0%	0%	0%	0%	0%
Withdrawal	38%	20%	0%	0%	0%	0%
Total Percent	100%	100%	0%	0%	0%	0%
Total Enrolled	8	5	0	0	0	0

Chabot Success Rates By Ethnicity and Semester Course: MUSL 4906



		Fa 2007	Sp 2008	Fa 2008	Sp 2009	Fa 2009	Sp 2010
African A							
	Success	50%	78%	0%	0%	0%	0%
	Non-Success	0%	0%	0%	0%	0%	0%
	Withdrawal	50%	22%	0%	0%	0%	0%
	Total Percent	100%	100%	0%	0%	0%	0%
	Total Enrolled	20	9	0	0	0	0
Asian							
	Success	33%	100%	0%	0%	0%	0%
	Non-Success	0%	0%	0%	0%	0%	0%
	Withdrawal	67%	0%	0%	0%	0%	0%
	Total Percent	100%	100%	0%	0%	0%	0%
	Total Enrolled	3	2	0	0	0	0
Filipino							
-	Success	100%	100%	0%	0%	0%	0%
	Non-Success	0%	0%	0%	0%	0%	0%
	Withdrawal	0%	0%	0%	0%	0%	0%
	Total Percent	100%	100%	0%	0%	0%	0%
	Total Enrolled	1	2	0	0	0	0
Latino							
	Success	83%	83%	0%	0%	0%	0%
	Non-Success	0%	0%	0%	0%	0%	0%
	Withdrawal	17%	17%	0%	0%	0%	0%
	Total Percent	100%	100%	0%	0%	0%	0%
	Total Enrolled	12	6	0	0	0	0
Middle Ea		•=	ŭ	ŭ	ŭ	· ·	·
	Success	0%	100%	0%	0%	0%	0%
	Non-Success	0%	0%	0%	0%	0%	0%
	Withdrawal	100%	0%	0%	0%	0%	0%
	Total Percent	100%	100%	0%	0%	0%	0%
	Total Enrolled	1	1	0	0	0	0
Native An		•	•	·	·	·	•
Native All	Success	0%	0%	0%	0%	0%	0%
	Non-Success	0%	0%	0%	0%	0%	0%
	Withdrawal	0%	0%	0%	0%	0%	0%
	Total Percent	0%	0%	0%	0%	0%	0%
	Total Enrolled	0 % 0	0 %	0 %	0 %	0 %	0 %
Pacific Isl		U	U	U	U	U	U
Pacific IS	Success	100%	0%	0%	0%	0%	0%
		0%	0%		0%	0%	0%
	Non-Success	0%	- , -	0%			
	Withdrawal		0%	0%	0%	0%	0%
	Total Percent	100%	0%	0%	0%	0%	0%
140.14	Total Enrolled	2	0	0	0	0	0
White	0	000/	40001	001	001	001	00/
	Success	62%	100%	0%	0%	0%	0%
	Non-Success	0%	0%	0%	0%	0%	0%
	Withdrawal	38%	0%	0%	0%	0%	0%
	Total Percent	100%	100%	0%	0%	0%	0%
	Total Enrolled	13	6	0	0	0	0