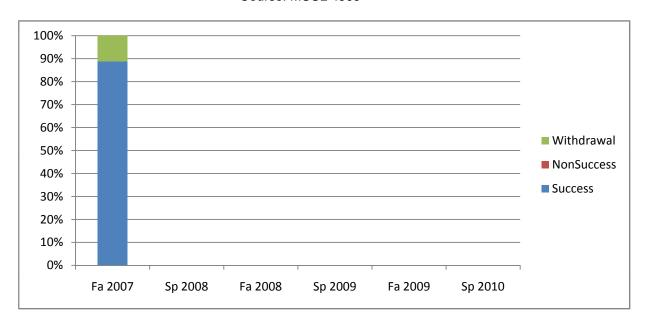

Chabot Success, Non-Success, and Withdrawal Rates By Semester Course: MUSL 4909



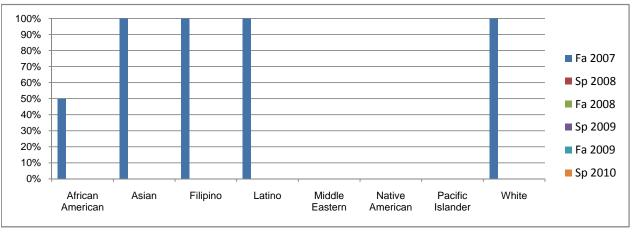
	Fa 2007	Sp 2008	Fa 2008	Sp 2009	Fa 2009	Sp 2010
Success	89%	0%	0%	0%	0%	0%
Non-Success	0%	0%	0%	0%	0%	0%
Withdrawal	11%	0%	0%	0%	0%	0%
Total Percent	100%	0%	0%	0%	0%	0%
Total Enrolled	9	0	0	0	0	0

## Chabot Success Rates By Gender and Semester Course: MUSL 4909



	Fa 2007	Sp 2008	Fa 2008	Sp 2009	Fa 2009	Sp 2010
Men						
Success	100%	0%	0%	0%	0%	0%
Non-Success	0%	0%	0%	0%	0%	0%
Withdrawal	0%	0%	0%	0%	0%	0%
Total Percent	100%	0%	0%	0%	0%	0%
Total Enrolled	8	0	0	0	0	0
Women						
Success	0%	0%	0%	0%	0%	0%
Non-Success	0%	0%	0%	0%	0%	0%
Withdrawal	100%	0%	0%	0%	0%	0%
Total Percent	100%	0%	0%	0%	0%	0%
Total Enrolled	1	0	0	0	0	0

## Chabot Success Rates By Ethnicity and Semester Course: MUSL 4909



		Fa 2007	Sp 2008	Fa 2008	Sp 2009	Fa 2009	Sp 2010
African Americ							
S	uccess	50%	0%	0%	0%	0%	0%
N	on-Success	0%	0%	0%	0%	0%	0%
V	/ithdrawal	50%	0%	0%	0%	0%	0%
T	otal Percent	100%	0%	0%	0%	0%	0%
T	otal Enrolled	2	0	0	0	0	0
Asian							
S	uccess	100%	0%	0%	0%	0%	0%
N	on-Success	0%	0%	0%	0%	0%	0%
V	/ithdrawal	0%	0%	0%	0%	0%	0%
T	otal Percent	100%	0%	0%	0%	0%	0%
Т	otal Enrolled	1	0	0	0	0	0
Filipino			-			-	_
•	uccess	100%	0%	0%	0%	0%	0%
_	on-Success	0%	0%	0%	0%	0%	0%
	/ithdrawal	0%	0%	0%	0%	0%	0%
	otal Percent	100%	0%	0%	0%	0%	0%
	otal Enrolled	1	0	0	0	0	0
Latino		•	•	J	•	•	·
	uccess	100%	0%	0%	0%	0%	0%
_	on-Success	0%	0%	0%	0%	0%	0%
	/ithdrawal	0%	0%	0%	0%	0%	0%
	otal Percent	100%	0%	0%	0%	0%	0%
	otal Enrolled	2	0	0	0	0	0 /0
ر Middle Eastern		_	Ū	Ū	Ū	Ū	Ū
	uccess	0%	0%	0%	0%	0%	0%
_	on-Success	0%	0%	0%	0%	0%	0%
	/ithdrawal	0%	0%	0%	0%	0%	0%
= :	otal Percent	0%	0%	0%	0%	0%	0%
	otal Enrolled	0	0	0	0	0	0 /0
ا Native America		U	U	U	U	U	U
	uccess	0%	0%	0%	0%	0%	0%
_	on-Success	0%	0% 0%	0% 0%	0%	0%	0% 0%
	/ithdrawal	0%	0% 0%	0% 0%	0% 0%	0% 0%	0% 0%
	otal Percent	0%	0%	0% 0%	0%	0%	0%
	otal Percent otal Enrolled	0% <b>0</b>	0% <b>0</b>	0% <b>0</b>	0% <b>0</b>	0% <b>0</b>	0% <b>0</b>
ا Pacific Islande		U	U	U	U	U	U
	r uccess	0%	0%	0%	0%	0%	0%
_							
	on-Success	0%	0%	0%	0%	0%	0%
	/ithdrawal	0%	0%	0%	0%	0%	0%
	otal Percent	0%	0%	0%	0%	0%	0%
	otal Enrolled	0	0	0	0	0	0
White		40001	001	001	201	201	601
_	uccess	100%	0%	0%	0%	0%	0%
	on-Success	0%	0%	0%	0%	0%	0%
	/ithdrawal	0%	0%	0%	0%	0%	0%
	otal Percent	100%	0%	0%	0%	0%	0%
T	otal Enrolled	3	0	0	0	0	0