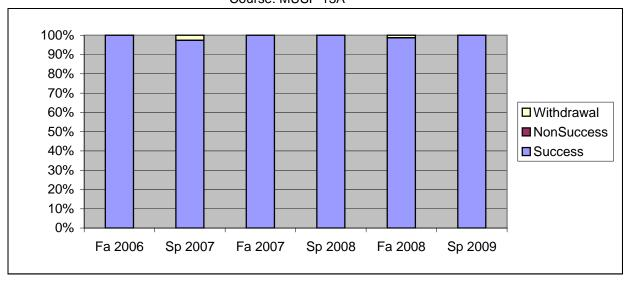
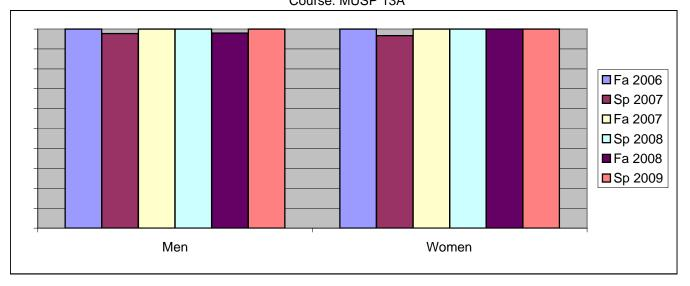
Chabot Success, Non-Success, and Withdrawal Rates By Semester Course: MUSP 13A



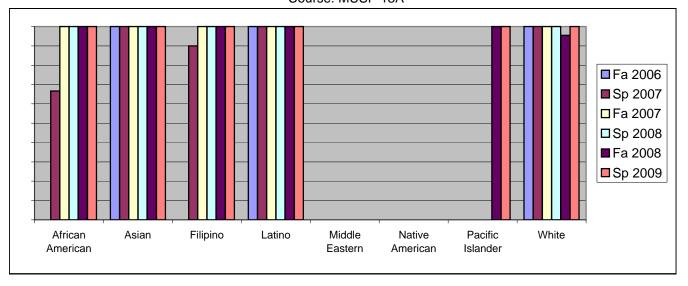
	Fa 2006	Sp 2007	Fa 2007	Sp 2008	Fa 2008	Sp 2009
Success	100%	97%	100%	100%	99%	100%
Non-Success	0%	0%	0%	0%	0%	0%
Withdrawal	0%	3%	0%	0%	1%	0%
Total Percent	100%	100%	100%	100%	100%	100%
Total Enrolled	24	75	77	67	74	40

Chabot Success Rates By Gender and Semester Course: MUSP 13A



	Fa 2006	Sp 2007	Fa 2007	Sp 2008	Fa 2008	Sp 2009
Men		-				-
Success	100%	98%	100%	100%	98%	100%
Non-Success	0%	0%	0%	0%	0%	0%
Withdrawal	0%	2%	0%	0%	2%	0%
Total Percent	100%	100%	100%	100%	100%	100%
Total Enrolled	13	45	44	41	49	27
Women						
Success	100%	97%	100%	100%	100%	100%
Non-Success	0%	0%	0%	0%	0%	0%
Withdrawal	0%	3%	0%	0%	0%	0%
Total Percent	100%	100%	100%	100%	100%	100%
Total Enrolled	11	30	33	26	25	13

Chabot Success Rates By Ethnicity and Semester Course: MUSP 13A



		Fa 2006	Sp 2007	Fa 2007	Sp 2008	Fa 2008	Sp 2009
African A	merican						
	Success	0%	67%	100%	100%	100%	100%
	Non-Success	0%	0%				
	Withdrawal	0%	33%	0%	0%	0%	0%
	Total Percent	0%	100%	100%	100%	100%	100%
	Total Enrolled	0	3	1	2	1	1
Asian							
	Success	100%	100%				
	Non-Success	0%	0%	0%	0%	0%	0%
	Withdrawal	0%	0%	0%	0%	0%	0%
	Total Percent	100%	100%	100%	100%	100%	100%
	Total Enrolled	1	15	20	20	16	13
Filipino							
	Success	0%	90%	100%	100%	100%	100%
	Non-Success	0%	0%	0%	0%	0%	0%
	Withdrawal	0%	10%	0%	0%	0%	0%
	Total Percent	0%	100%	100%	100%	100%	100%
	Total Enrolled	0	10	10	10	17	8
Latino							
	Success	100%	100%	100%	100%	100%	100%
	Non-Success	0%	0%	0%	0%	0%	0%
	Withdrawal	0%	0%	0%	0%	0%	0%
	Total Percent	100%	100%	100%	100%	100%	100%
	Total Enrolled	6	9	9	8	10	4
Middle Ea	astern						
	Success	0%	0%	0%	0%	0%	0%
	Non-Success	0%	0%	0%	0%	0%	0%
	Withdrawal	0%	0%	0%	0%	0%	0%
	Total Percent	0%	0%	0%	0%	0%	0%
	Total Enrolled	0	0	0	0	0	0
Native Ar	merican						
	Success	0%	0%	0%	0%	0%	0%
	Non-Success	0%	0%	0%	0%	0%	0%
	Withdrawal	0%	0%	0%	0%	0%	0%

	Total Percent	0%	0%	0%	0%	0%	0%	
	Total Enrolled	0	0	0	0	0	0	
Pacific Is	slander							
	Success	0%	0%	0%	0%	100%	100%	
	Non-Success	0%	0%	0%	0%	0%	0%	
	Withdrawal	0%	0%	0%	0%	0%	0%	
	Total Percent	0%	0%	0%	0%	100%	100%	
	Total Enrolled	0	0	0	0	2	1	
White	Total Enrolled	0	0	0	0	2	1	
White	Total Enrolled Success	<b>0</b> 100%	<b>0</b> 100%	<b>0</b> 100%	<b>0</b> 100%	<b>2</b> 95%	<b>1</b> 100%	
White			-	_	-	_	•	
White	Success	100%	100%	100%	100%	95%	100%	
White	Success Non-Success	100% 0%	100% 0%	100% 0%	100% 0%	95% 0%	100% 0%	