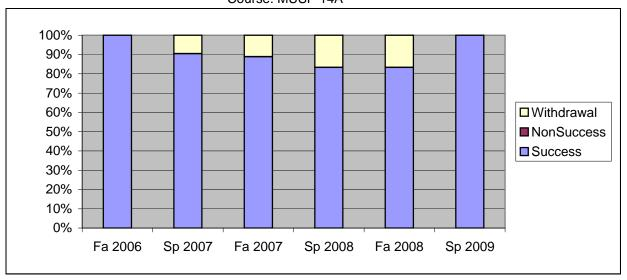
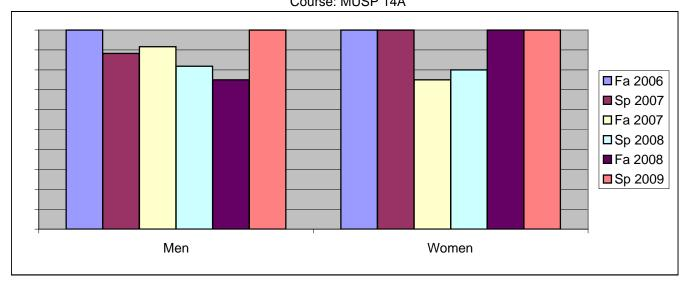
Chabot Success, Non-Success, and Withdrawal Rates By Semester Course: MUSP 14A



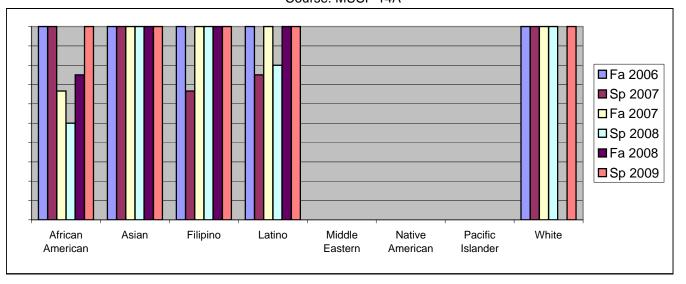
	Fa 2006	Sp 2007	Fa 2007	Sp 2008	Fa 2008	Sp 2009
Success	100%	90%	89%	83%	83%	100%
Non-Success	0%	0%	0%	0%	0%	0%
Withdrawal	0%	10%	11%	17%	17%	0%
Total Percent	100%	100%	100%	100%	100%	100%
Total Enrolled	19	21	18	18	18	17

Chabot Success Rates By Gender and Semester Course: MUSP 14A



	Fa 2006	Sp 2007	Fa 2007	Sp 2008	Fa 2008	Sp 2009
Men		•		·		•
Success	100%	88%	92%	82%	75%	100%
Non-Success	0%	0%	0%	0%	0%	0%
Withdrawal	0%	12%	8%	18%	25%	0%
Total Percent	100%	100%	100%	100%	100%	100%
Total Enrolled	13	17	12	11	12	13
Women						
Success	100%	100%	75%	80%	100%	100%
Non-Success	0%	0%	0%	0%	0%	0%
Withdrawal	0%	0%	25%	20%	0%	0%
Total Percent	100%	100%	100%	100%	100%	100%
Total Enrolled	6	3	4	5	4	3

Chabot Success Rates By Ethnicity and Semester Course: MUSP 14A



		Fa 2006	Sp 2007	Fa 2007	Sp 2008	Fa 2008	Sp 2009	
African American								
	Success	100%	100%	67%	50%	75%	100%	
	Non-Success	0%	0%	0%	0%	0%	0%	
	Withdrawal	0%	0%	33%	50%	25%	0%	
	Total Percent	100%	100%	100%	100%	100%	100%	
	Total Enrolled	1	2	3	4	4	1	
Asian								
	Success	100%	100%	100%	100%	100%	100%	
	Non-Success	0%	0%	0%	0%	0%	0%	
	Withdrawal	0%	0%	0%	0%	0%	0%	
	Total Percent	100%	100%	100%	100%	100%	100%	
	Total Enrolled	2	1	3	3	3	4	
Filipino								
	Success	100%	67%	100%	100%	100%	100%	
	Non-Success	0%	0%	0%	0%	0%	0%	
	Withdrawal	0%	33%	0%	0%	0%	0%	
	Total Percent	100%	100%	100%	100%	100%	100%	
	Total Enrolled	3	3	1	1	1	2	
Latino								
	Success	100%	75%	100%	80%	100%	100%	
	Non-Success	0%	0%	0%	0%	0%	0%	
	Withdrawal	0%	25%	0%	20%	0%	0%	
	Total Percent	100%	100%	100%	100%	100%	100%	
	Total Enrolled	4	4	4	5	5	4	
Middle Eastern								
	Success	0%	0%	0%	0%	0%	0%	
	Non-Success	0%	0%	0%	0%	0%	0%	
	Withdrawal	0%	0%	0%	0%	0%	0%	
	Total Percent	0%	0%	0%	0%	0%	0%	
	Total Enrolled	0	0	0	0	0	0	
Native A	merican							
	Success	0%	0%	0%			0%	
	Non-Success	0%	0%	0%	0%		0%	
	Withdrawal	0%	0%	0%	0%	0%	0%	

	Total Percent	0%	0%	0%	0%	0%	0%
	Total Enrolled	0	0	0	0	0	0
Pacific Is	slander						
	Success	0%	0%	0%	0%	0%	0%
	Non-Success	0%	0%	0%	0%	0%	0%
	Withdrawal	0%	0%	0%	0%	0%	0%
	Total Percent	0%	0%	0%	0%	0%	0%
	Total Enrolled	0	0	0	0	0	0
White							
	Success	100%	100%	100%	100%	0%	100%
	Non-Success	0%	0%	0%	0%	0%	0%
	Withdrawal	0%	0%	0%	0%	100%	0%
	Total Percent	100%	100%	100%	100%	100%	100%
	Total Enrolled	7	7	2	2	1	2