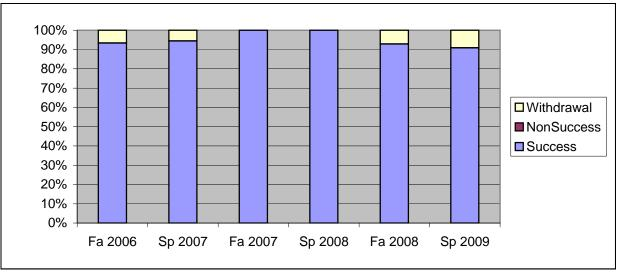
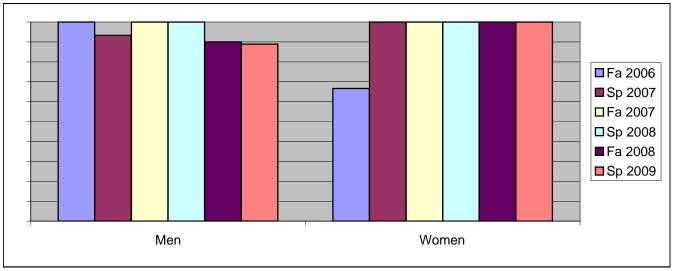
Chabot Success, Non-Success, and Withdrawal Rates By Semester Course: MUSP 15A



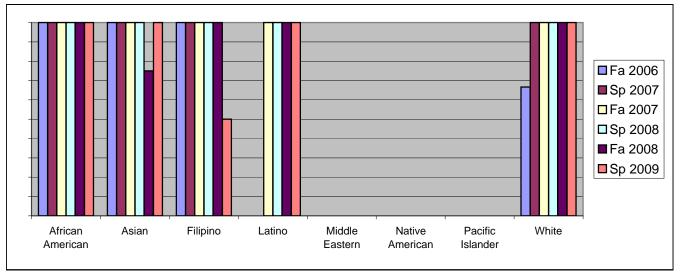
	Fa 2006	Sp 2007	Fa 2007	Sp 2008	Fa 2008	Sp 2009
Success	93%	94%	100%	100%	93%	91%
Non-Success	0%	0%	0%	0%	0%	0%
Withdrawal	7%	6%	0%	0%	7%	9%
Total Percent	100%	100%	100%	100%	100%	100%
Total Enrolled	15	18	16	16	14	11

Chabot Success Rates By Gender and Semester Course: MUSP 15A



	Fa 2006	Sp 2007	Fa 2007	Sp 2008	Fa 2008	Sp 2009
Men						
Success	100%	93%	100%	100%	90%	89%
Non-Success	0%	0%	0%	0%	0%	0%
Withdrawal	0%	7%	0%	0%	10%	11%
Total Percent	100%	100%	100%	100%	100%	100%
Total Enrolled	12	15	15	14	10	9
Women						
Success	67%	100%	100%	100%	100%	100%
Non-Success	0%	0%	0%	0%	0%	0%
Withdrawal	33%	0%	0%	0%	0%	0%
Total Percent	100%	100%	100%	100%	100%	100%
Total Enrolled	3	3	1	2	4	1

Chabot Success Rates By Ethnicity and Semester Course: MUSP 15A



		Fa 2006	Sp 2007	Fa 2007	Sp 2008	Fa 2008	Sp 2009		
African American									
	Success	100%	100%	100%	100%	100%	100%		
	Non-Success	0%	0%						
	Withdrawal	0%	0%	0%	0%	0%	0%		
	Total Percent	100%	100%	100%	100%	100%	100%		
	Total Enrolled	2	3	3	1	1	1		
Asian									
	Success	100%	100%	100%	100%	75%	100%		
	Non-Success	0%	0%	0%	0%	0%	0%		
	Withdrawal	0%	0%	0%	0%	25%	0%		
	Total Percent	100%	100%	100%	100%	100%	100%		
	Total Enrolled	4	3	1	2	4	1		
Filipino									
	Success	100%	100%	100%	100%	100%	50%		
	Non-Success	0%	0%	0%	0%	0%	0%		
	Withdrawal	0%	0%	0%	0%	0%	50%		
	Total Percent	100%	100%	100%	100%	100%	100%		
	Total Enrolled	3	4	5	5	2	2		
Latino									
	Success	0%	0%	100%	100%	100%	100%		
	Non-Success	0%	0%	0%	0%	0%	0%		
	Withdrawal	0%	0%	0%	0%	0%	0%		
	Total Percent	0%	0%	100%	100%	100%	100%		
	Total Enrolled	0	0	1	1	2	2		
Middle E	astern								
	Success	0%	0%	0%	0%	0%	0%		
	Non-Success	0%	0%	0%	0%	0%	0%		
	Withdrawal	0%	0%	0%	0%	0%	0%		
	Total Percent	0%	0%	0%	0%	0%	0%		
	Total Enrolled	0	0	0	0	0	0		
Native A	merican								
	Success	0%	0%			0%	0%		
	Non-Success	0%	0%	0%					
	Withdrawal	0%	100%	0%	0%	0%	0%		

	Total Percent	0%	100%	0%	0%	0%	0%
	Total Enrolled	0	1	0	0	0	0
Pacific Is	slander						
	Success	0%	0%	0%	0%	0%	0%
	Non-Success	0%	0%	0%	0%	0%	0%
	Withdrawal	0%	0%	0%	0%	0%	0%
	Total Percent	0%	0%	0%	0%	0%	0%
	Total Enrolled	0	0	0	0	0	0
White							
	Success	67%	100%	100%	100%	100%	100%
	Non-Success	0%	0%	0%	0%	0%	0%
	Withdrawal	33%	0%	0%	0%	0%	0%
	Total Percent	100%	100%	100%	100%	100%	100%
	Total Enrolled	3	4	4	4	3	3