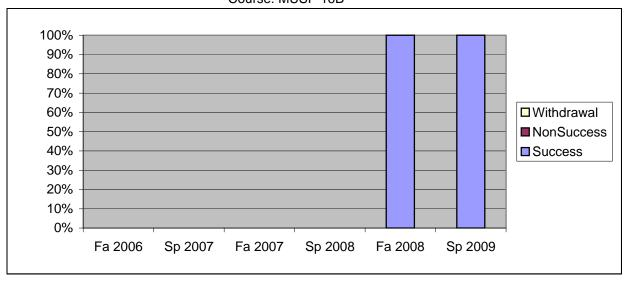
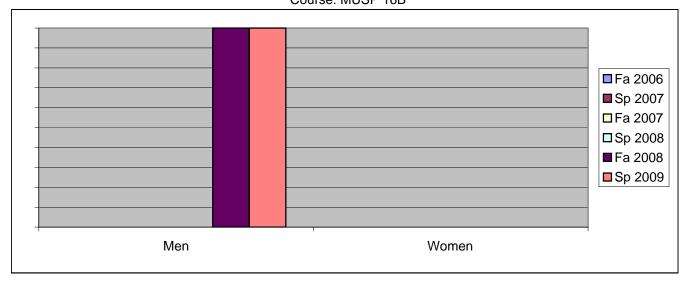
Chabot Success, Non-Success, and Withdrawal Rates By Semester Course: MUSP 16B



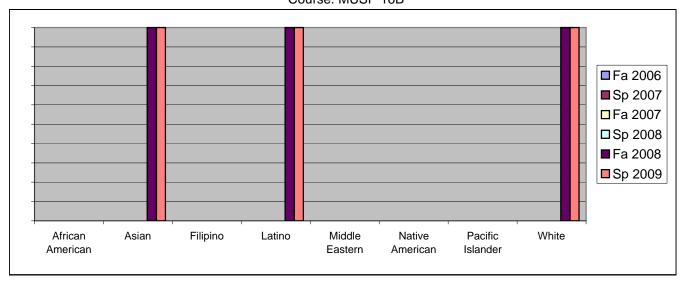
	Fa 2006	Sp 2007	Fa 2007	Sp 2008	Fa 2008	Sp 2009
Success	0%	0%	0%	0%	100%	100%
Non-Success	0%	0%	0%	0%	0%	0%
Withdrawal	0%	0%	0%	0%	0%	0%
Total Percent	0%	0%	0%	0%	100%	100%
Total Enrolled	0	0	0	0	9	8

Chabot Success Rates By Gender and Semester Course: MUSP 16B



	Fa 2006	Sp 2007	Fa 2007	Sp 2008	Fa 2008	Sp 2009
Men		•		·		•
Success	0%	0%	0%	0%	100%	100%
Non-Success	0%	0%	0%	0%	0%	0%
Withdrawal	0%	0%	0%	0%	0%	0%
Total Percent	0%	0%	0%	0%	100%	100%
Total Enrolled	0	0	0	0	8	8
Women						
Success	0%	0%	0%	0%	0%	0%
Non-Success	0%	0%	0%	0%	0%	0%
Withdrawal	0%	0%	0%	0%	0%	0%
Total Percent	0%	0%	0%	0%	0%	0%
Total Enrolled	0	0	0	0	0	0

Chabot Success Rates By Ethnicity and Semester Course: MUSP 16B



		Fa 2006	Sp 2007	Fa 2007	Sp 2008	Fa 2008	Sp 2009
African A	merican						
	Success	0%	0%	0%	0%	0%	0%
	Non-Success	0%	0%	0%	0%	0%	0%
	Withdrawal	0%	0%	0%	0%	0%	0%
	Total Percent	0%	0%	0%	0%	0%	0%
	Total Enrolled	0	0	0	0	0	0
Asian							
	Success	0%	0%		0%		
	Non-Success	0%	0%	0%	0%		
	Withdrawal	0%	0%	0%	0%	0%	
	Total Percent	0%	0%	0%	0%	100%	100%
	Total Enrolled	0	0	0	0	2	2
Filipino							
	Success	0%	0%		0%		
	Non-Success	0%	0%		0%		
	Withdrawal	0%	0%		0%		
	Total Percent	0%	0%	0%	0%	0%	0%
	Total Enrolled	0	0	0	0	0	0
Latino							
	Success	0%	0%		0%		
	Non-Success	0%	0%		0%		
	Withdrawal	0%	0%		0%		
	Total Percent	0%	0%	0%	0%	100%	100%
	Total Enrolled	0	0	0	0	2	2
Middle Ea	astern						
	Success	0%	0%		0%		
	Non-Success	0%	0%		0%		
	Withdrawal	0%	0%		0%		
	Total Percent	0%	0%		0%		0%
	Total Enrolled	0	0	0	0	0	0
Native Ar							
	Success	0%	0%		0%		
	Non-Success	0%	0%		0%		
	Withdrawal	0%	0%	0%	0%	0%	0%

	Total Percent	0%	0%	0%	0%	0%	0%	
	Total Enrolled	0	0	0	0	0	0	
Pacific Is	slander							
	Success	0%	0%	0%	0%	0%	0%	
	Non-Success	0%	0%	0%	0%	0%	0%	
	Withdrawal	0%	0%	0%	0%	0%	0%	
	Total Percent	0%	0%	0%	0%	0%	0%	
	Total Enrolled	0	0	0	0	0	0	
White								
	Success	0%	0%	0%	0%	100%	100%	
	Non-Success	0%	0%	0%	0%	0%	0%	
	Withdrawal	0%	0%	0%	0%	0%	0%	
	Total Percent	0%	0%	0%	0%	100%	100%	
	Total Enrolled	0	0	0	0	4	3	