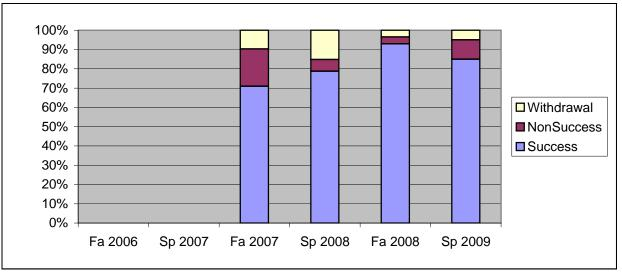
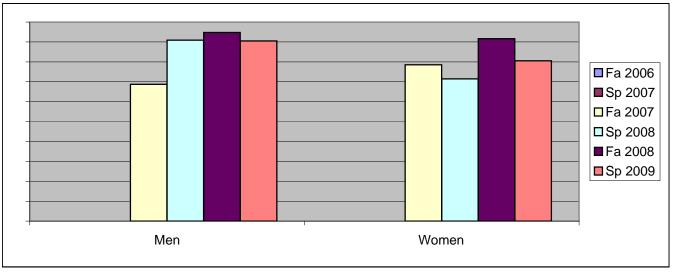
Chabot Success, Non-Success, and Withdrawal Rates By Semester Course: MUSP 44



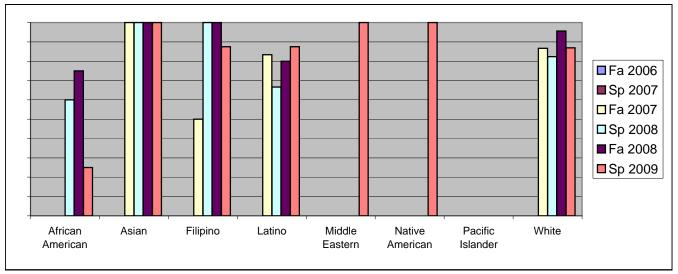
	Fa 2006	Sp 2007	Fa 2007	Sp 2008	Fa 2008	Sp 2009
Success	0%	0%	71%	79%	93%	85%
Non-Success	0%	0%	19%	6%	4%	10%
Withdrawal	0%	0%	10%	15%	4%	5%
Total Percent	0%	0%	100%	100%	100%	100%
Total Enrolled	0	0	31	33	57	60

Chabot Success Rates By Gender and Semester Course: MUSP 44



	Fa 2006	Sp 2007	Fa 2007	Sp 2008	Fa 2008	Sp 2009
Men						
Success	0%	0%	69%	91%	95%	90%
Non-Success	0%	0%	25%	0%	0%	10%
Withdrawal	0%	0%	6%	9%	5%	0%
Total Percent	0%	0%	100%	100%	100%	100%
Total Enrolled	0	0	16	11	19	21
Women						
Success	0%	0%	79%	71%	92%	81%
Non-Success	0%	0%	7%	10%	6%	11%
Withdrawal	0%	0%	14%	19%	3%	8%
Total Percent	0%	0%	100%	100%	100%	100%
Total Enrolled	0	0	14	21	36	36

Chabot Success Rates By Ethnicity and Semester Course: MUSP 44



		Fa 2006	Sp 2007	Fa 2007	Sp 2008	Fa 2008	Sp 2009		
African American									
	Success	0%	0%	0%	60%	75%	25%		
	Non-Success	0%	0%	0%	20%	25%	25%		
	Withdrawal	0%	0%	100%	20%	0%	50%		
	Total Percent	0%	0%	100%	100%	100%	100%		
	Total Enrolled	0	0	1	5	4	4		
Asian									
	Success	0%	0%	100%	100%	100%	100%		
	Non-Success	0%	0%	0%	0%	0%	0%		
	Withdrawal	0%	0%	0%	0%	0%	0%		
	Total Percent	0%	0%	100%	100%	100%	100%		
	Total Enrolled	0	0	1	1	6	6		
Filipino									
	Success	0%	0%	50%	100%	100%	88%		
	Non-Success	0%	0%	0%	0%	0%	13%		
	Withdrawal	0%	0%	50%	0%	0%	0%		
	Total Percent	0%	0%	100%	100%	100%	100%		
	Total Enrolled	0	0	2		6	8		
Latino									
	Success	0%	0%	83%	67%	80%	88%		
	Non-Success	0%	0%	17%	0%	0%	13%		
	Withdrawal	0%	0%	0%	33%	20%	0%		
	Total Percent	0%	0%	100%	100%	100%	100%		
	Total Enrolled	0	0	6	6	10	8		
Middle E	astern								
	Success	0%	0%	0%	0%	0%	100%		
	Non-Success	0%	0%	0%	0%	0%	0%		
	Withdrawal	0%	0%	0%	0%	0%	0%		
	Total Percent	0%	0%	0%	0%	0%	100%		
	Total Enrolled	0	0	0	0	0	1		
Native American									
	Success	0%	0%	0%	0%	0%	100%		
	Non-Success	0%	0%	0%	0%	0%	0%		
	Withdrawal	0%	0%	0%	0%	0%	0%		

	Total Percent	0%	0%	0%	0%	0%	100%
	Total Enrolled	0	0	0	0	0	1
Pacific Is	slander						
	Success	0%	0%	0%	0%	0%	0%
	Non-Success	0%	0%	100%	0%	0%	0%
	Withdrawal	0%	0%	0%	0%	0%	0%
	Total Percent	0%	0%	100%	0%	0%	0%
	Total Enrolled	0	0	2	0	0	0
White							
	Success	0%	0%	87%	82%	96%	87%
	Non-Success	0%	0%	13%	6%	4%	13%
	Withdrawal	0%	0%	0%	12%	0%	0%
	Total Percent	0%	0%	100%	100%	100%	100%
	Total Enrolled	0	0	15	17	23	23