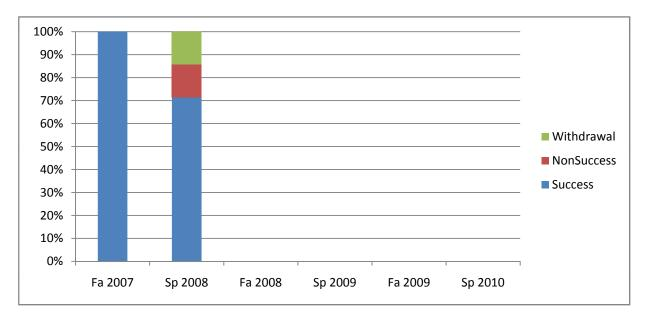
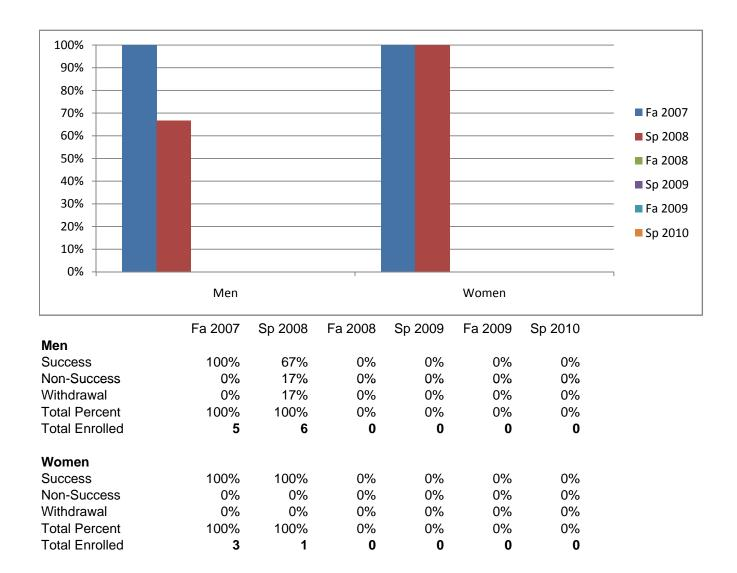
Chabot Success, Non-Success, and Withdrawal Rates By Semester Course: MUSP 4916

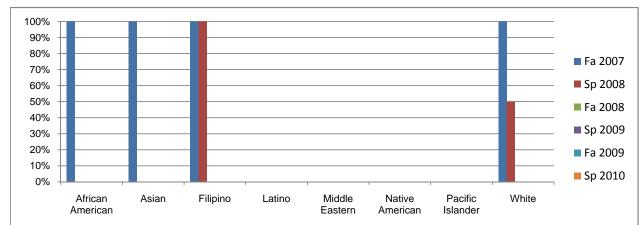


	Fa 2007	Sp 2008	Fa 2008	Sp 2009	Fa 2009	Sp 2010
Success	100%	71%	0%	0%	0%	0%
Non-Success	0%	14%	0%	0%	0%	0%
Withdrawal	0%	14%	0%	0%	0%	0%
Total Percent	100%	100%	0%	0%	0%	0%
Total Enrolled	8	7	0	0	0	0

Chabot Success Rates By Gender and Semester Course: MUSP 4916



Chabot Success Rates By Ethnicity and Semester Course: MUSP 4916



		Fa 2007	Sp 2008	Fa 2008	Sp 2009	Fa 2009	Sp 2010
African A							
	Success	100%	0%	0%	0%	0%	0%
	Non-Success	0%	0%	0%	0%	0%	0%
	Withdrawal	0%	0%	0%	0%	0%	0%
	Total Percent	100%	0%	0%	0%	0%	0%
	Total Enrolled	1	0	0	0	0	0
Asian							
	Success	100%	0%	0%	0%	0%	0%
	Non-Success	0%	0%	0%	0%	0%	0%
	Withdrawal	0%	0%	0%	0%	0%	0%
	Total Percent	100%	0%	0%	0%	0%	0%
	Total Enrolled	1	0	0	0	0	0
Filipino							
	Success	100%	100%	0%	0%	0%	0%
	Non-Success	0%	0%	0%	0%	0%	0%
	Withdrawal	0%	0%	0%	0%	0%	0%
	Total Percent	100%	100%	0%	0%	0%	0%
	Total Enrolled	2	1	0	0	0	0
atino						-	-
	Success	0%	0%	0%	0%	0%	0%
	Non-Success	0%	0%	0%	0%	0%	0%
	Withdrawal	0%	0%	0%	0%	0%	0%
	Total Percent	0%	0%	0%	0%	0%	0%
	Total Enrolled	0	0	0	0	0	0/0
/liddle Ea		U	Ū	Ū	Ū	Ū	Ű
	Success	0%	0%	0%	0%	0%	0%
	Non-Success	0%	0%	0%	0%	0%	0%
	Withdrawal	0%	0%	0%	0%	0%	0%
	Total Percent	0%	0%	0%	0%	0%	0%
	Total Enrolled	0 /8	0 %	0 %	0 %	0 %	0 %
lative An		U	U	U	U	U	U
alive All		0%	0%	0%	0%	0%	0%
	Success						
	Non-Success	0%	0%	0%	0%	0%	0%
	Withdrawal	0%	0%	0%	0%	0%	0%
	Total Percent	0%	0%	0%	0%	0%	0%
	Total Enrolled	0	0	0	0	0	0
Pacific Isl		2 2/		00/	00/	00/	
	Success	0%	0%	0%	0%	0%	0%
	Non-Success	0%	0%	0%	0%	0%	0%
	Withdrawal	0%	0%	0%	0%	0%	0%
	Total Percent	0%	0%	0%	0%	0%	0%
	Total Enrolled	0	0	0	0	0	0
Vhite							
	Success	100%	50%	0%	0%	0%	0%
	Non-Success	0%	25%	0%	0%	0%	0%
	Withdrawal	0%	25%	0%	0%	0%	0%
	Total Percent	100%	100%	0%	0%	0%	0%
	Total Enrolled	2	4	0	0	0	0