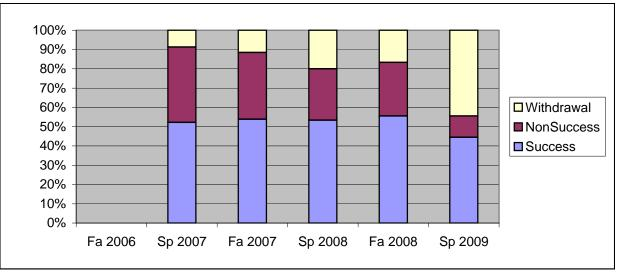
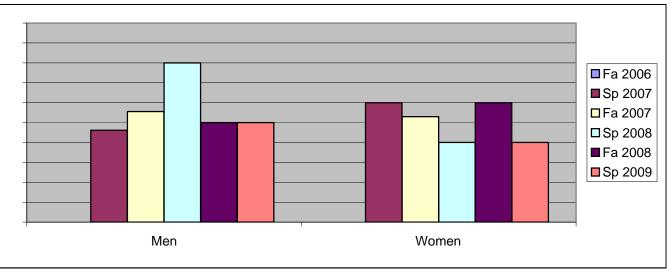
Chabot Success, Non-Success, and Withdrawal Rates By Semester Course: PHOT 51



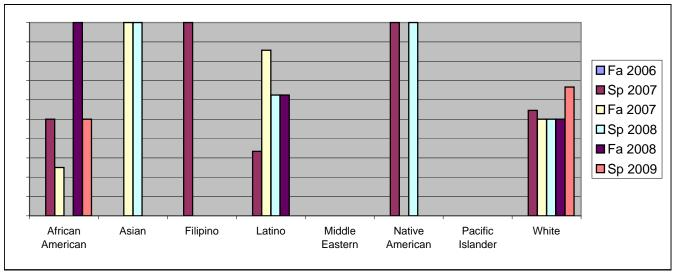
	Fa 2006	Sp 2007	Fa 2007	Sp 2008	Fa 2008	Sp 2009
Success	0%	52%	54%	53%	56%	44%
Non-Success	0%	39%	35%	27%	28%	11%
Withdrawal	0%	9%	12%	20%	17%	44%
Total Percent	0%	100%	100%	100%	100%	100%
Total Enrolled	0	23	26	15	18	9

Chabot Success Rates By Gender and Semester Course: PHOT 51



	Fa 2006	Sp 2007	Fa 2007	Sp 2008	Fa 2008	Sp 2009
Men						
Success	0%	46%	56%	80%	50%	50%
Non-Success	0%	54%	44%	20%	38%	0%
Withdrawal	0%	0%	0%	0%	13%	50%
Total Percent	0%	100%	100%	100%	100%	100%
Total Enrolled	0	13	9	5	8	4
Women						
Success	0%	60%	53%	40%	60%	40%
Non-Success	0%	20%	29%	30%	20%	20%
Withdrawal	0%	20%	18%	30%	20%	40%
Total Percent	0%	100%	100%	100%	100%	100%
Total Enrolled	0	10	17	10	10	5

Chabot Success Rates By Ethnicity and Semester Course: PHOT 51



		Fa 2006	Sp 2007	Fa 2007	Sp 2008	Fa 2008	Sp 2009	
African American								
	Success	0%	50%	25%				
	Non-Success	0%	0%	75%				
	Withdrawal	0%	50%	0%	0%	0%	50%	
	Total Percent	0%	100%	100%	100%			
	Total Enrolled	0	2	4	1	2	2	
Asian								
	Success	0%	0%	100%				
	Non-Success	0%	100%	0%	0%	0%	100%	
	Withdrawal	0%	0%	0%	0%	0%	0%	
	Total Percent	0%	100%	100%	100%	0%	100%	
	Total Enrolled	0	1	1	1	0	1	
Filipino								
	Success	0%	100%	0%	0%	0%	0%	
	Non-Success	0%	0%	0%	0%	0%	0%	
	Withdrawal	0%	0%	0%	0%	0%	100%	
	Total Percent	0%	100%	0%	0%	0%	100%	
	Total Enrolled	0	1	0	0	0	1	
Latino								
	Success	0%	33%	86%	63%	63%	0%	
	Non-Success	0%	67%	14%	13%	38%	0%	
	Withdrawal	0%	0%	0%	25%	0%	0%	
	Total Percent	0%	100%	100%	100%	100%	0%	
	Total Enrolled	0	3	7	8	8	0	
Middle Eastern								
	Success	0%	0%	0%	0%	0%	0%	
	Non-Success	0%	0%	0%	0%	0%	0%	
	Withdrawal	0%	0%	0%	0%	0%	0%	
	Total Percent	0%	0%	0%	0%	0%	0%	
	Total Enrolled	0	0	0	0	0	0	
Native American								
	Success	0%	100%	0%	100%	0%	0%	
	Non-Success	0%	0%	0%	0%	0%	0%	
	Withdrawal	0%	0%	0%	0%	0%	0%	

	Total Percent	0%	100%	0%	100%	0%	0%
	Total Enrolled	0	1	0	1	0	0
Pacific Is	slander						
	Success	0%	0%	0%	0%	0%	0%
	Non-Success	0%	0%	0%	0%	0%	0%
	Withdrawal	0%	0%	0%	0%	0%	0%
	Total Percent	0%	0%	0%	0%	0%	0%
	Total Enrolled	0	0	0	0	0	0
White							
	Success	0%	55%	50%	50%	50%	67%
	Non-Success	0%	36%	20%	50%	25%	0%
	Withdrawal	0%	9%	30%	0%	25%	33%
	Total Percent	0%	100%	100%	100%	100%	100%
	Total Enrolled	0	11	10	2	4	3