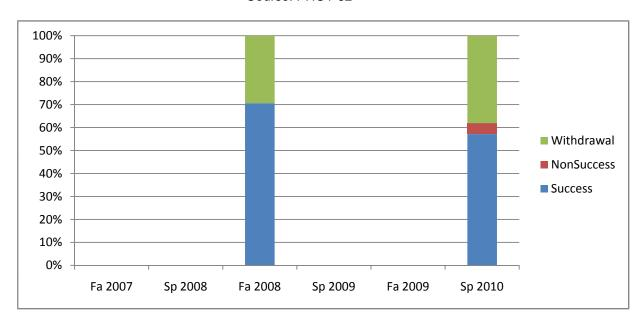
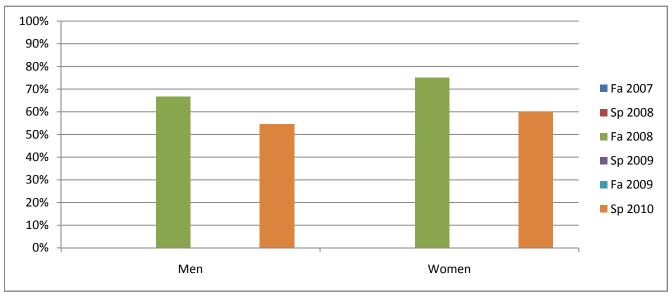
Chabot Success, Non-Success, and Withdrawal Rates By Semester Course: PHOT 62



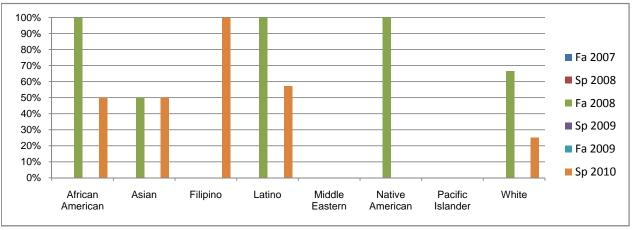
	Fa 2007	Sp 2008	Fa 2008	Sp 2009	Fa 2009	Sp 2010
Success	0%	0%	71%	0%	0%	57%
Non-Success	0%	0%	0%	0%	0%	5%
Withdrawal	0%	0%	29%	0%	0%	38%
Total Percent	0%	0%	100%	0%	0%	100%
Total Enrolled	0	0	17	0	0	21

Chabot Success Rates By Gender and Semester Course: PHOT 62



	Fa 2007	Sp 2008	Fa 2008	Sp 2009	Fa 2009	Sp 2010
Men						
Success	0%	0%	67%	0%	0%	55%
Non-Success	0%	0%	0%	0%	0%	9%
Withdrawal	0%	0%	33%	0%	0%	36%
Total Percent	0%	0%	100%	0%	0%	100%
Total Enrolled	0	0	9	0	0	11
Women						
Success	0%	0%	75%	0%	0%	60%
Non-Success	0%	0%	0%	0%	0%	0%
Withdrawal	0%	0%	25%	0%	0%	40%
Total Percent	0%	0%	100%	0%	0%	100%
Total Enrolled	0	0	8	0	0	10

Chabot Success Rates By Ethnicity and Semester Course: PHOT 62



		Fa 2007	Sp 2008	Fa 2008	Sp 2009	Fa 2009	Sp 2010
African Amer							
	Success	0%	0%	100%	0%	0%	50%
	Non-Success	0%	0%	0%	0%	0%	0%
	Withdrawal	0%	0%	0%	0%	0%	50%
	Total Percent	0%	0%	100%	0%	0%	100%
	Total Enrolled	0	0	1	0	0	2
Asian							
	Success	0%	0%	50%	0%	0%	50%
	Non-Success	0%	0%	0%	0%	0%	0%
	Withdrawal	0%	0%	50%	0%	0%	50%
	Total Percent	0%	0%	100%	0%	0%	100%
	Total Enrolled	0	0	2	0	0	2
Filipino							
	Success	0%	0%	0%	0%	0%	100%
	Non-Success	0%	0%	0%	0%	0%	0%
	Withdrawal	0%	0%	0%	0%	0%	0%
	Total Percent	0%	0%	0%	0%	0%	100%
	Total Enrolled	0	0	0	0	0	2
Latino							
	Success	0%	0%	100%	0%	0%	57%
	Non-Success	0%	0%	0%	0%	0%	0%
	Withdrawal	0%	0%	0%	0%	0%	43%
	Total Percent	0%	0%	100%	0%	0%	100%
	Total Enrolled	0	0	4	0	0	7
Middle Easte		· ·	•	•		•	•
	Success	0%	0%	0%	0%	0%	0%
	Non-Success	0%	0%	0%	0%	0%	0%
	Withdrawal	0%	0%	0%	0%	0%	0%
	Total Percent	0%	0%	0%	0%	0%	0%
	Total Enrolled	0	0	0	0	0	0
Native Ameri		ŭ	·	•	ŭ	•	· ·
Native Ameri	Success	0%	0%	100%	0%	0%	0%
	Non-Success	0%	0%	0%	0%	0%	0%
	Withdrawal	0%	0%	0%	0%	0%	0%
	Total Percent	0%	0%	100%	0%	0%	0%
	Total Enrolled	0	0	100%	0	0	0
Pacific Island		U	U	•	U	U	U
raciiic isiaiic	Success	0%	0%	0%	0%	0%	0%
	Non-Success	0%	0%	0%	0%	0%	0%
	Withdrawal	0%	0%	0%	0%	0%	0%
	Total Percent	0%	0%	0%	0%	0%	0%
\A/I- ! 4 -	Total Enrolled	0	0	0	0	0	0
White	0	00/	001	0701	001	001	050/
	Success	0%	0%	67%	0%	0%	25%
	Non-Success	0%	0%	0%	0%	0%	0%
	Withdrawal	0%	0%	33%	0%	0%	75%
	Total Percent	0%	0%	100%	0%	0%	100%
	Total Enrolled	0	0	6	0	0	4