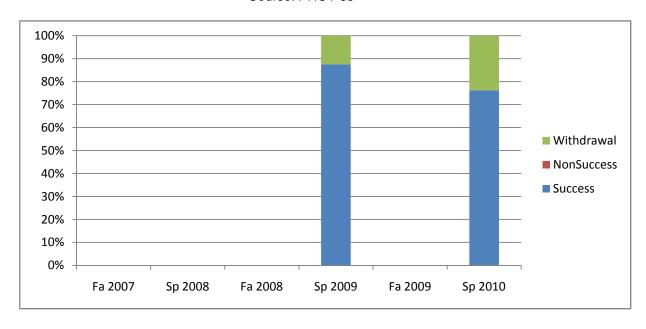
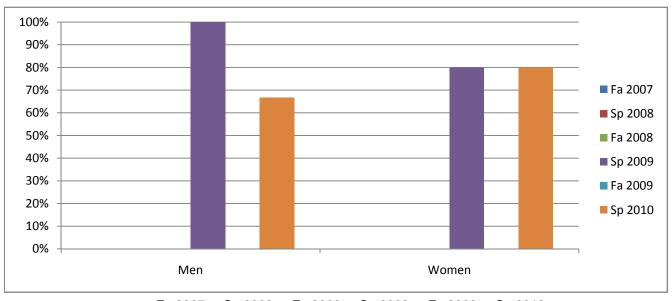
Chabot Success, Non-Success, and Withdrawal Rates By Semester Course: PHOT 65



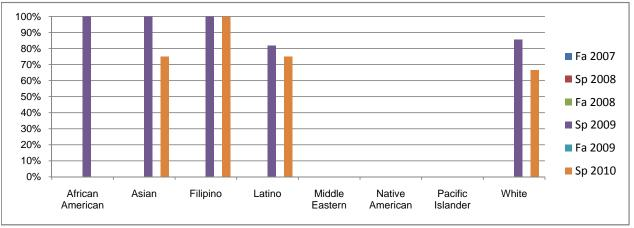
	Fa 2007	Sp 2008	Fa 2008	Sp 2009	Fa 2009	Sp 2010
Success	0%	0%	0%	88%	0%	76%
Non-Success	0%	0%	0%	0%	0%	0%
Withdrawal	0%	0%	0%	13%	0%	24%
Total Percent	0%	0%	0%	100%	0%	100%
Total Enrolled	0	0	0	24	0	21

Chabot Success Rates By Gender and Semester Course: PHOT 65



	Fa 2007	Sp 2008	Fa 2008	Sp 2009	Fa 2009	Sp 2010
Men						
Success	0%	0%	0%	100%	0%	67%
Non-Success	0%	0%	0%	0%	0%	0%
Withdrawal	0%	0%	0%	0%	0%	33%
Total Percent	0%	0%	0%	100%	0%	100%
Total Enrolled	0	0	0	9	0	6
Women						
Success	0%	0%	0%	80%	0%	80%
Non-Success	0%	0%	0%	0%	0%	0%
Withdrawal	0%	0%	0%	20%	0%	20%
Total Percent	0%	0%	0%	100%	0%	100%
Total Enrolled	0	0	0	15	0	15

Chabot Success Rates By Ethnicity and Semester Course: PHOT 65



		Fa 2007	Sp 2008	Fa 2008	Sp 2009	Fa 2009	Sp 2010
African Ameri							
	Success	0%	0%	0%	100%	0%	0%
	Non-Success	0%	0%	0%	0%	0%	0%
	Withdrawal	0%	0%	0%	0%	0%	0%
	Total Percent	0%	0%	0%	100%	0%	0%
•	Total Enrolled	0	0	0	2	0	0
Asian							
	Success	0%	0%	0%	100%	0%	75%
	Non-Success	0%	0%	0%	0%	0%	0%
,	Withdrawal	0%	0%	0%	0%	0%	25%
•	Total Percent	0%	0%	0%	100%	0%	100%
	Total Enrolled	0	0	0	2	0	4
Filipino							
-	Success	0%	0%	0%	100%	0%	100%
	Non-Success	0%	0%	0%	0%	0%	0%
,	Withdrawal	0%	0%	0%	0%	0%	0%
	Total Percent	0%	0%	0%	100%	0%	100%
	Total Enrolled	0	0	0	1	0	1
Latino							
	Success	0%	0%	0%	82%	0%	75%
	Non-Success	0%	0%	0%	0%	0%	0%
	Withdrawal	0%	0%	0%	18%	0%	25%
	Total Percent	0%	0%	0%	100%	0%	100%
	Total Enrolled	0	0	0	11	0	4
Middle Easter		·	•	•		•	•
	Success	0%	0%	0%	0%	0%	0%
	Non-Success	0%	0%	0%	0%	0%	0%
	Withdrawal	0%	0%	0%	0%	0%	0%
	Total Percent	0%	0%	0%	0%	0%	0%
	Total Forolled	0	0	0	0	0	0
Native Americ		ŭ	·	ŭ	ŭ	ŭ	ŭ
	Success	0%	0%	0%	0%	0%	0%
	Non-Success	0%	0%	0%	0%	0%	0%
	Withdrawal	0%	0%	0%	0%	0%	0%
	Total Percent	0%	0%	0%	0%	0%	0%
	Total Fercent Total Enrolled	0	0	0 %	0	0	0
Pacific Island		U	U	U	U	U	U
	Success	0%	0%	0%	0%	0%	0%
	Non-Success	0%	0%	0%	0%	0%	0%
	Withdrawal	0%	0%	0%	0%	0%	0% 0%
	Total Percent	0%	0%	0%	0%	0%	0%
	Total Enrolled	0	0	0	0	0	0
White	0	00/	001	001	0001	001	0701
	Success	0%	0%	0%	86%	0%	67%
	Non-Success	0%	0%	0%	0%	0%	0%
	Withdrawal	0%	0%	0%	14%	0%	33%
	Total Percent	0%	0%	0%	100%	0%	100%
•	Total Enrolled	0	0	0	7	0	9