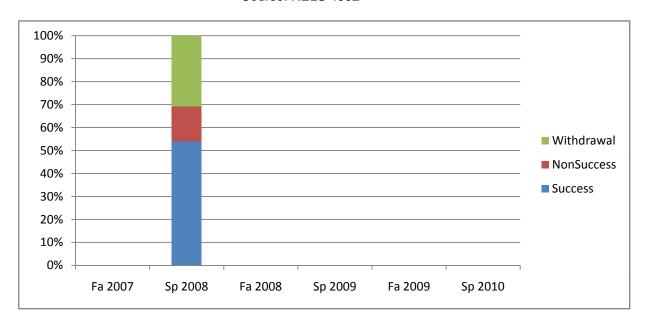
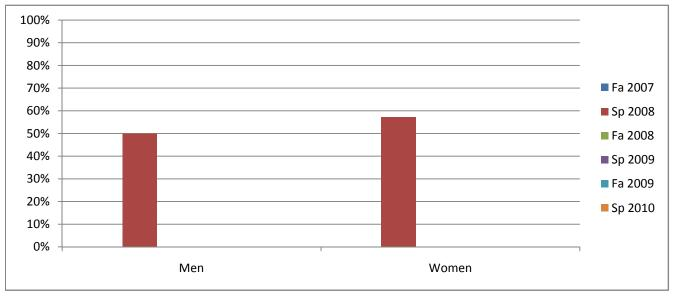
Chabot Success, Non-Success, and Withdrawal Rates By Semester Course: RELS 4902



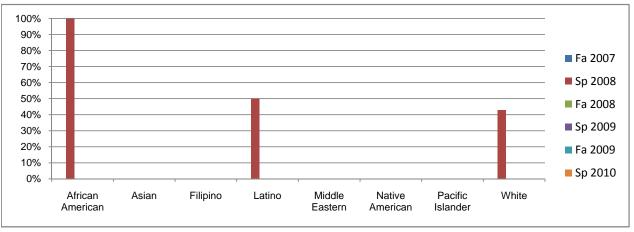
	Fa 2007	Sp 2008	Fa 2008	Sp 2009	Fa 2009	Sp 2010
Success	0%	54%	0%	0%	0%	0%
Non-Success	0%	15%	0%	0%	0%	0%
Withdrawal	0%	31%	0%	0%	0%	0%
Total Percent	0%	100%	0%	0%	0%	0%
Total Enrolled	0	13	0	0	0	0

Chabot Success Rates By Gender and Semester Course: RELS 4902



	Fa 2007	Sp 2008	Fa 2008	Sp 2009	Fa 2009	Sp 2010
Men						
Success	0%	50%	0%	0%	0%	0%
Non-Success	0%	33%	0%	0%	0%	0%
Withdrawal	0%	17%	0%	0%	0%	0%
Total Percent	0%	100%	0%	0%	0%	0%
Total Enrolled	0	6	0	0	0	0
Women						
Success	0%	57%	0%	0%	0%	0%
Non-Success	0%	0%	0%	0%	0%	0%
Withdrawal	0%	43%	0%	0%	0%	0%
Total Percent	0%	100%	0%	0%	0%	0%
Total Enrolled	0	7	0	0	0	0

Chabot Success Rates By Ethnicity and Semester Course: RELS 4902



African A	morican	Fa 2007	Sp 2008	Fa 2008	Sp 2009	Fa 2009	Sp 2010
Allicali Al	Success	0%	100%	0%	0%	0%	0%
	Non-Success	0%	0%	0%	0%	0%	0%
	Withdrawal	0%	0%	0%	0%	0%	0%
	Total Percent	0%	100%	0%	0%	0%	0%
	Total Enrolled	0	100%	0	0	0	0
Asian	Total Effolied	U	•	U	U	U	U
ASIAII	Success	0%	0%	0%	0%	0%	0%
	Non-Success	0%	0%	0%	0%	0%	0%
	Withdrawal	0%	0%	0%	0%	0%	0%
	Total Percent	0%	0%	0%	0%	0%	0%
	Total Fercent Total Enrolled	0% 0	0%	0% 0	0% 0	0%	0%
Filinina	i otai Enrolled	U	U	U	U	U	U
Filipino	Cuesasa	00/	00/	0%	00/	0%	0%
	Success	0%	0%		0%		
	Non-Success	0%	0%	0%	0%	0%	0%
	Withdrawal	0%	0%	0%	0%	0%	0%
	Total Percent	0%	0%	0%	0%	0%	0%
	Total Enrolled	0	0	0	0	0	0
Latino		00/	=00/	00/	00/	00/	201
	Success	0%	50%	0%	0%	0%	0%
	Non-Success	0%	25%	0%	0%	0%	0%
	Withdrawal	0%	25%	0%	0%	0%	0%
	Total Percent	0%	100%	0%	0%	0%	0%
	Total Enrolled	0	4	0	0	0	0
Middle Ea							
	Success	0%	0%	0%	0%	0%	0%
	Non-Success	0%	0%	0%	0%	0%	0%
	Withdrawal	0%	0%	0%	0%	0%	0%
	Total Percent	0%	0%	0%	0%	0%	0%
	Total Enrolled	0	0	0	0	0	0
Native Am	nerican						
	Success	0%	0%	0%	0%	0%	0%
	Non-Success	0%	0%	0%	0%	0%	0%
	Withdrawal	0%	0%	0%	0%	0%	0%
	Total Percent	0%	0%	0%	0%	0%	0%
	Total Enrolled	0	0	0	0	0	0
Pacific Isl	ander						
	Success	0%	0%	0%	0%	0%	0%
	Non-Success	0%	0%	0%	0%	0%	0%
	Withdrawal	0%	0%	0%	0%	0%	0%
	Total Percent	0%	0%	0%	0%	0%	0%
	Total Enrolled	0	0	0	0	0	0
White							
	Success	0%	43%	0%	0%	0%	0%
	Non-Success	0%	14%	0%	0%	0%	0%
	Withdrawal	0%	43%	0%	0%	0%	0%
	Total Percent	0%	100%	0%	0%	0%	0%
	Total Enrolled	0	7	0	0	0	0