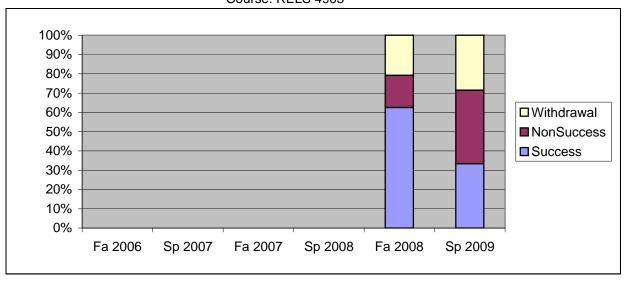
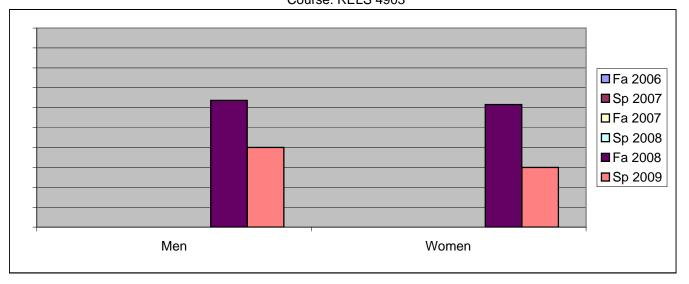
Chabot Success, Non-Success, and Withdrawal Rates By Semester Course: RELS 4903



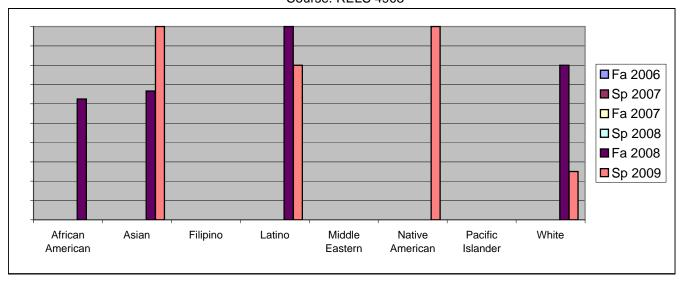
	Fa 2006	Sp 2007	Fa 2007	Sp 2008	Fa 2008	Sp 2009
Success	0%	0%	0%	0%	63%	33%
Non-Success	0%	0%	0%	0%	17%	38%
Withdrawal	0%	0%	0%	0%	21%	29%
Total Percent	0%	0%	0%	0%	100%	100%
Total Enrolled	0	0	0	0	24	21

Chabot Success Rates By Gender and Semester Course: RELS 4903



	Fa 2006	Sp 2007	Fa 2007	Sp 2008	Fa 2008	Sp 2009
Men		•		·		
Success	0%	0%	0%	0%	64%	40%
Non-Success	0%	0%	0%	0%	18%	40%
Withdrawal	0%	0%	0%	0%	18%	20%
Total Percent	0%	0%	0%	0%	100%	100%
Total Enrolled	0	0	0	0	11	10
Women						
Success	0%	0%	0%	0%	62%	30%
Non-Success	0%	0%	0%	0%	15%	30%
Withdrawal	0%	0%	0%	0%	23%	40%
Total Percent	0%	0%	0%	0%	100%	100%
Total Enrolled	0	0	0	0	13	10

Chabot Success Rates By Ethnicity and Semester Course: RELS 4903



		Fa 2006	Sp 2007	Fa 2007	Sp 2008	Fa 2008	Sp 2009
African A	merican						
	Success	0%	0%	0%	0%	63%	0%
	Non-Success	0%	0%	0%	0%	13%	40%
	Withdrawal	0%	0%	0%	0%	25%	60%
	Total Percent	0%	0%	0%	0%	100%	100%
	Total Enrolled	0	0	0	0	8	5
Asian							
	Success	0%	0%	0%	0%	67%	100%
	Non-Success	0%	0%	0%	0%	33%	0%
	Withdrawal	0%	0%	0%	0%	0%	0%
	Total Percent	0%	0%	0%	0%	100%	100%
	Total Enrolled	0	0	0	0	3	1
Filipino							
	Success	0%	0%	0%	0%	0%	0%
	Non-Success	0%	0%	0%	0%	100%	0%
	Withdrawal	0%	0%	0%	0%	0%	100%
	Total Percent	0%	0%	0%	0%	100%	100%
	Total Enrolled	0	0	0	0	2	1
Latino							
	Success	0%	0%	0%	0%	100%	80%
	Non-Success	0%	0%	0%	0%	0%	0%
	Withdrawal	0%	0%	0%	0%	0%	20%
	Total Percent	0%	0%	0%	0%	100%	100%
	Total Enrolled	0	0	0	0	2	5
Middle Ea	astern						
	Success	0%	0%	0%	0%	0%	0%
	Non-Success	0%	0%	0%	0%	0%	0%
	Withdrawal	0%	0%	0%	0%	0%	0%

	Total Percent	0%	0%	0%	0%	0%	0%
	Total Enrolled	0	0	0	0	0	0
Native A	merican						
	Success	0%	0%	0%	0%	0%	100%
	Non-Success	0%	0%	0%	0%	0%	0%
	Withdrawal	0%	0%	0%	0%	0%	0%
	Total Percent	0%	0%	0%	0%	0%	100%
	Total Enrolled	0	0	0	0	0	1
Pacific Is	slander						
	Success	0%	0%	0%	0%	0%	0%
	Non-Success	0%	0%	0%	0%	0%	100%
	Withdrawal	0%	0%	0%	0%	0%	0%
	Total Percent	0%	0%	0%	0%	0%	100%
	Total Enrolled	0	0	0	0	0	1
White							
	Success	0%	0%	0%	0%	80%	25%
	Non-Success	0%	0%	0%	0%	0%	50%
	Withdrawal	0%	0%	0%	0%	20%	25%
	Total Percent	0%	0%	0%	0%	100%	100%
	Total Enrolled	0	0	0	0	5	4