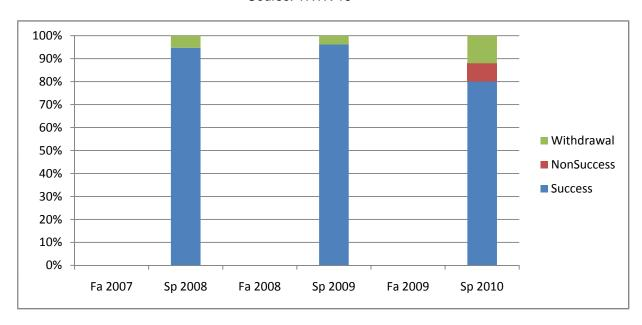
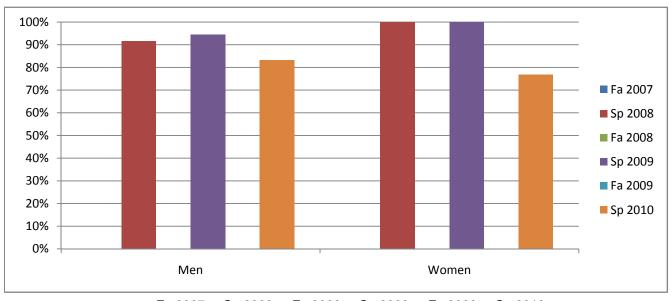
Chabot Success, Non-Success, and Withdrawal Rates By Semester Course: THTR 16



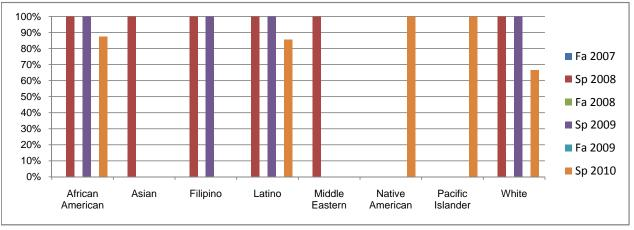
	Fa 2007	Sp 2008	Fa 2008	Sp 2009	Fa 2009	Sp 2010
Success	0%	95%	0%	96%	0%	80%
Non-Success	0%	0%	0%	0%	0%	8%
Withdrawal	0%	5%	0%	4%	0%	12%
Total Percent	0%	100%	0%	100%	0%	100%
Total Enrolled	0	19	0	26	0	25

Chabot Success Rates By Gender and Semester Course: THTR 16



	Fa 2007	Sp 2008	Fa 2008	Sp 2009	Fa 2009	Sp 2010
Men						
Success	0%	92%	0%	94%	0%	83%
Non-Success	0%	0%	0%	0%	0%	8%
Withdrawal	0%	8%	0%	6%	0%	8%
Total Percent	0%	100%	0%	100%	0%	100%
Total Enrolled	0	12	0	18	0	12
Women						
Success	0%	100%	0%	100%	0%	77%
Non-Success	0%	0%	0%	0%	0%	8%
Withdrawal	0%	0%	0%	0%	0%	15%
Total Percent	0%	100%	0%	100%	0%	100%
Total Enrolled	0	7	0	8	0	13

Chabot Success Rates By Ethnicity and Semester Course: THTR 16



		Fa 2007	Sp 2008	Fa 2008	Sp 2009	Fa 2009	Sp 2010
African Ai							
	Success	0%	100%	0%	100%	0%	88%
	Non-Success	0%	0%	0%	0%	0%	13%
	Withdrawal	0%	0%	0%	0%	0%	0%
	Total Percent	0%	100%	0%	100%	0%	100%
	Total Enrolled	0	3	0	1	0	8
Asian							
	Success	0%	100%	0%	0%	0%	0%
	Non-Success	0%	0%	0%	0%	0%	0%
	Withdrawal	0%	0%	0%	100%	0%	100%
	Total Percent	0%	100%	0%	100%	0%	100%
	Total Enrolled	0	1	0	1	0	1
ilipino							
-	Success	0%	100%	0%	100%	0%	0%
	Non-Success	0%	0%	0%	0%	0%	0%
	Withdrawal	0%	0%	0%	0%	0%	0%
	Total Percent	0%	100%	0%	100%	0%	0%
	Total Enrolled	0	1	0	2	0	0
atino		•	•	•	_	•	•
	Success	0%	100%	0%	100%	0%	86%
	Non-Success	0%	0%	0%	0%	0%	14%
	Withdrawal	0%	0%	0%	0%	0%	0%
	Total Percent	0%	100%	0%	100%	0%	100%
	Total Enrolled	0/8	4	0	9	0 78	7
liddle Ea		U	4	U	9	U	1
illuule La	Success	0%	100%	0%	0%	0%	0%
	Non-Success	0%	0%	0%	0%	0%	0%
	Withdrawal	0%	0%	0%	0%	0%	0%
	Total Percent	0%	100%	0%	0%	0%	0%
	Total Enrolled	0	2	0	0	0	0
lative Am							
	Success	0%	0%	0%	0%	0%	100%
	Non-Success	0%	0%	0%	0%	0%	0%
	Withdrawal	0%	0%	0%	0%	0%	0%
	Total Percent	0%	0%	0%	0%	0%	100%
	Total Enrolled	0	0	0	0	0	1
acific Isl							
	Success	0%	0%	0%	0%	0%	100%
	Non-Success	0%	0%	0%	0%	0%	0%
	Withdrawal	0%	100%	0%	0%	0%	0%
	Total Percent	0%	100%	0%	0%	0%	100%
	Total Enrolled	0	1	0	0	0	1
Vhite							
	Success	0%	100%	0%	100%	0%	67%
	Non-Success	0%	0%	0%	0%	0%	0%
	Withdrawal	0%	0%	0%	0%	0%	33%
	Total Percent	0%	100%	0%	100%	0%	100%
		3,0	. 00,0	0,0	. 00,0	0,0	.00,0