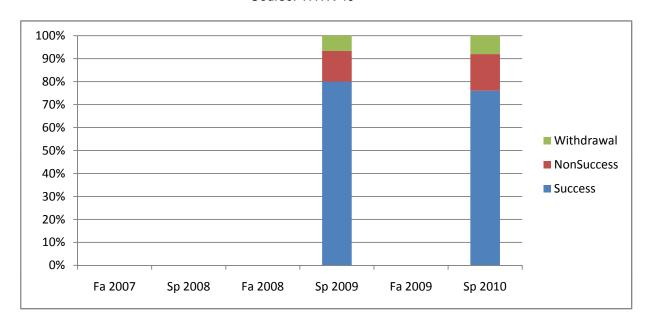
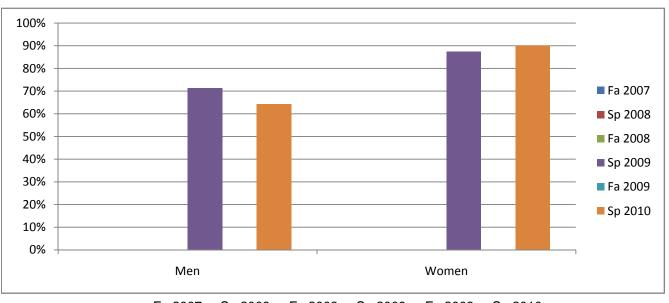
Chabot Success, Non-Success, and Withdrawal Rates By Semester Course: THTR 40



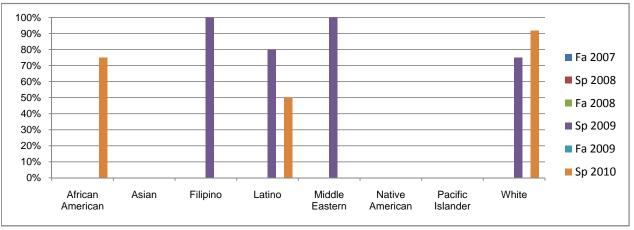
	Fa 2007	Sp 2008	Fa 2008	Sp 2009	Fa 2009	Sp 2010
Success	0%	0%	0%	80%	0%	76%
Non-Success	0%	0%	0%	13%	0%	16%
Withdrawal	0%	0%	0%	7%	0%	8%
Total Percent	0%	0%	0%	100%	0%	100%
Total Enrolled	0	0	0	15	0	25

## Chabot Success Rates By Gender and Semester Course: THTR 40



	Fa 2007	Sp 2008	Fa 2008	Sp 2009	Fa 2009	Sp 2010
Men						
Success	0%	0%	0%	71%	0%	64%
Non-Success	0%	0%	0%	29%	0%	29%
Withdrawal	0%	0%	0%	0%	0%	7%
Total Percent	0%	0%	0%	100%	0%	100%
Total Enrolled	0	0	0	7	0	14
Women						
Success	0%	0%	0%	88%	0%	90%
Non-Success	0%	0%	0%	0%	0%	0%
Withdrawal	0%	0%	0%	13%	0%	10%
Total Percent	0%	0%	0%	100%	0%	100%
Total Enrolled	0	0	0	8	0	10

## Chabot Success Rates By Ethnicity and Semester Course: THTR 40



		Fa 2007	Sp 2008	Fa 2008	Sp 2009	Fa 2009	Sp 2010
African Ar	merican						
	Success	0%	0%	0%	0%	0%	75%
	Non-Success	0%	0%	0%	0%	0%	25%
	Withdrawal	0%	0%	0%	0%	0%	0%
	Total Percent	0%	0%	0%	0%	0%	100%
	Total Enrolled	0	0	0	0	0	4
Asian							
	Success	0%	0%	0%	0%	0%	0%
	Non-Success	0%	0%	0%	0%	0%	0%
	Withdrawal	0%	0%	0%	0%	0%	0%
	Total Percent	0%	0%	0%	0%	0%	0%
	Total Enrolled	0	0	0	0	0	0
Filipino	rotal Emolica	· ·	ŭ	Ū	ŭ	ŭ	ŭ
	Success	0%	0%	0%	100%	0%	0%
	Non-Success	0%	0%	0%	0%	0%	0%
	Withdrawal	0%	0%	0%	0%	0%	0%
	Total Percent	0%	0%	0%	100%	0%	0%
	Total Enrolled	0	0	0	1	0	0
Latino	Total Emolica	·	•	Ū	•	v	Ū
	Success	0%	0%	0%	80%	0%	50%
	Non-Success	0%	0%	0%	0%	0%	17%
	Withdrawal	0%	0%	0%	20%	0%	33%
	Total Percent	0%	0%	0%	100%	0%	100%
	Total Enrolled	0 % <b>0</b>	0 %	0 % <b>0</b>	5	0 %	6
Middle Ea		U	U	U	5	U	0
viiuule Ea	Success	0%	0%	0%	100%	0%	0%
	Non-Success	0%	0%	0%	0%	0%	0%
	Withdrawal	0%	0%	0%	0%	0%	0%
	Total Percent	0%	0%	0%	100%	0%	0%
	Total Enrolled	0	0	0	1	0	0
Native Am							
	Success	0%	0%	0%	0%	0%	0%
	Non-Success	0%	0%	0%	0%	0%	0%
	Withdrawal	0%	0%	0%	0%	0%	0%
	Total Percent	0%	0%	0%	0%	0%	0%
	Total Enrolled	0	0	0	0	0	0
Pacific Isla							
	Success	0%	0%	0%	0%	0%	0%
	Non-Success	0%	0%	0%	0%	0%	0%
	Withdrawal	0%	0%	0%	0%	0%	0%
	Total Percent	0%	0%	0%	0%	0%	0%
	Total Enrolled	0	0	0	0	0	0
White							
	Success	0%	0%	0%	75%	0%	92%
	Non-Success	0%	0%	0%	25%	0%	8%
	Withdrawal	0%	0%	0%	0%	0%	0%
	Total Percent	0%	0%	0%	100%	0%	100%