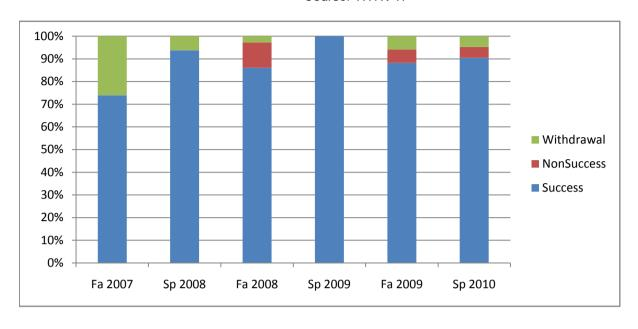
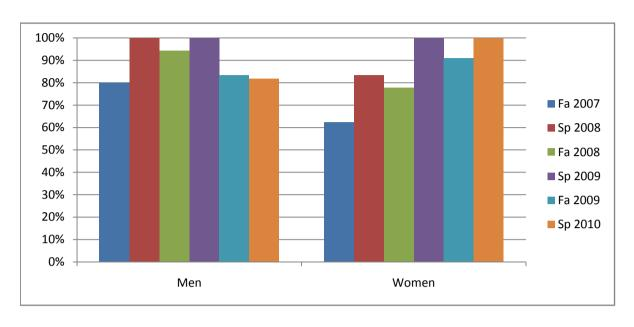
Chabot Success, Non-Success, and Withdrawal Rates By Semester Course: THTR 47



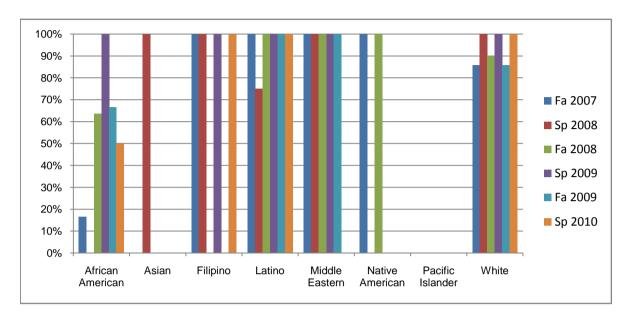
	Fa 2007	Sp 2008	Fa 2008	Sp 2009	Fa 2009	Sp 2010
Success	74%	94%	86%	100%	88%	90%
Non-Success	0%	0%	11%	0%	6%	5%
Withdrawal	26%	6%	3%	0%	6%	5%
Total Percent	100%	100%	100%	100%	100%	100%
Total Enrolled	23	16	36	25	17	21

Chabot Success Rates By Gender and Semester Course: THTR 47



	Fa 2007	Sp 2008	Fa 2008	Sp 2009	Fa 2009	Sp 2010
Men		•		·		
Success	80%	100%	94%	100%	83%	82%
Non-Success	0%	0%	6%	0%	0%	9%
Withdrawal	20%	0%	0%	0%	17%	9%
Total Percent	100%	100%	100%	100%	100%	100%
Total Enrolled	15	10	18	14	6	11
Women						
Success	63%	83%	78%	100%	91%	100%
Non-Success	0%	0%	17%	0%	9%	0%
Withdrawal	38%	17%	6%	0%	0%	0%
Total Percent	100%	100%	100%	100%	100%	100%
Total Enrolled	8	6	18	9	11	9

Chabot Success Rates By Ethnicity and Semester Course: THTR 47



		Fa 2007	Sp 2008	Fa 2008	Sp 2009	Fa 2009	Sp 2010
African A	merican						
	Success	17%	0%	64%	100%	67%	50%
	Non-Success	0%	0%	36%	0%	33%	50%
	Withdrawal	83%	0%	0%	0%	0%	0%
	Total Percent	100%	0%	100%	100%	100%	100%
	Total Enrolled	6	0	11	4	3	2
Asian							
	Success	0%	100%	0%	0%	0%	0%
	Non-Success	0%	0%	0%	0%	0%	0%
	Withdrawal	0%	0%	0%	0%	0%	0%
	Total Percent	0%	100%	0%	0%	0%	0%
	Total Enrolled	0	1	0	0	0	0
Filipino							
	Success	100%	100%	0%	100%	0%	100%
	Non-Success	0%	0%	0%	0%	0%	0%
	Withdrawal	0%	0%	0%	0%	0%	0%
	Total Percent	100%	100%	0%	100%	0%	100%
	Total Enrolled	1	1	0	6	0	1
Latino							
	Success	100%	75%		100%	100%	100%
	Non-Success	0%	0%	0%	0%	0%	0%
	Withdrawal	0%	25%	0%	0%	0%	0%
	Total Percent	100%	100%	100%	100%	100%	100%
	Total Enrolled	5	4	11	1	3	8
Middle Ea	stern						
	Success	100%	100%	100%	100%	100%	0%
	Non-Success	0%	0%			0%	0%
	Withdrawal	0%	0%	0%	0%	0%	0%

	Total Percent	100%	100%	100%	100%	100%	0%
	Total Enrolled	1	1	1	1	1	0
Native Ar	nerican						
	Success	100%	0%	100%	0%	0%	0%
	Non-Success	0%	0%	0%	0%	0%	0%
	Withdrawal	0%	0%	0%	0%	0%	0%
	Total Percent	100%	0%	100%	0%	0%	0%
	Total Enrolled	1	0	1	0	0	0
Pacific Isl	ander						
	Success	0%	0%	0%	0%	0%	0%
	Non-Success	0%	0%	0%	0%	0%	0%
	Withdrawal	0%	0%	0%	0%	0%	0%
	Total Percent	0%	0%	0%	0%	0%	0%
	Total Enrolled	0	0	0	0	0	0
White							
	Success	86%	100%	90%	100%	86%	100%
	Non-Success	0%	0%	0%	0%	0%	0%
	Withdrawal	14%	0%	10%	0%	14%	0%
	Total Percent	100%	100%	100%	100%	100%	100%
	Total Enrolled	7	9	10	8	7	6