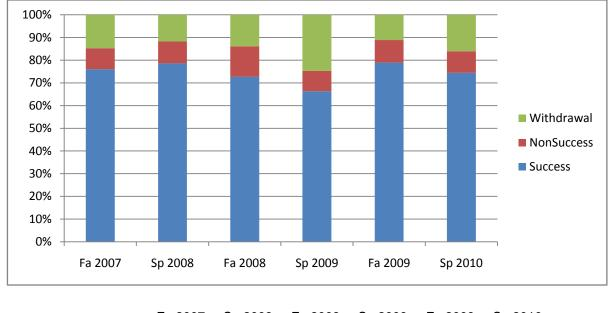
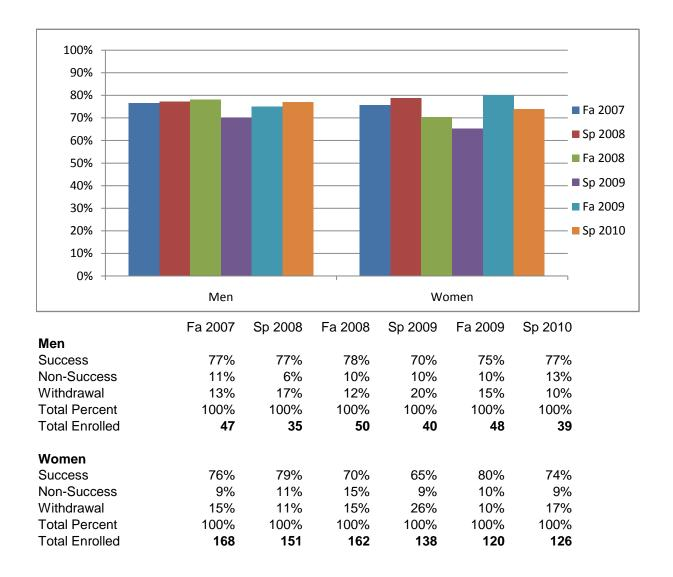
Chabot Success, Non-Success, and Withdrawal Rates By Semester Discipline: ANAT

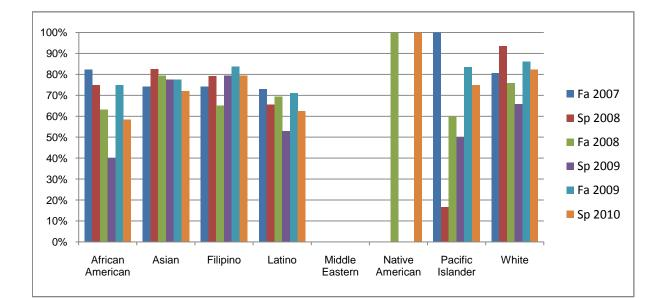


	Fa 2007	Sp 2008	Fa 2008	Sp 2009	Fa 2009	Sp 2010
Success	76%	79%	73%	66%	79%	74%
Non-Success	9%	10%	13%	9%	10%	10%
Withdrawal	15%	12%	14%	25%	11%	16%
Total Percent	100%	100%	100%	100%	100%	100%
Total Enrolled	217	187	216	178	171	168

## Chabot Success Rates By Gender and Semester Discipline: ANAT



## Ethnicity\_Totals\_Discipline



Chabot Success Rates By Ethnicity and Semester Discipline: ANAT

		Fa 2007	Sp 2008	Fa 2008	Sp 2009	Fa 2009	Sp 2010
African A	American						
	Success	82%	75%	63%	40%	75%	58%
	Non-Success	6%	19%	26%	10%	17%	8%
	Withdrawal	12%	6%	11%	50%	8%	33%
	Total Percent	100%	100%	100%	100%	100%	100%
	Total Enrolled	17	16	19	10	12	12
Asian							
	Success	74%	83%	79%	78%	78%	72%
	Non-Success	14%	13%	14%	5%	10%	6%
	Withdrawal	12%	5%	7%	18%	13%	22%
	Total Percent	100%	100%	100%	100%	100%	100%
	Total Enrolled	58	40	58	40	40	32
Filipino							
	Success	74%	79%	65%	79%	84%	79%
	Non-Success	12%	2%	19%	5%	5%	15%
	Withdrawal	14%	19%	16%	15%	11%	5%
	Total Percent	100%	100%	100%	100%	100%	100%
	Total Enrolled	58	43	43	39	37	39
Latino							
	Success	73%	66%	69%	53%	71%	63%
	Non-Success	8%	9%	8%	11%	13%	6%
	Withdrawal	19%	25%	22%	36%	16%	31%
	Total Percent	100%	100%	100%	100%	100%	100%
	Total Enrolled	26	32	36	36	31	32
Middle E	astern						
	Success	0%	0%	0%	0%	0%	0%
	Non-Success	0%	0%	0%	0%	0%	0%
	Withdrawal	0%	0%	0%	0%	0%	0%

	Total Percent	0%	0%	0%	0%	0%	0%
	Total Enrolled	0	0	0	0	0	0
Native A	merican						
	Success	0%	0%	100%	0%	0%	100%
	Non-Success	0%	0%	0%	0%	0%	0%
	Withdrawal	0%	0%	0%	0%	0%	0%
	Total Percent	0%	0%	100%	0%	0%	100%
	Total Enrolled	0	0	3	0	0	1
Pacific Is	lander						
	Success	100%	17%	60%	50%	83%	75%
	Non-Success	0%	83%	40%	25%	0%	25%
	Withdrawal	0%	0%	0%	25%	17%	0%
	Total Percent	100%	100%	100%	100%	100%	100%
	Total Enrolled	4	6	5	4	6	4
White							
	Success	81%	94%	76%	66%	86%	82%
	Non-Success	3%	0%	3%	11%	7%	12%
	Withdrawal	16%	6%	21%	24%	7%	6%
	Total Percent	100%	100%	100%	100%	100%	100%
	Total Enrolled	31	31	33	38	29	34