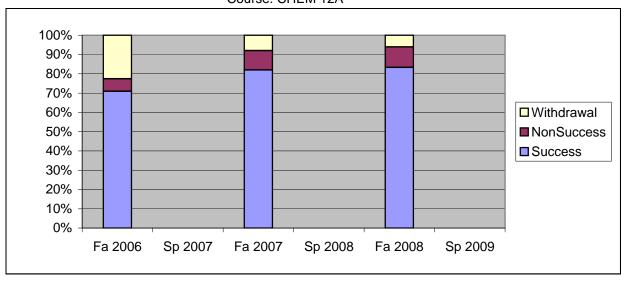
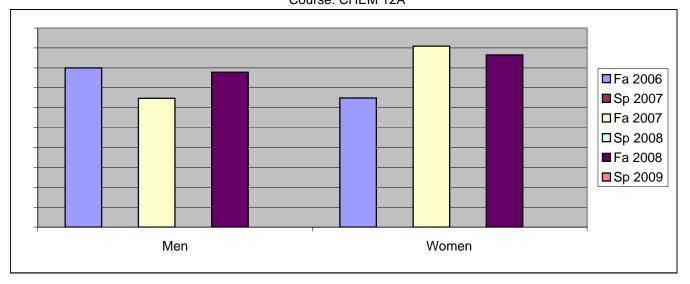
Chabot Success, Non-Success, and Withdrawal Rates By Semester Course: CHEM 12A



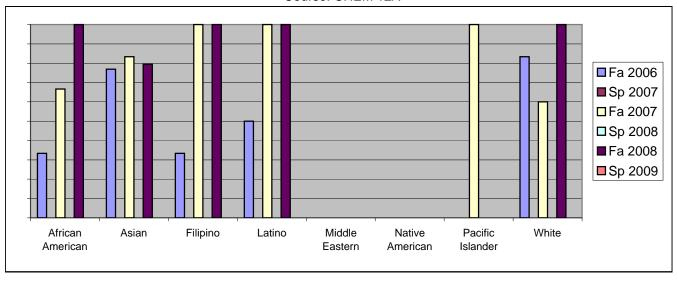
	Fa 2006	Sp 2007	Fa 2007	Sp 2008	Fa 2008	Sp 2009
Success	71%	0%	82%	0%	83%	0%
Non-Success	6%	0%	10%	0%	11%	0%
Withdrawal	23%	0%	8%	0%	6%	0%
Total Percent	100%	0%	100%	0%	100%	0%
Total Enrolled	62	0	50	0	66	0

Chabot Success Rates By Gender and Semester Course: CHEM 12A



	Fa 2006	Sp 2007	Fa 2007	Sp 2008	Fa 2008	Sp 2009
Men		-		-		-
Success	80%	0%	65%	0%	78%	0%
Non-Success	4%	0%	18%	0%	11%	0%
Withdrawal	16%	0%	18%	0%	11%	0%
Total Percent	100%	0%	100%	0%	100%	0%
Total Enrolled	25	0	17	0	27	0
Women						
Success	65%	0%	91%	0%	86%	0%
Non-Success	8%	0%	6%	0%	11%	0%
Withdrawal	27%	0%	3%	0%	3%	0%
Total Percent	100%	0%	100%	0%	100%	0%
Total Enrolled	37	0	33	0	37	0

Chabot Success Rates By Ethnicity and Semester Course: CHEM 12A



		Fa 2006	Sp 2007	Fa 2007	Sp 2008	Fa 2008	Sp 2009
African American							
	Success	33%	0%	67%	0%	100%	0%
	Non-Success	0%	0%	33%	0%	0%	0%
	Withdrawal	67%	0%	0%	0%	0%	0%
	Total Percent	100%	0%	100%	0%	100%	0%
	Total Enrolled	3	0	3	0	5	0
Asian							
	Success	77%	0%	83%	0%	79%	0%
	Non-Success	5%	0%	10%	0%	18%	0%
	Withdrawal	18%	0%	7%	0%	3%	0%
	Total Percent	100%	0%	100%	0%	100%	0%
	Total Enrolled	39	0	30	0	34	0
Filipino							
	Success	33%	0%	100%	0%	100%	0%
	Non-Success	0%	0%	0%	0%	0%	0%
	Withdrawal	67%	0%	0%	0%	0%	0%
	Total Percent	100%	0%	100%	0%	100%	0%
	Total Enrolled	3	0	4	0	2	0
Latino							
	Success	50%	0%	100%	0%	100%	0%
	Non-Success	25%	0%	0%	0%	0%	0%
	Withdrawal	25%	0%	0%	0%	0%	0%
	Total Percent	100%	0%	100%	0%	100%	0%
	Total Enrolled	4	0	4	0	2	0
Middle Eastern							
	Success	0%				0%	0%
	Non-Success	0%				0%	0%
	Withdrawal	0%	0%	0%	0%	0%	0%

	Total Percent	0%	0%	0%	0%	0%	0%
	Total Enrolled	0	0	0	0	0	0
Native An	nerican						
	Success	0%	0%	0%	0%	0%	0%
	Non-Success	0%	0%	0%	0%	0%	0%
	Withdrawal	0%	0%	0%	0%	0%	0%
	Total Percent	0%	0%	0%	0%	0%	0%
	Total Enrolled	0	0	0	0	0	0
Pacific Is	lander						
	Success	0%	0%	100%	0%	0%	0%
	Non-Success	0%	0%	0%	0%	0%	0%
	Withdrawal	0%	0%	0%	0%	0%	0%
	Total Percent	0%	0%	100%	0%	0%	0%
	Total Enrolled	0	0	1	0	0	0
White							
	Success	83%	0%	60%	0%	100%	0%
	Non-Success	17%	0%	0%	0%	0%	0%
	Withdrawal	0%	0%	40%	0%	0%	0%
	Total Percent	100%	0%	100%	0%	100%	0%
	Total Enrolled	6	0	5	0	11	0