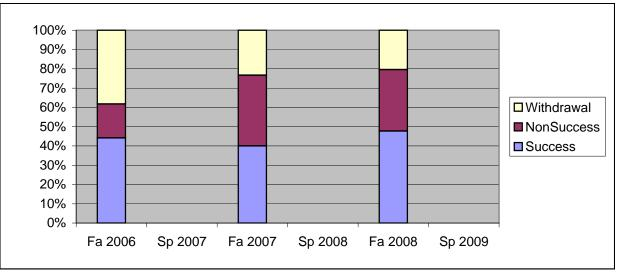
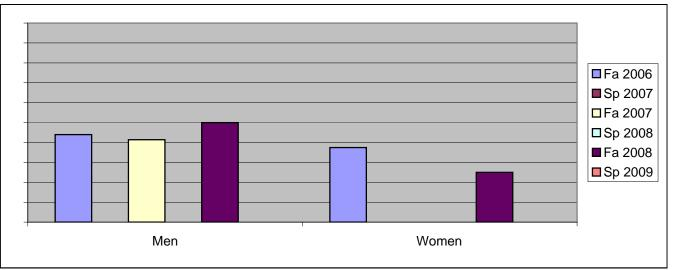
Chabot Success, Non-Success, and Withdrawal Rates By Semester Course: ENGR 10



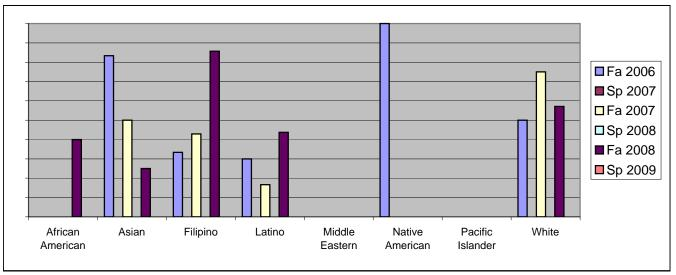
	Fa 2006	Sp 2007	Fa 2007	Sp 2008	Fa 2008	Sp 2009
Success	44%	0%	40%	0%	48%	0%
Non-Success	18%	0%	37%	0%	32%	0%
Withdrawal	38%	0%	23%	0%	20%	0%
Total Percent	100%	0%	100%	0%	100%	0%
Total Enrolled	34	0	30	0	44	0

Chabot Success Rates By Gender and Semester Course: ENGR 10



	Fa 2006	Sp 2007	Fa 2007	Sp 2008	Fa 2008	Sp 2009
Men						
Success	44%	0%	41%	0%	50%	0%
Non-Success	12%	0%	38%	0%	32%	0%
Withdrawal	44%	0%	21%	0%	18%	0%
Total Percent	100%	0%	100%	0%	100%	0%
Total Enrolled	25	0	29	0	38	0
Women						
Success	38%	0%	0%	0%	25%	0%
Non-Success	38%	0%	0%	0%	25%	0%
Withdrawal	25%	0%	0%	0%	50%	0%
Total Percent	100%	0%	0%	0%	100%	0%
Total Enrolled	8	0	0	0	4	0

Chabot Success Rates By Ethnicity and Semester Course: ENGR 10



		Fa 2006	Sp 2007	Fa 2007	Sp 2008	Fa 2008	Sp 2009		
African American									
	Success	0%	0%	0%	0%	40%	0%		
	Non-Success	33%	0%	33%	0%	20%	0%		
	Withdrawal	67%	0%	67%	0%	40%	0%		
	Total Percent	100%	0%	100%	0%	100%	0%		
	Total Enrolled	3	0	3	0	5	0		
Asian									
	Success	83%	0%	50%	0%	25%	0%		
	Non-Success	0%	0%	50%	0%	25%	0%		
	Withdrawal	17%	0%	0%	0%	50%	0%		
	Total Percent	100%	0%	100%	0%	100%	0%		
	Total Enrolled	6	0	4	0	4	0		
Filipino									
	Success	33%	0%	43%	0%	86%	0%		
	Non-Success	33%	0%	29%	0%	0%	0%		
	Withdrawal	33%	0%	29%	0%	14%	0%		
	Total Percent	100%	0%	100%	0%	100%	0%		
	Total Enrolled	3	0	7	0	7	0		
Latino									
	Success	30%	0%	17%	0%	44%	0%		
	Non-Success	10%	0%	67%	0%	44%	0%		
	Withdrawal	60%	0%	17%	0%	13%	0%		
	Total Percent	100%	0%	100%	0%	100%	0%		
	Total Enrolled	10	0	6	0	16	0		
Middle E	astern								
	Success	0%	0%	0%	0%	0%	0%		
	Non-Success	0%	0%	100%	0%	0%	0%		
	Withdrawal	0%	0%	0%	0%	0%	0%		
	Total Percent	0%	0%	100%	0%	0%	0%		
	Total Enrolled	0	0	1	0	0	0		
Native A	merican								
	Success	100%	0%	0%	0%	0%	0%		
	Non-Success	0%			0%				
	Withdrawal	0%	0%	0%	0%	0%	0%		

	Total Percent	100%	0%	0%	0%	0%	0%
	Total Enrolled	1	0	0	0	0	0
Pacific Is	slander						
	Success	0%	0%	0%	0%	0%	0%
	Non-Success	0%	0%	0%	0%	100%	0%
	Withdrawal	0%	0%	0%	0%	0%	0%
	Total Percent	0%	0%	0%	0%	100%	0%
	Total Enrolled	0	0	0	0	1	0
White							
	Success	50%	0%	75%	0%	57%	0%
	Non-Success	25%	0%	13%	0%	29%	0%
	Withdrawal	25%	0%	13%	0%	14%	0%
	Total Percent	100%	0%	100%	0%	100%	0%
	Total Enrolled	8	0	8	0	7	0