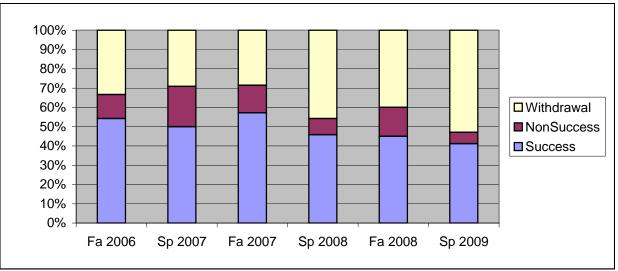
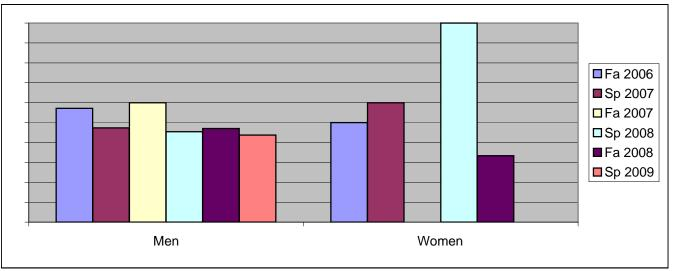
Chabot Success, Non-Success, and Withdrawal Rates By Semester Course: ENGR 22

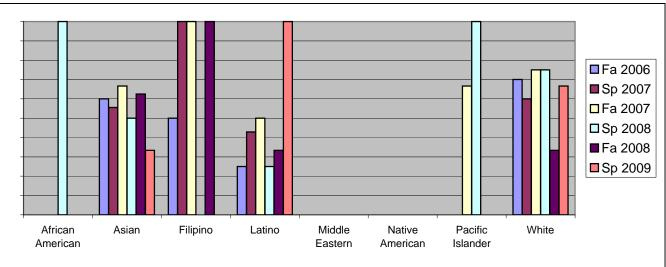


	Fa 2006	Sp 2007	Fa 2007	Sp 2008	Fa 2008	Sp 2009
Success	54%	50%	57%	46%	45%	41%
Non-Success	13%	21%	14%	8%	15%	6%
Withdrawal	33%	29%	29%	46%	40%	53%
Total Percent	100%	100%	100%	100%	100%	100%
Total Enrolled	24	24	21	24	20	17

Chabot Success Rates By Gender and Semester Course: ENGR 22



	Fa 2006	Sp 2007	Fa 2007	Sp 2008	Fa 2008	Sp 2009
Men						
Success	57%	47%	60%	45%	47%	44%
Non-Success	10%	21%	15%	9%	12%	6%
Withdrawal	33%	32%	25%	45%	41%	50%
Total Percent	100%	100%	100%	100%	100%	100%
Total Enrolled	21	19	20	22	17	16
Women						
Success	50%	60%	0%	100%	33%	0%
Non-Success	50%	20%	0%	0%	33%	0%
Withdrawal	0%	20%	100%	0%	33%	100%
Total Percent	100%	100%	100%	100%	100%	100%
Total Enrolled	2	5	1	1	3	1



Chabot Success Rates By Ethnicity and Semester Course: ENGR 22

		Fa 2006	Sp 2007	Fa 2007	Sp 2008	Fa 2008	Sp 2009
African A	American						
	Success	0%	0%	0%	100%	0%	0%
	Non-Success	0%	0%	0%	0%	0%	0%
	Withdrawal	100%	0%	100%	0%	0%	0%
	Total Percent	100%	0%	100%	100%	0%	0%
	Total Enrolled	1	0	3	1	0	0
Asian							
	Success	60%	56%	67%	50%	63%	33%
	Non-Success	20%	22%	33%	0%	0%	11%
	Withdrawal	20%	22%	0%	50%	38%	56%
	Total Percent	100%	100%	100%	100%	100%	100%
	Total Enrolled	5	9	6	8	8	9
Filipino							
	Success	50%	100%	100%	0%	100%	0%
	Non-Success	0%	0%	0%	25%	0%	0%
	Withdrawal	50%	0%	0%	75%	0%	100%
	Total Percent	100%	100%	100%	100%	100%	100%
	Total Enrolled	2	1	1	4	1	1
Latino							
	Success	25%	43%	50%	25%	33%	100%
	Non-Success	25%	29%	0%	25%	33%	0%
	Withdrawal	50%	29%	50%	50%	33%	0%
	Total Percent	100%	100%	100%	100%	100%	100%
	Total Enrolled	4	7	2	4	6	2
Middle E	astern						
	Success	0%	0%	0%	0%	0%	0%
	Non-Success	0%	0%	0%	0%	0%	0%
	Withdrawal	0%	0%	0%	0%	0%	0%

	Total Percent	0%	0%	0%	0%	0%	0%
	Total Enrolled	0	0	0	0	0	0
Native A	merican						
	Success	0%	0%	0%	0%	0%	0%
	Non-Success	0%	0%	0%	0%	0%	0%
	Withdrawal	0%	0%	0%	0%	0%	0%
	Total Percent	0%	0%	0%	0%	0%	0%
	Total Enrolled	0	0	0	0	0	0
Pacific Is	slander						
	Success	0%	0%	67%	100%	0%	0%
	Non-Success	0%	100%	33%	0%	100%	0%
	Withdrawal	100%	0%	0%	0%	0%	100%
	Total Percent	100%	100%	100%	100%	100%	100%
	Total Enrolled	1	1	3	1	1	1
White							
	Success	70%	60%	75%	75%	33%	67%
	Non-Success	10%	0%	0%	0%	0%	0%
	Withdrawal	20%	40%	25%	25%	67%	33%
	Total Percent	100%	100%	100%	100%	100%	100%
	Total Enrolled	10	5	4	4	3	3