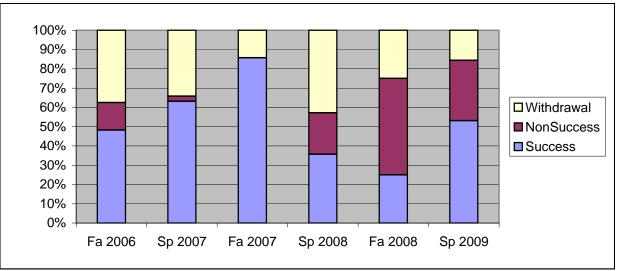
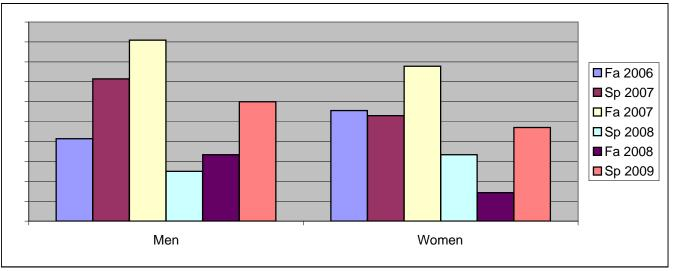
Chabot Success, Non-Success, and Withdrawal Rates By Semester Course: MTH 33



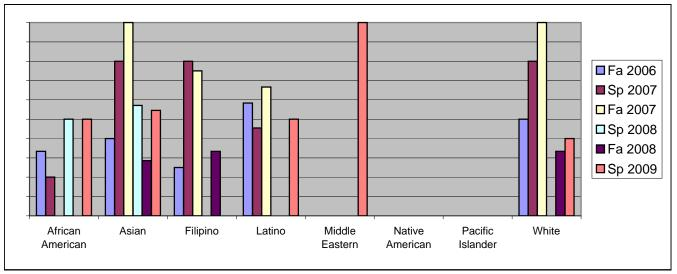
	Fa 2006	Sp 2007	Fa 2007	Sp 2008	Fa 2008	Sp 2009
Success	48%	63%	86%	36%	25%	53%
Non-Success	14%	3%	0%	21%	50%	31%
Withdrawal	38%	34%	14%	43%	25%	16%
Total Percent	100%	100%	100%	100%	100%	100%
Total Enrolled	56	38	21	14	16	32

Chabot Success Rates By Gender and Semester Course: MTH 33



	Fa 2006	Sp 2007	Fa 2007	Sp 2008	Fa 2008	Sp 2009
Men						
Success	41%	71%	91%	25%	33%	60%
Non-Success	14%	0%	0%	0%	44%	27%
Withdrawal	45%	29%	9%	75%	22%	13%
Total Percent	100%	100%	100%	100%	100%	100%
Total Enrolled	29	21	11	4	9	15
Women						
Success	56%	53%	78%	33%	14%	47%
Non-Success	15%	6%	0%	33%	57%	35%
Withdrawal	30%	41%	22%	33%	29%	18%
Total Percent	100%	100%	100%	100%	100%	100%
Total Enrolled	27	17	9	9	7	17

Chabot Success Rates By Ethnicity and Semester Course: MTH 33



		Fa 2006	Sp 2007	Fa 2007	Sp 2008	Fa 2008	Sp 2009	
African American								
	Success	33%	20%					
	Non-Success	0%	0%					
	Withdrawal	67%	80%					
	Total Percent	100%	100%				100%	
	Total Enrolled	3	5	0	2	0	4	
Asian								
	Success	40%	80%					
	Non-Success	25%	0%		14%			
	Withdrawal	35%	20%	0%	29%	29%	27%	
	Total Percent	100%	100%	100%	100%	100%	100%	
	Total Enrolled	20	10	4	7	7	11	
Filipino								
	Success	25%	80%	75%	0%	33%	0%	
	Non-Success	25%	0%	0%	0%	33%	100%	
	Withdrawal	50%	20%	25%	0%	33%	0%	
	Total Percent	100%	100%	100%	0%	100%	100%	
	Total Enrolled	4	5	4	0	3	1	
Latino								
	Success	58%	45%	67%	0%	0%	50%	
	Non-Success	8%	9%	0%	50%	100%	50%	
	Withdrawal	33%	45%	33%	50%	0%	0%	
	Total Percent	100%	100%	100%	100%	100%	100%	
	Total Enrolled	12	11	3	4	2	4	
Middle Eastern								
	Success	0%	0%	0%	0%	0%	100%	
	Non-Success	0%	0%	0%	0%	0%	0%	
	Withdrawal	0%	0%	0%	0%	0%	0%	
	Total Percent	0%	0%	0%	0%	0%	100%	
	Total Enrolled	0	0	0	0	0	1	
Native American								
	Success	0%	0%	0%	0%	0%	0%	
	Non-Success	0%	0%	0%	0%	0%	100%	
	Withdrawal	0%	0%	0%	0%	0%	0%	

	Total Percent	0%	0%	0%	0%	0%	100%
	Total Enrolled	0	0	0	0	0	1
Pacific Is	slander						
	Success	0%	0%	0%	0%	0%	0%
	Non-Success	0%	0%	0%	0%	0%	0%
	Withdrawal	0%	0%	100%	0%	0%	0%
	Total Percent	0%	0%	100%	0%	0%	0%
	Total Enrolled	0	0	1	0	0	0
White							
	Success	50%	80%	100%	0%	33%	40%
	Non-Success	10%	0%	0%	0%	33%	60%
	Withdrawal	40%	20%	0%	100%	33%	0%
	Total Percent	100%	100%	100%	100%	100%	100%
	Total Enrolled	10	5	6	1	3	5