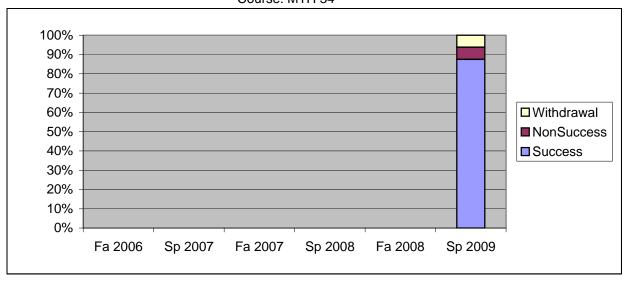
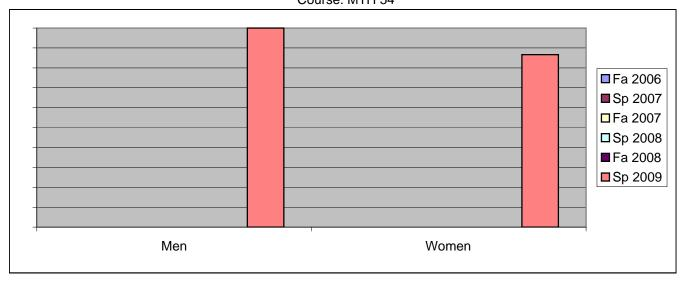
Chabot Success, Non-Success, and Withdrawal Rates By Semester Course: MTH 54



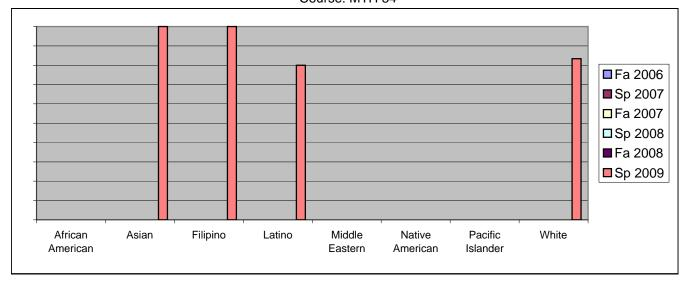
	Fa 2006	Sp 2007	Fa 2007	Sp 2008	Fa 2008	Sp 2009
Success	0%	0%	0%	0%	0%	88%
Non-Success	0%	0%	0%	0%	0%	6%
Withdrawal	0%	0%	0%	0%	0%	6%
Total Percent	0%	0%	0%	0%	0%	100%
Total Enrolled	0	0	0	0	0	16

Chabot Success Rates By Gender and Semester Course: MTH 54



	Fa 2006	Sp 2007	Fa 2007	Sp 2008	Fa 2008	Sp 2009
Men		•		·		·
Success	0%	0%	0%	0%	0%	100%
Non-Success	0%	0%	0%	0%	0%	0%
Withdrawal	0%	0%	0%	0%	0%	0%
Total Percent	0%	0%	0%	0%	0%	100%
Total Enrolled	0	0	0	0	0	1
Women						
Success	0%	0%	0%	0%	0%	87%
Non-Success	0%	0%	0%	0%	0%	7%
Withdrawal	0%	0%	0%	0%	0%	7%
Total Percent	0%	0%	0%	0%	0%	100%
Total Enrolled	0	0	0	0	0	15

Chabot Success Rates By Ethnicity and Semester Course: MTH 54



		Fa 2006	Sp 2007	Fa 2007	Sp 2008	Fa 2008	Sp 2009	
African American								
	Success	0%						
	Non-Success	0%			0%			
	Withdrawal	0%	0%	0%	0%	0%	0%	
	Total Percent	0%					0%	
	Total Enrolled	0	0	0	0	0	0	
Asian								
	Success	0%						
	Non-Success	0%	0%					
	Withdrawal	0%	0%	0%	0%	0%		
	Total Percent	0%	0%	0%	0%	0%	100%	
	Total Enrolled	0	0	0	0	0	3	
Filipino								
	Success	0%	0%	0%	0%	0%	100%	
	Non-Success	0%	0%	0%	0%	0%	0%	
	Withdrawal	0%	0%	0%	0%	0%	0%	
	Total Percent	0%	0%	0%	0%	0%	100%	
	Total Enrolled	0	0	0	0	0	1	
Latino								
	Success	0%	0%	0%	0%	0%	80%	
	Non-Success	0%	0%	0%	0%	0%	0%	
	Withdrawal	0%	0%	0%	0%	0%	20%	
	Total Percent	0%	0%	0%	0%	0%	100%	
	Total Enrolled	0	0	0	0	0	5	
Middle Eastern								
	Success	0%	0%	0%	0%	0%	0%	
	Non-Success	0%	0%	0%	0%	0%	0%	
	Withdrawal	0%	0%	0%	0%	0%	0%	
	Total Percent	0%	0%	0%	0%	0%	0%	
	Total Enrolled	0	0	0	0	0	0	
Native American								
	Success	0%	0%	0%	0%	0%	0%	
	Non-Success	0%	0%	0%	0%	0%	0%	
	Withdrawal	0%	0%	0%	0%	0%	0%	

	Total Percent	0%	0%	0%	0%	0%	0%
	Total Enrolled	0	0	0	0	0	0
Pacific Is	slander						
	Success	0%	0%	0%	0%	0%	0%
	Non-Success	0%	0%	0%	0%	0%	0%
	Withdrawal	0%	0%	0%	0%	0%	0%
	Total Percent	0%	0%	0%	0%	0%	0%
	Total Enrolled	0	0	0	0	0	0
White							
	Success	0%	0%	0%	0%	0%	83%
	Non-Success	0%	0%	0%	0%	0%	17%
	Withdrawal	0%	0%	0%	0%	0%	0%
	Total Percent	0%	0%	0%	0%	0%	100%
	Total Enrolled	0	0	0	0	0	6