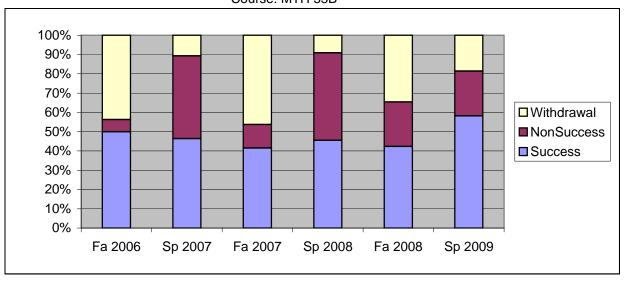
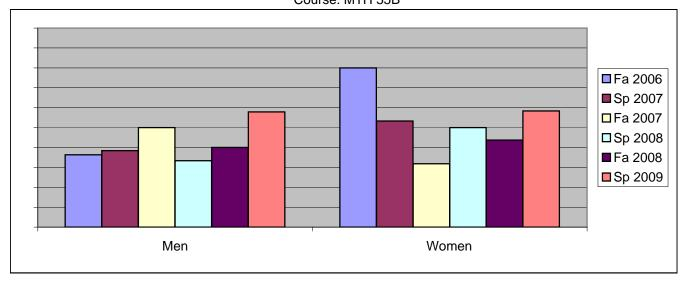
Chabot Success, Non-Success, and Withdrawal Rates By Semester Course: MTH 55B



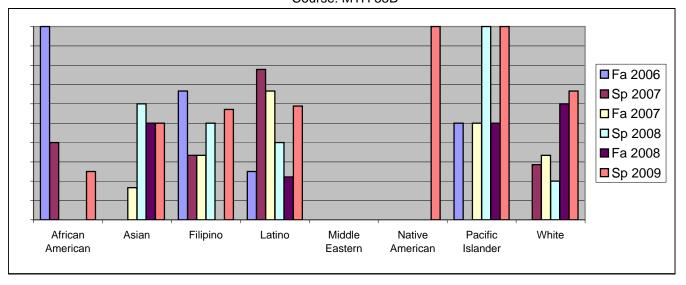
	Fa 2006	Sp 2007	Fa 2007	Sp 2008	Fa 2008	Sp 2009
Success	50%	46%	41%	45%	42%	58%
Non-Success	6%	43%	12%	45%	23%	23%
Withdrawal	44%	11%	46%	9%	35%	19%
Total Percent	100%	100%	100%	100%	100%	100%
Total Enrolled	16	28	41	22	26	43

Chabot Success Rates By Gender and Semester Course: MTH 55B



	Fa 2006	Sp 2007	Fa 2007	Sp 2008	Fa 2008	Sp 2009
Men		•		·		•
Success	36%	38%	50%	33%	40%	58%
Non-Success	9%	54%	0%	56%	20%	16%
Withdrawal	55%	8%	50%	11%	40%	26%
Total Percent	100%	100%	100%	100%	100%	100%
Total Enrolled	11	13	18	9	10	19
Women						
Success	80%	53%	32%	50%	44%	58%
Non-Success	0%	33%	23%	42%	25%	29%
Withdrawal	20%	13%	45%	8%	31%	13%
Total Percent	100%	100%	100%	100%	100%	100%
Total Enrolled	5	15	22	12	16	24

Chabot Success Rates By Ethnicity and Semester Course: MTH 55B



		Fa 2006	Sp 2007	Fa 2007	Sp 2008	Fa 2008	Sp 2009
African A	merican						
	Success	100%	40%	0%	0%	0%	25%
	Non-Success	0%	60%	20%	0%	100%	50%
	Withdrawal	0%	0%	80%	100%	0%	25%
	Total Percent	100%	100%	100%	100%	100%	100%
	Total Enrolled	2	5	5	1	2	4
Asian							
	Success	0%	0%	17%	60%	50%	50%
	Non-Success	0%	50%	0%	40%	0%	50%
	Withdrawal	100%	50%	83%	0%	50%	0%
	Total Percent	100%	100%	100%	100%	100%	100%
	Total Enrolled	1	2	6	5	4	2
Filipino							
	Success	67%	33%	33%	50%	0%	57%
	Non-Success	17%	67%	33%	0%	0%	43%
	Withdrawal	17%	0%	33%	50%	100%	0%
	Total Percent	100%	100%	100%	100%	100%	100%
	Total Enrolled	6	3	3	2	1	7
Latino							
	Success	25%	78%	67%	40%	22%	59%
	Non-Success	0%	22%	0%	60%	11%	24%
	Withdrawal	75%	0%	33%	0%	67%	18%
	Total Percent	100%	100%	100%	100%	100%	100%
	Total Enrolled	4	9	12	5	9	17
Middle Eastern							
	Success	0%	0%				0%
	Non-Success	0%	0%	0%	0%	0%	0%
	Withdrawal	0%	0%	0%	0%	0%	0%

	Total Percent	0%	0%	0%	0%	0%	0%	
	Total Enrolled	0	0	0	0	0	0	
Native American								
	Success	0%	0%	0%	0%	0%	100%	
	Non-Success	0%	0%	0%	0%	0%	0%	
	Withdrawal	0%	0%	0%	0%	0%	0%	
	Total Percent	0%	0%	0%	0%	0%	100%	
	Total Enrolled	0	0	0	0	0	1	
Pacific Is	lander							
	Success	50%	0%	50%	100%	50%	100%	
	Non-Success	0%	100%	0%	0%	50%	0%	
	Withdrawal	50%	0%	50%	0%	0%	0%	
	Total Percent	100%	100%	100%	100%	100%	100%	
	Total Enrolled	2	1	2	1	2	1	
White								
	Success	0%	29%	33%	20%	60%	67%	
	Non-Success	0%	43%	33%	80%	40%	0%	
	Withdrawal	100%	29%	33%	0%	0%	33%	
	Total Percent	100%	100%	100%	100%	100%	100%	
	Total Enrolled	1	7	9	5	5	6	