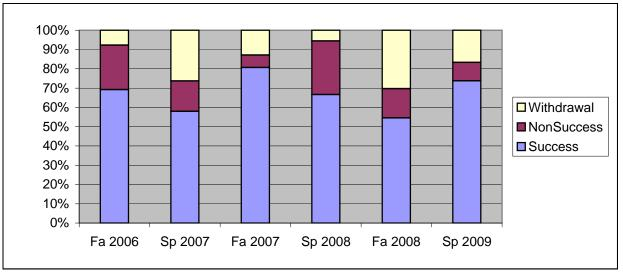
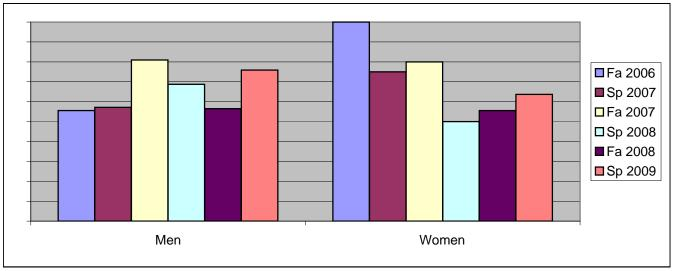
Chabot Success, Non-Success, and Withdrawal Rates By Semester Course: MTH 6



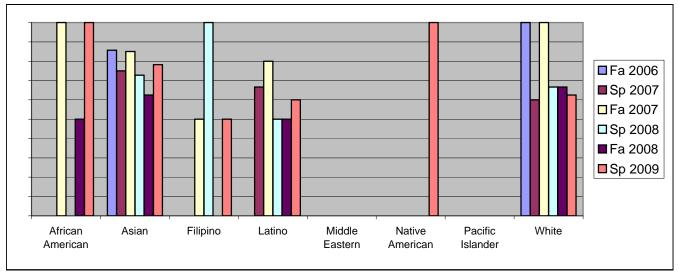
	Fa 2006	Sp 2007	Fa 2007	Sp 2008	Fa 2008	Sp 2009
Success	69%	58%	81%	67%	55%	74%
Non-Success	23%	16%	6%	28%	15%	10%
Withdrawal	8%	26%	13%	6%	30%	17%
Total Percent	100%	100%	100%	100%	100%	100%
Total Enrolled	13	19	31	18	33	42

Chabot Success Rates By Gender and Semester Course: MTH 6



	Fa 2006	Sp 2007	Fa 2007	Sp 2008	Fa 2008	Sp 2009
Men		-		-		-
Success	56%	57%	81%	69%	57%	76%
Non-Success	33%	14%	10%	25%	13%	7%
Withdrawal	11%	29%	10%	6%	30%	17%
Total Percent	100%	100%	100%	100%	100%	100%
Total Enrolled	9	14	21	16	23	29
Women						
Success	100%	75%	80%	50%	56%	64%
Non-Success	0%	25%	0%	50%	11%	18%
Withdrawal	0%	0%	20%	0%	33%	18%
Total Percent	100%	100%	100%	100%	100%	100%
Total Enrolled	4	4	10	2	9	11

Chabot Success Rates By Ethnicity and Semester Course: MTH 6



		Fa 2006	Sp 2007	Fa 2007	Sp 2008	Fa 2008	Sp 2009		
African American									
	Success	0%	0%	100%	0%	50%	100%		
	Non-Success	100%	0%	0%	0%	25%	0%		
	Withdrawal	0%	0%	0%	0%	25%	0%		
	Total Percent	100%	0%	100%	0%	100%	100%		
	Total Enrolled	1	0	1	0	4	1		
Asian									
	Success	86%	75%						
	Non-Success	0%	13%	5%	18%	13%	4%		
	Withdrawal	14%	13%	10%	9%	25%	17%		
	Total Percent	100%	100%	100%	100%	100%	100%		
	Total Enrolled	7	8	20	11	16	23		
Filipino									
	Success	0%	0%						
	Non-Success	0%	100%						
	Withdrawal	0%	0%	0%	0%	67%			
	Total Percent	0%	100%	100%	100%	100%	100%		
	Total Enrolled	0	1	2	1	3	2		
Latino									
	Success	0%	67%		50%	50%			
	Non-Success	0%	33%	0%	50%	0%	0%		
	Withdrawal	0%	0%	20%		50%			
	Total Percent	0%	100%						
	Total Enrolled	0	3	5	2	2	5		
Middle Ea									
	Success	0%	0%						
	Non-Success	0%	0%						
	Withdrawal	0%	0%						
	Total Percent	0%	0%						
	Total Enrolled	0	0	0	0	0	0		
Native American									
	Success	0%	0%						
	Non-Success	0%	0%	0%					
	Withdrawal	0%	0%	0%	0%	0%	0%		

	Total Percent	0%	0%	0%	100%	0%	100%
	Total Enrolled	0	0	0	1	0	1
Pacific Is	slander						
	Success	0%	0%	0%	0%	0%	0%
	Non-Success	0%	0%	0%	0%	0%	0%
	Withdrawal	0%	100%	0%	0%	0%	0%
	Total Percent	0%	100%	0%	0%	0%	0%
	Total Enrolled	0	1	0	0	0	0
White							
	Success	100%	60%	100%	67%	67%	63%
	Non-Success	0%	0%	0%	33%	0%	25%
	Withdrawal	0%	40%	0%	0%	33%	13%
	Total Percent	100%	100%	100%	100%	100%	100%
	Total Enrolled	3	5	2	3	6	8