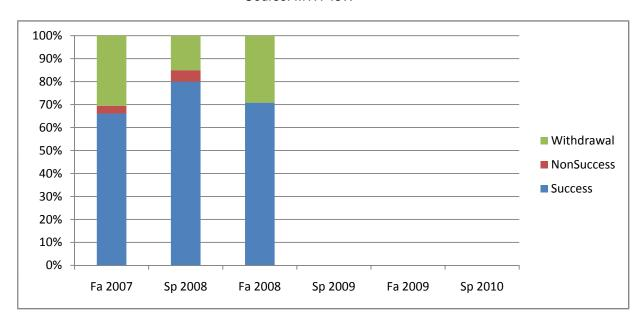
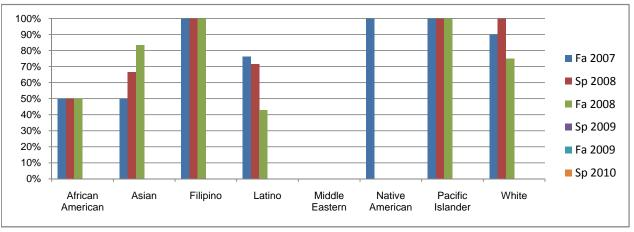
Chabot Success, Non-Success, and Withdrawal Rates By Semester Course: MTH 43W



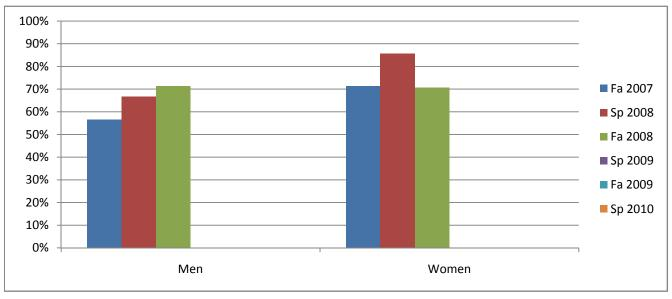
	Fa 2007	Sp 2008	Fa 2008	Sp 2009	Fa 2009	Sp 2010
Success	66%	80%	71%	0%	0%	0%
Non-Success	3%	5%	0%	0%	0%	0%
Withdrawal	31%	15%	29%	0%	0%	0%
Total Percent	100%	100%	100%	0%	0%	0%
Total Enrolled	59	20	24	0	0	0

## Chabot Success Rates By Ethnicity and Semester Course: MTH 43W



		Fa 2007	Sp 2008	Fa 2008	Sp 2009	Fa 2009	Sp 2010
African A							
	Success	50%	50%	50%	0%	0%	0%
	Non-Success	0%	0%	0%	0%	0%	0%
	Withdrawal	50%	50%	50%	0%	0%	0%
	Total Percent	100%	100%	100%	0%	0%	0%
	Total Enrolled	10	2	2	0	0	0
Asian							
	Success	50%	67%	83%	0%	0%	0%
	Non-Success	0%	0%	0%	0%	0%	0%
	Withdrawal	50%	33%	17%	0%	0%	0%
	Total Percent	100%	100%	100%	0%	0%	0%
	Total Enrolled	6	3	6	0	0	0
Filipino							
	Success	100%	100%	100%	0%	0%	0%
	Non-Success	0%	0%	0%	0%	0%	0%
	Withdrawal	0%	0%	0%	0%	0%	0%
	Total Percent	100%	100%	100%	0%	0%	0%
	Total Enrolled	1	2	2	0	0	0
Latino							
	Success	76%	71%	43%	0%	0%	0%
	Non-Success	5%	14%	0%	0%	0%	0%
	Withdrawal	19%	14%	57%	0%	0%	0%
	Total Percent	100%	100%	100%	0%	0%	0%
	Total Enrolled	21	7	7	0	0	0
Middle Ea		<b>-</b> ·	•	•	ŭ	•	•
	Success	0%	0%	0%	0%	0%	0%
	Non-Success	0%	0%	0%	0%	0%	0%
	Withdrawal	0%	0%	0%	0%	0%	0%
	Total Percent	0%	0%	0%	0%	0%	0%
	Total Enrolled	0	0	0	0	0	0
Native An		v	•	·	•	·	•
Native All	Success	100%	0%	0%	0%	0%	0%
	Non-Success	0%	0%	0%	0%	0%	0%
	Withdrawal	0%	0%	0%	0%	0%	0%
	Total Percent	100%	0%	0%	0%	0%	0%
	Total Enrolled	100 %	0 %	0 %	0 %	0 %	0 %
Pacific Isl		1	U	U	U	U	U
Pacific ISI	Success	100%	100%	100%	0%	0%	0%
		0%	0%	0%	0%	0%	0%
	Non-Success		- , -				
	Withdrawal	0%	0%	0%	0%	0%	0%
	Total Percent	100%	100%	100%	0%	0%	0%
140.24	Total Enrolled	2	1	2	0	0	0
White	0	2001	40001		221	221	221
	Success	90%	100%	75%	0%	0%	0%
	Non-Success	0%	0%	0%	0%	0%	0%
	Withdrawal	10%	0%	25%	0%	0%	0%
	Total Percent	100%	100%	100%	0%	0%	0%
	Total Enrolled	10	3	4	0	0	0

## Chabot Success Rates By Gender and Semester Course: MTH 43W



	Fa 2007	Sp 2008	Fa 2008	Sp 2009	Fa 2009	Sp 2010
Men						
Success	57%	67%	71%	0%	0%	0%
Non-Success	4%	17%	0%	0%	0%	0%
Withdrawal	39%	17%	29%	0%	0%	0%
Total Percent	100%	100%	100%	0%	0%	0%
Total Enrolled	23	6	7	0	0	0
Women						
Success	71%	86%	71%	0%	0%	0%
Non-Success	3%	0%	0%	0%	0%	0%
Withdrawal	26%	14%	29%	0%	0%	0%
Total Percent	100%	100%	100%	0%	0%	0%
Total Enrolled	35	14	17	0	0	0