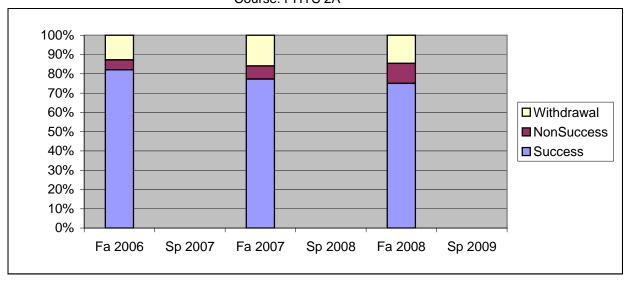
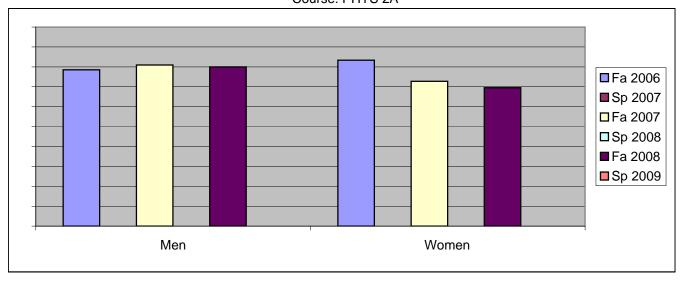
Chabot Success, Non-Success, and Withdrawal Rates By Semester Course: PHYS 2A



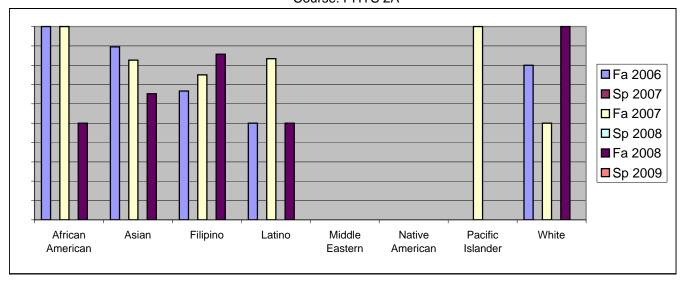
	Fa 2006	Sp 2007	Fa 2007	Sp 2008	Fa 2008	Sp 2009
Success	82%	0%	77%	0%	75%	0%
Non-Success	5%	0%	7%	0%	10%	0%
Withdrawal	13%	0%	16%	0%	15%	0%
Total Percent	100%	0%	100%	0%	100%	0%
Total Enrolled	39	0	44	0	48	0

Chabot Success Rates By Gender and Semester Course: PHYS 2A



	Fa 2006	Sp 2007	Fa 2007	Sp 2008	Fa 2008	Sp 2009
Men		•		•		•
Success	79%	0%	81%	0%	80%	0%
Non-Success	0%	0%	10%	0%	12%	0%
Withdrawal	21%	0%	10%	0%	8%	0%
Total Percent	100%	0%	100%	0%	100%	0%
Total Enrolled	14	0	21	0	25	0
Women						
Success	83%	0%	73%	0%	70%	0%
Non-Success	8%	0%	5%	0%	9%	0%
Withdrawal	8%	0%	23%	0%	22%	0%
Total Percent	100%	0%	100%	0%	100%	0%
Total Enrolled	24	0	22	0	23	0

Chabot Success Rates By Ethnicity and Semester Course: PHYS 2A



	Fa 2006	Sp 2007	Fa 2007	Sp 2008	Fa 2008	Sp 2009
African American						
Success	100%	0%	100%	0%	50%	0%
Non-Success	0%	0%	0%	0%	0%	0%
Withdrawal	0%	0%	0%	0%	50%	0%
Total Percent	100%	0%	100%	0%	100%	0%
Total Enrolled	2	0	2	0	2	0
Asian						
Success	89%	0%	83%	0%	65%	0%
Non-Success	0%	0%	0%	0%	17%	0%
Withdrawal	11%	0%	17%	0%	17%	0%
Total Percent	100%	0%	100%	0%	100%	0%
Total Enrolled	19	0	23	0	23	0
Filipino						
Success	67%	0%	75%	0%	86%	0%
Non-Success	33%	0%	0%	0%	0%	0%
Withdrawal	0%	0%	25%	0%	14%	0%
Total Percent	100%	0%	100%	0%	100%	0%
Total Enrolled	3	0	4	0	7	0
Latino						
Success	50%	0%	83%	0%	50%	0%
Non-Success	0%	0%	17%	0%	25%	0%
Withdrawal	50%	0%	0%	0%	25%	0%
Total Percent	100%	0%	100%	0%	100%	0%
Total Enrolled	2	0	6	0	4	0
Middle Eastern						
Success	0%	0%	0%	0%	0%	0%
Non-Success	0%	0%	0%	0%	0%	0%
Withdrawal	0%	0%	0%	0%	0%	0%

	Total Percent	0%	0%	0%	0%	0%	0%
	Total Enrolled	0	0	0	0	0	0
Native A	merican						
	Success	0%	0%	0%	0%	0%	0%
	Non-Success	0%	0%	0%	0%	0%	0%
	Withdrawal	0%	0%	0%	0%	0%	0%
	Total Percent	0%	0%	0%	0%	0%	0%
	Total Enrolled	0	0	0	0	0	0
Pacific Is	slander						
	Success	0%	0%	100%	0%	0%	0%
	Non-Success	0%	0%	0%	0%	0%	0%
	Withdrawal	0%	0%	0%	0%	0%	0%
	Total Percent	0%	0%	100%	0%	0%	0%
	Total Enrolled	0	0	1	0	0	0
White							
	Success	80%	0%	50%	0%	100%	0%
	Non-Success	20%	0%	25%	0%	0%	0%
	Withdrawal	0%	0%	25%	0%	0%	0%
	Total Percent	100%	0%	100%	0%	100%	0%
	Total Enrolled	5	0	4	0	5	0