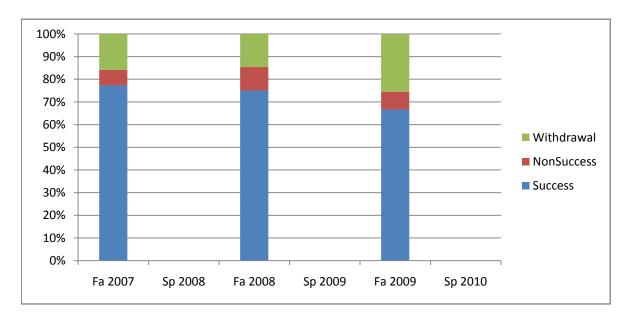
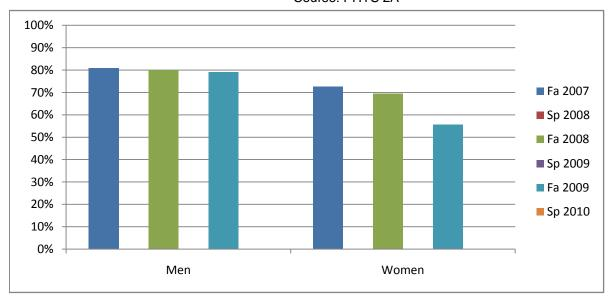
Chabot Success, Non-Success, and Withdrawal Rates By Semester Course: PHYS 2A



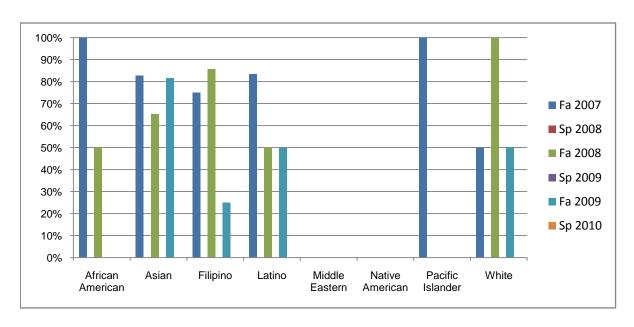
	Fa 2007	Sp 2008	Fa 2008	Sp 2009	Fa 2009	Sp 2010
Success	77%	0%	75%	0%	67%	0%
Non-Success	7%	0%	10%	0%	8%	0%
Withdrawal	16%	0%	15%	0%	25%	0%
Total Percent	100%	0%	100%	0%	100%	0%
Total Enrolled	44	0	48	0	51	0

Chabot Success Rates By Gender and Semester Course: PHYS 2A



	Fa 2007	Sp 2008	Fa 2008	Sp 2009	Fa 2009	Sp 2010
Men				-		
Success	81%	0%	80%	0%	79%	0%
Non-Success	10%	0%	12%	0%	0%	0%
Withdrawal	10%	0%	8%	0%	21%	0%
Total Percent	100%	0%	100%	0%	100%	0%
Total Enrolled	21	0	25	0	24	0
Women						
Success	73%	0%	70%	0%	56%	0%
Non-Success	5%	0%	9%	0%	15%	0%
Withdrawal	23%	0%	22%	0%	30%	0%
Total Percent	100%	0%	100%	0%	100%	0%
Total Enrolled	22	0	23	0	27	0

Chabot Success Rates By Ethnicity and Semester Course: PHYS 2A



		Fa 2007	Sp 2008	Fa 2008	Sp 2009	Fa 2009	Sp 2010
African A	merican						
	Success	100%	0%	50%	0%	0%	0%
	Non-Success	0%	0%	0%	0%	0%	0%
	Withdrawal	0%	0%	50%	0%	100%	0%
	Total Percent	100%	0%	100%	0%	100%	0%
	Total Enrolled	2	0	2	0	1	0
Asian							
	Success	83%	0%	65%	0%	81%	0%
	Non-Success	0%	0%	17%	0%	0%	0%
	Withdrawal	17%	0%	17%	0%	19%	0%
	Total Percent	100%	0%	100%	0%	100%	0%
	Total Enrolled	23	0	23	0	27	0
Filipino							
	Success	75%	0%	86%	0%	25%	0%
	Non-Success	0%	0%	0%	0%	0%	0%
	Withdrawal	25%	0%	14%	0%	75%	0%
	Total Percent	100%	0%	100%	0%	100%	0%
	Total Enrolled	4	0	7	0	4	0
Latino							
	Success	83%	0%	50%	0%	50%	0%
	Non-Success	17%	0%	25%	0%	25%	0%
	Withdrawal	0%	0%	25%	0%	25%	0%
	Total Percent	100%	0%	100%	0%	100%	0%
	Total Enrolled	6	0	4	0	4	0
Middle E	astern						
	Success	0%	0%	0%	0%	0%	0%
	Non-Success	0%	0%	0%	0%	0%	0%
	Withdrawal	0%	0%	0%	0%	0%	0%

	Total Percent	0%	0%	0%	0%	0%	0%
	Total Enrolled	0	0	0	0	0	0
Native A	merican						
	Success	0%	0%	0%	0%	0%	0%
	Non-Success	0%	0%	0%	0%	0%	0%
	Withdrawal	0%	0%	0%	0%	0%	0%
	Total Percent	0%	0%	0%	0%	0%	0%
	Total Enrolled	0	0	0	0	0	0
Pacific Is	slander						
	Success	100%	0%	0%	0%	0%	0%
	Non-Success	0%	0%	0%	0%	0%	0%
	Withdrawal	0%	0%	0%	0%	100%	0%
	Total Percent	100%	0%	0%	0%	100%	0%
	Total Enrolled	1	0	0	0	1	0
White							
	Success	50%	0%	100%	0%	50%	0%
	Non-Success	25%	0%	0%	0%	30%	0%
	Withdrawal	25%	0%	0%	0%	20%	0%
	Total Percent	100%	0%	100%	0%	100%	0%
	Total Enrolled	4	0	5	0	10	0