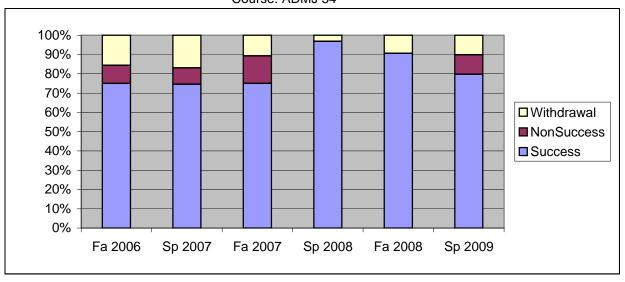
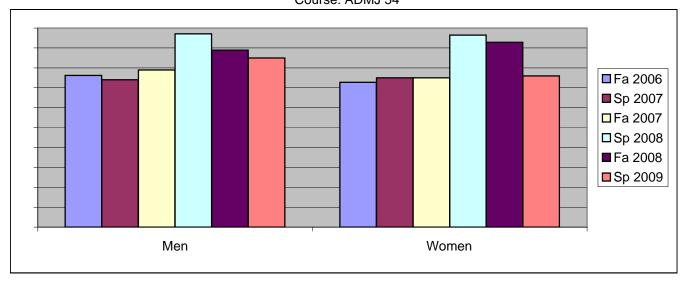
Chabot Success, Non-Success, and Withdrawal Rates By Semester Course: ADMJ 54



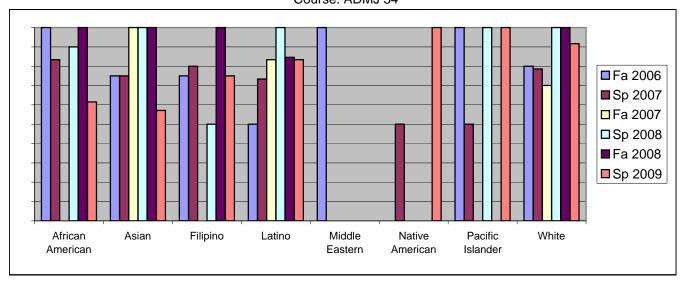
	Fa 2006	Sp 2007	Fa 2007	Sp 2008	Fa 2008	Sp 2009
Success	75%	75%	75%	97%	91%	80%
Non-Success	9%	8%	14%	0%	0%	10%
Withdrawal	16%	17%	11%	3%	9%	10%
Total Percent	100%	100%	100%	100%	100%	100%
Total Enrolled	32	59	28	63	32	69

Chabot Success Rates By Gender and Semester Course: ADMJ 54



	Fa 2006	Sp 2007	Fa 2007	Sp 2008	Fa 2008	Sp 2009
Men		-		-		-
Success	76%	74%	79%	97%	89%	85%
Non-Success	10%	11%	16%	0%	0%	8%
Withdrawal	14%	15%	5%	3%	11%	8%
Total Percent	100%	100%	100%	100%	100%	100%
Total Enrolled	21	27	19	35	18	40
Women						
Success	73%	75%	75%	96%	93%	76%
Non-Success	9%	6%	13%	0%	0%	12%
Withdrawal	18%	19%	13%	4%	7%	12%
Total Percent	100%	100%	100%	100%	100%	100%
Total Enrolled	11	32	8	28	14	25

Chabot Success Rates By Ethnicity and Semester Course: ADMJ 54



		Fa 2006	Sp 2007	Fa 2007	Sp 2008	Fa 2008	Sp 2009
African A	merican						
	Success	100%	83%	0%	90%		62%
	Non-Success	0%	0%	0%	0%		8%
	Withdrawal	0%	17%	0%	10%		31%
	Total Percent	100%	100%	0%			
	Total Enrolled	5	6	0	10	6	13
Asian							
	Success	75%	75%	100%	100%		
	Non-Success	25%	0%	0%	0%		29%
	Withdrawal	0%	25%	0%	0%		14%
	Total Percent	100%	100%				100%
	Total Enrolled	4	4	5	10	4	7
Filipino							
	Success	75%	80%	0%	50%	100%	75%
	Non-Success	0%	0%	0%	0%	0%	25%
	Withdrawal	25%	20%	0%	50%	0%	0%
	Total Percent	100%	100%	0%	100%	100%	100%
	Total Enrolled	4	10	0	2	2	4
Latino							
	Success	50%	73%	83%	100%	85%	83%
	Non-Success	25%	20%	17%	0%	0%	17%
	Withdrawal	25%	7%	0%	0%	15%	0%
	Total Percent	100%	100%	100%	100%	100%	100%
	Total Enrolled	8	15	6	16	13	18
Middle Ea	astern						
	Success	100%	0%	0%	0%	0%	0%
	Non-Success	0%	0%	0%	0%	0%	0%
	Withdrawal	0%	0%	0%	0%	0%	0%
	Total Percent	100%	0%	0%	0%	0%	0%
	Total Enrolled	1	0	0	0	0	0
Native Ar	merican						
	Success	0%	50%	0%	0%	0%	100%
	Non-Success	0%	25%	0%	0%	0%	0%
	Withdrawal	0%	25%	0%	0%	0%	0%

	Total Percent	0%	100%	0%	0%	0%	100%
	Total Enrolled	0	4	0	0	0	1
Pacific Is	lander						
	Success	100%	50%	0%	100%	0%	100%
	Non-Success	0%	0%	0%	0%	0%	0%
	Withdrawal	0%	50%	0%	0%	0%	0%
	Total Percent	100%	100%	0%	100%	0%	100%
	Total Enrolled	2	2	0	5	0	2
White							
	_						
	Success	80%	79%	70%	100%	100%	92%
	Success Non-Success	80% 0%	79% 7%	70% 10%	100% 0%	100% 0%	92% 0%
	Non-Success	0%	7%	10%	0%	0%	0%