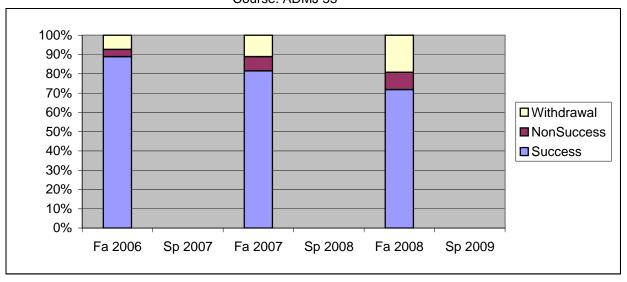
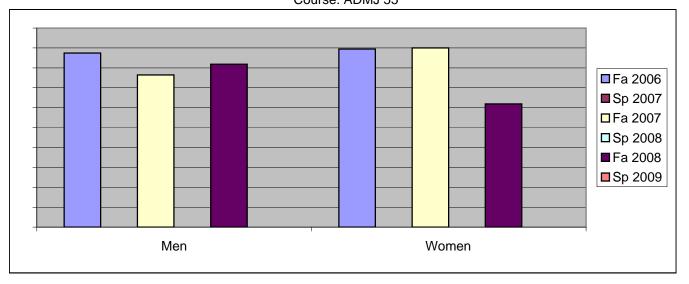
Chabot Success, Non-Success, and Withdrawal Rates By Semester Course: ADMJ 55



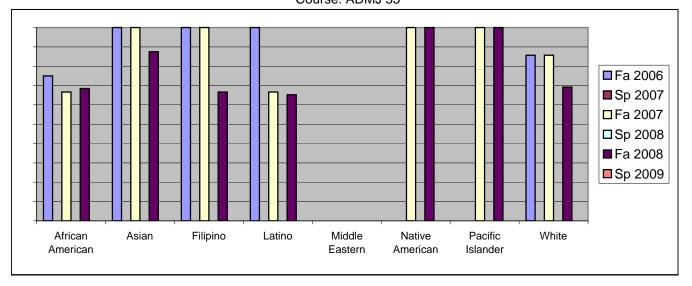
	Fa 2006	Sp 2007	Fa 2007	Sp 2008	Fa 2008	Sp 2009
Success	89%	0%	81%	0%	72%	0%
Non-Success	4%	0%	7%	0%	9%	0%
Withdrawal	7%	0%	11%	0%	19%	0%
Total Percent	100%	0%	100%	0%	100%	0%
Total Enrolled	27	0	27	0	78	0

Chabot Success Rates By Gender and Semester Course: ADMJ 55



	Fa 2006	Sp 2007	Fa 2007	Sp 2008	Fa 2008	Sp 2009
Men		•		-		-
Success	88%	0%	76%	0%	82%	0%
Non-Success	13%	0%	12%	0%	6%	0%
Withdrawal	0%	0%	12%	0%	12%	0%
Total Percent	100%	0%	100%	0%	100%	0%
Total Enrolled	8	0	17	0	33	0
Women						
Success	89%	0%	90%	0%	62%	0%
Non-Success	0%	0%	0%	0%	12%	0%
Withdrawal	11%	0%	10%	0%	26%	0%
Total Percent	100%	0%	100%	0%	100%	0%
Total Enrolled	19	0	10	0	42	0

Chabot Success Rates By Ethnicity and Semester Course: ADMJ 55



		Fa 2006	Sp 2007	Fa 2007	Sp 2008	Fa 2008	Sp 2009
African A	merican						
	Success	75%			0%		
	Non-Success	0%	0%		0%		
	Withdrawal	25%			0%		
	Total Percent	100%			0%		
	Total Enrolled	8	0	3	0	19	0
Asian							
	Success	100%			0%		
	Non-Success	0%			0%		
	Withdrawal	0%	0%		0%		
	Total Percent	100%		100%	0%	100%	0%
	Total Enrolled	2	0	2	0	8	0
Filipino							
	Success	100%	0%	100%	0%		
	Non-Success	0%	0%	0%	0%	33%	0%
	Withdrawal	0%	0%	0%	0%	0%	0%
	Total Percent	100%	0%	100%	0%	100%	0%
	Total Enrolled	2	0	1	0	3	0
Latino							
	Success	100%	0%	67%	0%	65%	0%
	Non-Success	0%	0%	11%	0%	13%	0%
	Withdrawal	0%	0%	22%	0%	22%	0%
	Total Percent	100%	0%	100%	0%	100%	0%
	Total Enrolled	5	0	9	0	23	0
Middle E	astern						
	Success	0%	0%	0%	0%	0%	0%
	Non-Success	0%	0%	0%	0%	0%	0%
	Withdrawal	0%	0%	0%	0%	0%	0%
	Total Percent	0%	0%	0%	0%	0%	0%
	Total Enrolled	0	0	0	0	0	0
Native Ar	merican						
	Success	0%	0%	100%	0%	100%	0%
	Non-Success	0%	0%	0%	0%	0%	0%
	Withdrawal	0%	0%	0%	0%	0%	0%

	Total Percent	0%	0%	100%	0%	100%	0%
	Total Enrolled	0	0	1	0	2	0
Pacific Is	slander						
	Success	0%	0%	100%	0%	100%	0%
	Non-Success	0%	0%	0%	0%	0%	0%
	Withdrawal	0%	0%	0%	0%	0%	0%
	Total Percent	0%	0%	100%	0%	100%	0%
	Total Enrolled	0	0	1	0	1	0
White							
White	Success	86%	0%	86%	0%	69%	0%
White	Success Non-Success	86% 14%	0% 0%	86% 14%	0% 0%	69% 0%	0% 0%
White							
White	Non-Success	14%	0%	14%	0%	0%	0%