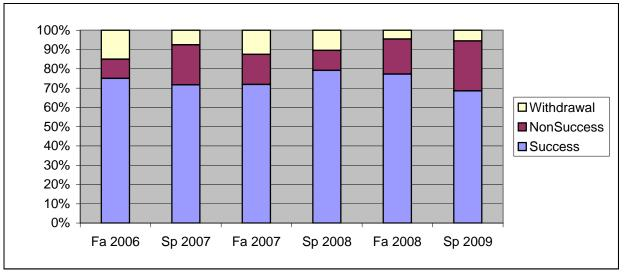
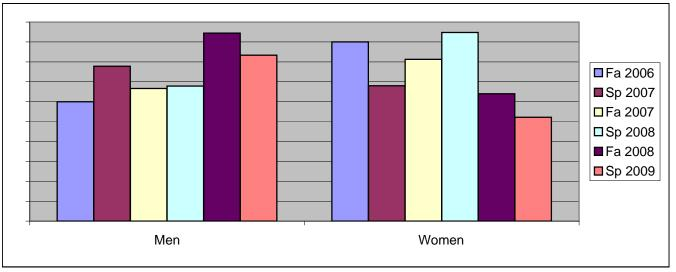
Chabot Success, Non-Success, and Withdrawal Rates By Semester Course: ADMJ 70



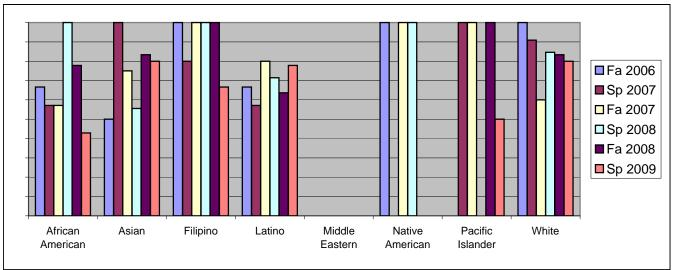
	Fa 2006	Sp 2007	Fa 2007	Sp 2008	Fa 2008	Sp 2009
Success	75%	72%	72%	79%	77%	69%
Non-Success	10%	21%	16%	10%	18%	26%
Withdrawal	15%	8%	13%	10%	5%	6%
Total Percent	100%	100%	100%	100%	100%	100%
Total Enrolled	20	53	32	48	44	54

Chabot Success Rates By Gender and Semester Course: ADMJ 70



	Fa 2006	Sp 2007	Fa 2007	Sp 2008	Fa 2008	Sp 2009
Men						
Success	60%	78%	67%	68%	94%	83%
Non-Success	20%	15%	27%	18%	6%	10%
Withdrawal	20%	7%	7%	14%	0%	7%
Total Percent	100%	100%	100%	100%	100%	100%
Total Enrolled	10	27	15	28	18	30
Women						
Success	90%	68%	81%	95%	64%	52%
Non-Success	0%	24%	6%	0%	28%	43%
Withdrawal	10%	8%	13%	5%	8%	4%
Total Percent	100%	100%	100%	100%	100%	100%
Total Enrolled	10	25	16	19	25	23

Chabot Success Rates By Ethnicity and Semester Course: ADMJ 70



		Fa 2006	Sp 2007	Fa 2007	Sp 2008	Fa 2008	Sp 2009		
African American									
	Success	67%							
	Non-Success	0%	43%						
	Withdrawal	33%	0%		0%				
	Total Percent	100%							
	Total Enrolled	3	14	7	6	9	14		
Asian									
	Success	50%							
	Non-Success	50%			44%				
	Withdrawal	0%	0%		0%		0%		
	Total Percent	100%					100%		
	Total Enrolled	2	5	4	9	6	5		
Filipino									
	Success	100%	80%						
	Non-Success	0%	0%						
	Withdrawal	0%	20%	0%	0%	0%	0%		
	Total Percent	100%	100%	100%	100%	100%	100%		
	Total Enrolled	1	5	2	3	1	3		
Latino									
	Success	67%	57%	80%	71%	64%	78%		
	Non-Success	0%	29%	10%	14%	18%	22%		
	Withdrawal	33%	14%	10%	14%	18%	0%		
	Total Percent	100%	100%	100%	100%	100%	100%		
	Total Enrolled	6	14	10	7	11	9		
Middle Eastern									
	Success	0%	0%	0%	0%	0%	0%		
	Non-Success	0%	0%	0%	0%	0%	0%		
	Withdrawal	0%	0%	0%	0%	0%	0%		
	Total Percent	0%	0%	0%	0%	0%	0%		
	Total Enrolled	0	0	0	0	0	0		
Native American									
	Success	100%	0%	100%	100%	0%	0%		
	Non-Success	0%	0%	0%	0%	0%	0%		
	Withdrawal	0%	0%	0%	0%	0%	0%		

	Total Percent	100%	0%	100%	100%	0%	0%
	Total Enrolled	1	0	1	2	0	0
Pacific Is	slander						
	Success	0%	100%	100%	0%	100%	50%
	Non-Success	0%	0%	0%	0%	0%	0%
	Withdrawal	0%	0%	0%	100%	0%	50%
	Total Percent	0%	100%	100%	100%	100%	100%
	Total Enrolled	0	2	1	1	4	4
White							
	Success	100%	91%	60%	85%	83%	80%
	Non-Success	0%	0%	20%	0%	17%	20%
	Withdrawal	0%	9%	20%	15%	0%	0%
	Total Percent	100%	100%	100%	100%	100%	100%
	Total Enrolled	6	11	5	13	6	15