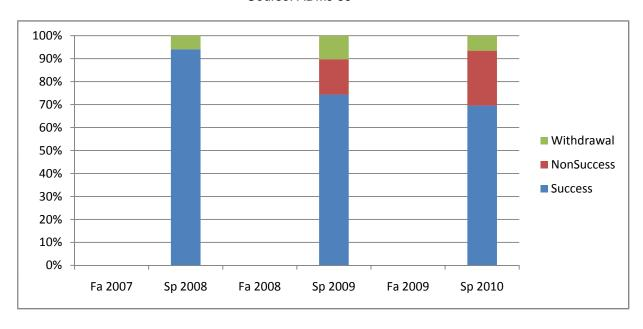
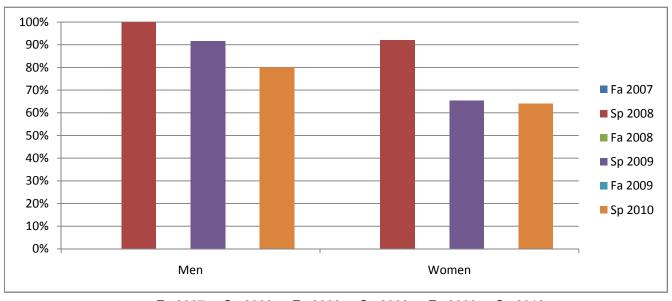
Chabot Success, Non-Success, and Withdrawal Rates By Semester Course: ADMJ 59



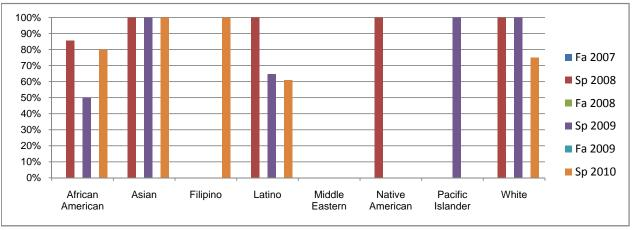
Success	0%	94%	0%	74%	0%	70%
Non-Success	0%	0%	0%	15%	0%	24%
Withdrawal	0%	6%	0%	10%	0%	7%
Total Percent	0%	100%	0%	100%	0%	100%
Total Enrolled	0	34	0	39	0	46

## Chabot Success Rates By Gender and Semester Course: ADMJ 59



	Fa 2007	Sp 2008	Fa 2008	Sp 2009	Fa 2009	Sp 2010
Men						
Success	0%	100%	0%	92%	0%	80%
Non-Success	0%	0%	0%	0%	0%	15%
Withdrawal	0%	0%	0%	8%	0%	5%
Total Percent	0%	100%	0%	100%	0%	100%
Total Enrolled	0	9	0	12	0	20
Women						
Success	0%	92%	0%	65%	0%	64%
Non-Success	0%	0%	0%	23%	0%	28%
Withdrawal	0%	8%	0%	12%	0%	8%
Total Percent	0%	100%	0%	100%	0%	100%
Total Enrolled	0	25	0	26	0	25

## Chabot Success Rates By Ethnicity and Semester Course: ADMJ 59



		Fa 2007	Sp 2008	Fa 2008	Sp 2009	Fa 2009	Sp 2010
African Am							
	Success	0%	86%	0%	50%	0%	80%
	Non-Success	0%	0%	0%	38%	0%	0%
	Withdrawal	0%	14%	0%	13%	0%	20%
	Total Percent	0%	100%	0%	100%	0%	100%
	Total Enrolled	0	7	0	8	0	5
Asian							
	Success	0%	100%	0%	100%	0%	100%
	Non-Success	0%	0%	0%	0%	0%	0%
	Withdrawal	0%	0%	0%	0%	0%	0%
	Total Percent	0%	100%	0%	100%	0%	100%
	Total Enrolled	0	5	0	2	0	6
Filipino							
-	Success	0%	0%	0%	0%	0%	100%
	Non-Success	0%	0%	0%	0%	0%	0%
	Withdrawal	0%	0%	0%	0%	0%	0%
	Total Percent	0%	0%	0%	0%	0%	100%
	Total Enrolled	0	0	0	0	0	2
Latino							
	Success	0%	100%	0%	65%	0%	61%
	Non-Success	0%	0%	0%	18%	0%	39%
	Withdrawal	0%	0%	0%	18%	0%	0%
	Total Percent	0%	100%	0%	100%	0%	100%
	Total Enrolled	0	12	0	17	0	18
Middle East		U	12	Ū	.,	Ū	10
madic Las	Success	0%	0%	0%	0%	0%	0%
	Non-Success	0%	0%	0%	0%	0%	0%
	Withdrawal	0%	0%	0%	0%	0%	0%
	Total Percent	0%	0%	0%	0%	0%	0%
	Total Enrolled	0 %	0%	0 %	0%	0 %	0
Native Ame		U	U	U	U	U	U
Native Affie	Success	0%	100%	0%	0%	0%	0%
	Non-Success	0%	0%	0%	0%	0%	0%
	Withdrawal	0%	0%	0%	0%	0%	0%
	Total Percent	0%	100%	0%	0%	0%	0%
D	Total Enrolled	0	1	0	0	0	0
Pacific Islai		00/	00/	00/	4000/	00/	00/
	Success	0%	0%	0%	100%	0%	0%
	Non-Success	0%	0%	0%	0%	0%	0%
	Withdrawal	0%	0%	0%	0%	0%	0%
	Total Percent	0%	0%	0%	100%	0%	0%
	Total Enrolled	0	0	0	6	0	0
White							
	Success	0%	100%	0%	100%	0%	75%
	Non-Success	0%	0%	0%	0%	0%	8%
	Withdrawal	0%	0%	0%	0%	0%	17%
	Total Percent	0%	100%	0%	100%	0%	100%
	Total Enrolled	0	5	0	3	0	12