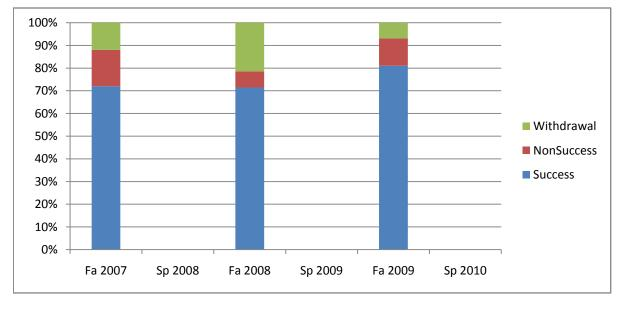
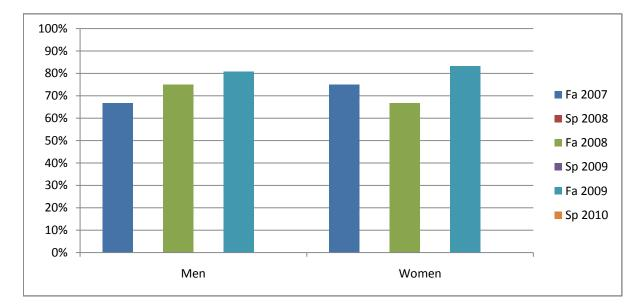
Chabot Success, Non-Success, and Withdrawal Rates By Semester Course: ADMJ 69

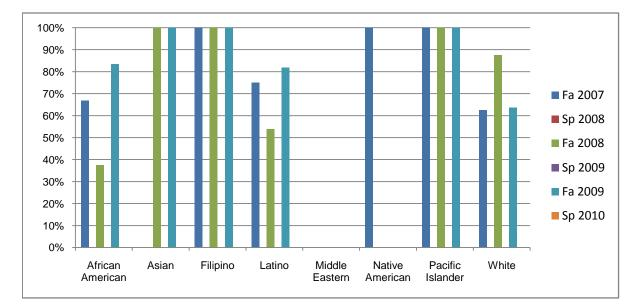


	Fa 2007	Sp 2008	Fa 2008	Sp 2009	Fa 2009	Sp 2010
Success	72%	0%	71%	0%	81%	0%
Non-Success	16%	0%	7%	0%	12%	0%
Withdrawal	12%	0%	21%	0%	7%	0%
Total Percent	100%	0%	100%	0%	100%	0%
Total Enrolled	25	0	42	0	58	0



## Chabot Success Rates By Gender and Semester Course: ADMJ 69

	Fa 2007	Sp 2008	Fa 2008	Sp 2009	Fa 2009	Sp 2010
Men						
Success	67%	0%	75%	0%	81%	0%
Non-Success	22%	0%	6%	0%	15%	0%
Withdrawal	11%	0%	19%	0%	4%	0%
Total Percent	100%	0%	100%	0%	100%	0%
Total Enrolled	9	0	16	0	26	0
Women						
Success	75%	0%	67%	0%	83%	0%
Non-Success	13%	0%	8%	0%	10%	0%
Withdrawal	13%	0%	25%	0%	7%	0%
Total Percent	100%	0%	100%	0%	100%	0%
Total Enrolled	16	0	24	0	30	0



## Chabot Success Rates By Ethnicity and Semester Course: ADMJ 69

	Fa 2007	Sp 2008	Fa 2008	Sp 2009	Fa 2009	Sp 2010	
African American							
Success	67%	6 0%	38%	0%	83%	0%	
Non-Succe	ess 33%	6 0%	25%	0%	17%	0%	
Withdrawa	l 0%	6 0%	38%	0%	0%	0%	
Total Perce	ent 100%	6 0%	100%	0%	100%	0%	
Total Enrol	lled	30	8	0	12	0	
Asian							
Success	0%	6 0%	100%	0%	100%	0%	
Non-Succe	ess 0%	6 0%	0%	0%	0%	0%	
Withdrawa	l 0%	6 0%	0%	0%	0%	0%	
Total Perce	ent 0%	6 0%	100%	0%	100%	0%	
Total Enrol	lled	0 0	2	0	4	0	
Filipino							
Success	100%	6 0%	100%	0%	100%	0%	
Non-Succe	ess 0%	6 0%	0%	0%	0%	0%	
Withdrawa	l 0%	6 0%	0%	0%	0%	0%	
Total Perce	ent 100%	6 0%	100%	0%	100%	0%	
Total Enrol	lled	20	3	0	3	0	
Latino							
Success	75%	6 0%	54%	0%	82%	0%	
Non-Succe	ess 25%	6 0%	8%	0%	9%	0%	
Withdrawa	l 0%	6 0%	38%	0%	9%	0%	
Total Perce	ent 100%	6 0%	100%	0%	100%	0%	
Total Enrol	lled	B 0	13	0	22	0	
Middle Eastern							
Success	0%	6 0%	0%	0%	0%	0%	
Non-Succe	ess 0%	6 0%	0%	0%	0%	0%	
Withdrawa	l 0%	6 0%	0%	0%	0%	0%	

	Total Percent	0%	0%	0%	0%	0%	0%
	Total Enrolled	0	0	0	0	0	0
Native A	merican						
	Success	100%	0%	0%	0%	0%	0%
	Non-Success	0%	0%	0%	0%	0%	0%
	Withdrawal	0%	0%	0%	0%	0%	0%
	Total Percent	100%	0%	0%	0%	0%	0%
	Total Enrolled	1	0	0	0	0	0
Pacific Is	slander						
	Success	100%	0%	100%	0%	100%	0%
	Non-Success	0%	0%	0%	0%	0%	0%
	Withdrawal	0%	0%	0%	0%	0%	0%
	Total Percent	100%	0%	100%	0%	100%	0%
	Total Enrolled	1	0	2	0	1	0
White							
	Success	63%	0%	88%	0%	64%	0%
	Non-Success	13%	0%	0%	0%	27%	0%
	Withdrawal	25%	0%	13%	0%	9%	0%
	Total Percent	100%	0%	100%	0%	100%	0%
	Total Enrolled	8	0	8	0	11	0