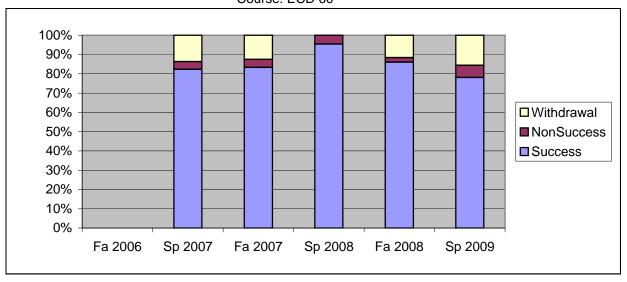
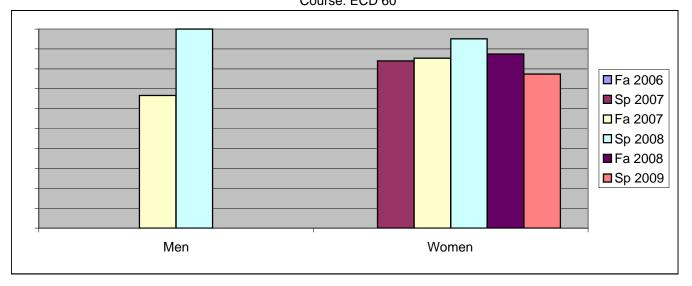
Chabot Success, Non-Success, and Withdrawal Rates By Semester Course: ECD 60



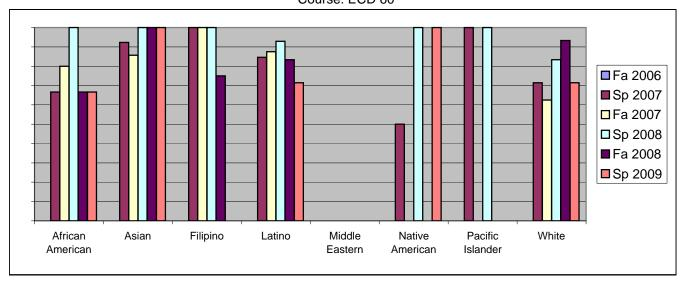
	Fa 2006	Sp 2007	Fa 2007	Sp 2008	Fa 2008	Sp 2009
Success	0%	82%	83%	95%	86%	78%
Non-Success	0%	4%	4%	5%	2%	6%
Withdrawal	0%	14%	13%	0%	12%	16%
Total Percent	0%	100%	100%	100%	100%	100%
Total Enrolled	0	51	48	44	43	32

Chabot Success Rates By Gender and Semester Course: ECD 60



	Fa 2006	Sp 2007	Fa 2007	Sp 2008	Fa 2008	Sp 2009
Men		•		·		•
Success	0%	0%	67%	100%	0%	0%
Non-Success	0%	0%	0%	0%	100%	0%
Withdrawal	0%	100%	33%	0%	0%	0%
Total Percent	0%	100%	100%	100%	100%	0%
Total Enrolled	0	1	6	1	1	0
Women						
Success	0%	84%	85%	95%	88%	77%
Non-Success	0%	4%	5%	5%	0%	6%
Withdrawal	0%	12%	10%	0%	13%	16%
Total Percent	0%	100%	100%	100%	100%	100%
Total Enrolled	0	50	41	41	40	31

Chabot Success Rates By Ethnicity and Semester Course: ECD 60



		Fa 2006	Sp 2007	Fa 2007	Sp 2008	Fa 2008	Sp 2009
African American							
	Success	0%	67%	80%	100%	67%	67%
	Non-Success	0%	11%	20%	0%	0%	0%
	Withdrawal	0%	22%	0%	0%	33%	33%
	Total Percent	0%	100%	100%	100%	100%	100%
	Total Enrolled	0	9	5	6	3	3
Asian							
	Success	0%	92%	86%	100%	100%	100%
	Non-Success	0%	0%	0%	0%	0%	0%
	Withdrawal	0%	8%	14%	0%	0%	0%
	Total Percent	0%	100%	100%	100%	100%	100%
	Total Enrolled	0	13	7	11	3	7
Filipino							
	Success	0%	100%	100%	100%	75%	0%
	Non-Success	0%	0%	0%	0%	13%	0%
	Withdrawal	0%	0%	0%	0%	13%	0%
	Total Percent	0%	100%	100%	100%	100%	0%
	Total Enrolled	0	1	1	1	8	0
Latino							
	Success	0%	85%	88%	93%	83%	71%
	Non-Success	0%	8%	4%	7%	0%	14%
	Withdrawal	0%	8%	8%	0%	17%	14%
	Total Percent	0%	100%	100%	100%	100%	100%
	Total Enrolled	0	13	24	14	12	14
Middle Eastern							
	Success	0%	0%	0%	0%	0%	0%
	Non-Success	0%	0%	0%	0%	0%	0%
	Withdrawal	0%	0%	0%	0%	0%	0%
	Total Percent	0%	0%	0%	0%	0%	0%
	Total Enrolled	0	0	0	0	0	0
Native American							
	Success	0%	50%				100%
	Non-Success	0%	0%				0%
	Withdrawal	0%	50%	0%	0%	0%	0%

	Total Percent	0%	100%	0%	100%	0%	100%
	Total Enrolled	0	2	0	1	0	1
Pacific Is	lander						
	Success	0%	100%	0%	100%	0%	0%
	Non-Success	0%	0%	0%	0%	0%	0%
	Withdrawal	0%	0%	0%	0%	0%	0%
	Total Percent	0%	100%	0%	100%	0%	0%
	Total Enrolled	0	2	0	2	0	0
White							
	Success	0%	71%	63%	83%	93%	71%
	Non-Success	0%	0%	0%	17%	0%	0%
	Withdrawal	0%	29%	38%	0%	7%	29%
	Total Percent	0%	100%	100%	100%	100%	100%
	Total Enrolled	0	7	8	6	15	7