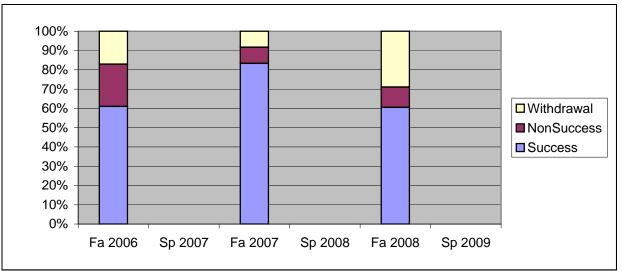
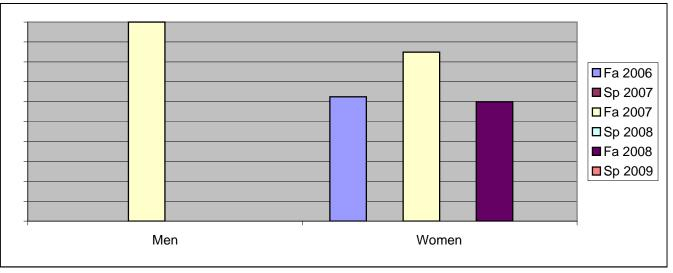
Chabot Success, Non-Success, and Withdrawal Rates By Semester Course: ECD 67



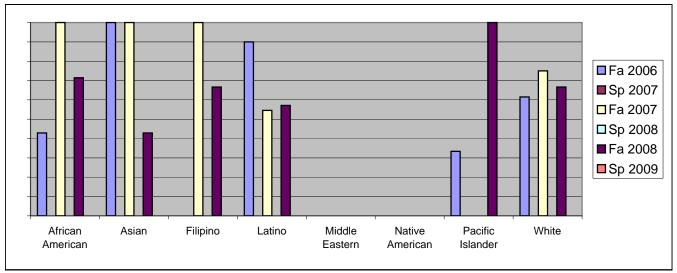
	Fa 2006	Sp 2007	Fa 2007	Sp 2008	Fa 2008	Sp 2009
Success	61%	0%	83%	0%	61%	0%
Non-Success	22%	0%	8%	0%	11%	0%
Withdrawal	17%	0%	8%	0%	29%	0%
Total Percent	100%	0%	100%	0%	100%	0%
Total Enrolled	41	0	36	0	38	0

## Chabot Success Rates By Gender and Semester Course: ECD 67



	Fa 2006	Sp 2007	Fa 2007	Sp 2008	Fa 2008	Sp 2009
Men						
Success	0%	0%	100%	0%	0%	0%
Non-Success	0%	0%	0%	0%	0%	0%
Withdrawal	0%	0%	0%	0%	100%	0%
Total Percent	0%	0%	100%	0%	100%	0%
Total Enrolled	0	0	1	0	1	0
Women						
Success	63%	0%	85%	0%	60%	0%
Non-Success	20%	0%	6%	0%	11%	0%
Withdrawal	18%	0%	9%	0%	29%	0%
Total Percent	100%	0%	100%	0%	100%	0%
Total Enrolled	40	0	33	0	35	0

Chabot Success Rates By Ethnicity and Semester Course: ECD 67



		Fa 2006	Sp 2007	Fa 2007	Sp 2008	Fa 2008	Sp 2009	
African American								
	Success	43%	0%				0%	
	Non-Success	14%	0%			14%	0%	
	Withdrawal	43%	0%				0%	
	Total Percent	100%	0%		0%	100%	0%	
	Total Enrolled	7	0	4	0	7	0	
Asian								
	Success	100%	0%	100%	0%	43%	0%	
	Non-Success	0%	0%	0%	0%	14%	0%	
	Withdrawal	0%	0%	0%	0%	43%	0%	
	Total Percent	100%	0%	100%	0%	100%	0%	
	Total Enrolled	3	0	6	0	7	0	
Filipino								
	Success	0%	0%	100%	0%	67%	0%	
	Non-Success	100%	0%	0%	0%	33%	0%	
	Withdrawal	0%	0%	0%	0%	0%	0%	
	Total Percent	100%	0%	100%	0%	100%	0%	
	Total Enrolled	2	0	5	0	3	0	
Latino								
	Success	90%	0%	55%	0%	57%	0%	
	Non-Success	10%	0%	18%	0%	7%	0%	
	Withdrawal	0%	0%	27%	0%	36%	0%	
	Total Percent	100%	0%	100%	0%	100%	0%	
	Total Enrolled	10	0	11	0	14	0	
Middle Eastern								
	Success	0%	0%	0%	0%	0%	0%	
	Non-Success	0%	0%	0%	0%	0%	0%	
	Withdrawal	0%	0%	0%	0%	0%	0%	
	Total Percent	0%	0%	0%	0%	0%	0%	
	Total Enrolled	0	0	0	0	0	0	
Native American								
	Success	0%	0%	0%	0%	0%	0%	
	Non-Success	0%	0%			0%	0%	
	Withdrawal	0%	0%		0%	0%	0%	
		- / -						

	Total Percent	0%	0%	0%	0%	0%	0%
	Total Enrolled	0	0	0	0	0	0
Pacific Is	slander						
	Success	33%	0%	0%	0%	100%	0%
	Non-Success	67%	0%	0%	0%	0%	0%
	Withdrawal	0%	0%	0%	0%	0%	0%
	Total Percent	100%	0%	0%	0%	100%	0%
	Total Enrolled	3	0	0	0	1	0
White							
	Success	62%	0%	75%	0%	67%	0%
	Non-Success	15%	0%	25%	0%	0%	0%
	Withdrawal	23%	0%	0%	0%	33%	0%
	Total Percent	100%	0%	100%	0%	100%	0%
	Total Enrolled	13	0	4	0	3	0