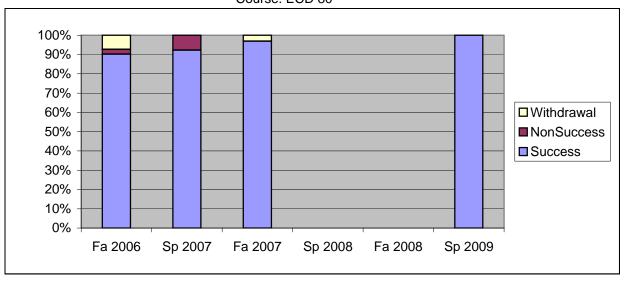
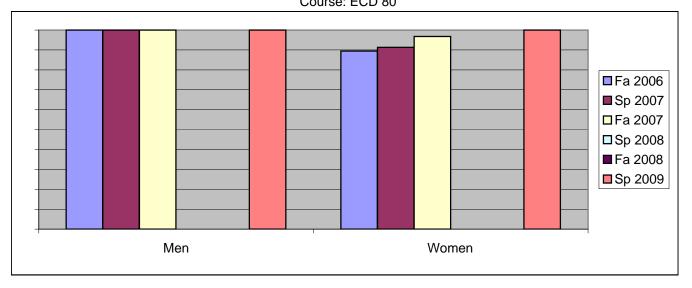
Chabot Success, Non-Success, and Withdrawal Rates By Semester Course: ECD 80



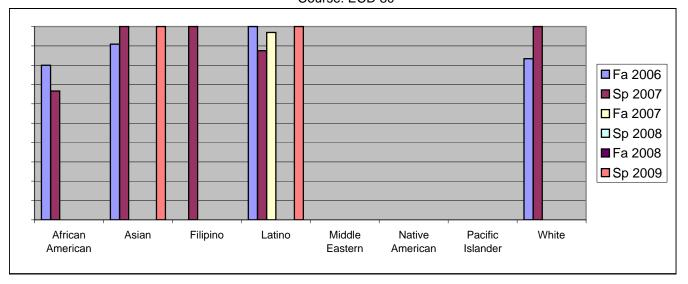
	Fa 2006	Sp 2007	Fa 2007	Sp 2008	Fa 2008	Sp 2009
Success	90%	92%	97%	0%	0%	100%
Non-Success	2%	8%	0%	0%	0%	0%
Withdrawal	7%	0%	3%	0%	0%	0%
Total Percent	100%	100%	100%	0%	0%	100%
Total Enrolled	41	26	33	0	0	38

Chabot Success Rates By Gender and Semester Course: ECD 80



	Fa 2006	Sp 2007	Fa 2007	Sp 2008	Fa 2008	Sp 2009
Men		•		·		
Success	100%	100%	100%	0%	0%	100%
Non-Success	0%	0%	0%	0%	0%	0%
Withdrawal	0%	0%	0%	0%	0%	0%
Total Percent	100%	100%	100%	0%	0%	100%
Total Enrolled	1	2	1	0	0	1
Women						
Success	89%	91%	97%	0%	0%	100%
Non-Success	3%	9%	0%	0%	0%	0%
Withdrawal	8%	0%	3%	0%	0%	0%
Total Percent	100%	100%	100%	0%	0%	100%
Total Enrolled	38	23	31	0	0	35

Chabot Success Rates By Ethnicity and Semester Course: ECD 80



		Fa 2006	Sp 2007	Fa 2007	Sp 2008	Fa 2008	Sp 2009
African A							
	Success	80%	67%		0%		
	Non-Success	20%	33%		0%	0%	
	Withdrawal	0%	0%		0%	0%	
	Total Percent	100%	100%		0%	0%	0%
	Total Enrolled	5	3	0	0	0	0
Asian							
	Success	91%	100%		0%		
	Non-Success	0%	0%		0%		
	Withdrawal	9%	0%		0%	0%	
	Total Percent	100%	100%	0%	0%	0%	100%
	Total Enrolled	11	8	0	0	0	1
Filipino							
	Success	0%	100%	0%	0%	0%	0%
	Non-Success	0%	0%	0%	0%	0%	0%
	Withdrawal	0%	0%	0%	0%	0%	0%
	Total Percent	0%	100%	0%	0%	0%	0%
	Total Enrolled	0	1	0	0	0	0
Latino							
	Success	100%	88%	97%	0%	0%	100%
	Non-Success	0%	13%	0%	0%	0%	0%
	Withdrawal	0%	0%	3%	0%	0%	0%
	Total Percent	100%	100%	100%	0%	0%	100%
	Total Enrolled	12	8	33	0	0	37
Middle E	astern						
	Success	0%	0%	0%	0%	0%	0%
	Non-Success	0%	0%	0%	0%	0%	0%
	Withdrawal	0%	0%	0%	0%	0%	0%
	Total Percent	0%	0%	0%	0%	0%	0%
	Total Enrolled	0	0	0	0	0	0
Native Ar	merican						
	Success	0%	0%	0%	0%	0%	0%
	Non-Success	0%	0%	0%	0%	0%	0%
	Withdrawal	0%	0%	0%	0%	0%	0%

	Total Percent	0%	0%	0%	0%	0%	0%
	Total Enrolled	0	0	0	0	0	0
Pacific Is	slander						
	Success	0%	0%	0%	0%	0%	0%
	Non-Success	0%	0%	0%	0%	0%	0%
	Withdrawal	0%	0%	0%	0%	0%	0%
	Total Percent	0%	0%	0%	0%	0%	0%
	Total Enrolled	0	0	0	0	0	0
White	Total Enrolled	0	0	0	0	0	0
White	Total Enrolled Success	<b>0</b> 83%	<b>0</b> 100%	<b>0</b> 0%	<b>0</b> 0%	<b>0</b> 0%	<b>0</b>
White	_	_	-		-		-
White	Success	83%	100%	0%	0%	0%	0%
White	Success Non-Success	83% 0%	100% 0%	0% 0%	0% 0%	0% 0%	0% 0%