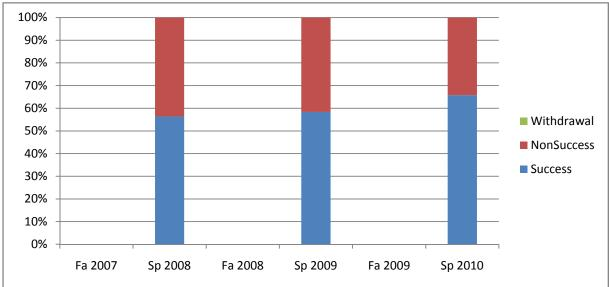
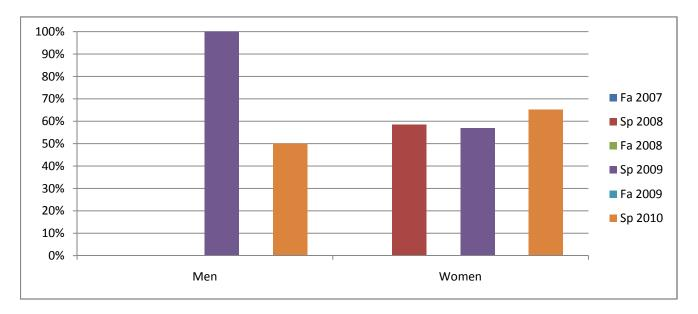
Chabot Success, Non-Success, and Withdrawal Rates By Semester Course: ECD 150C



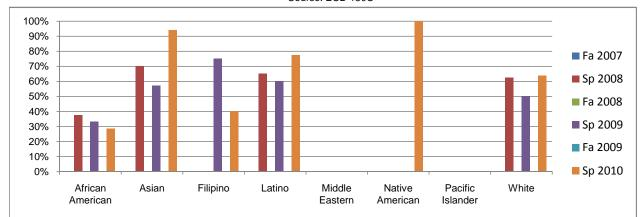
	Fa 2007	Sp 2008	Fa 2008	Sp 2009	Fa 2009	Sp 2010
Success	0%	56%	0%	58%	0%	66%
Non-Success	0%	44%	0%	42%	0%	34%
Withdrawal	0%	0%	0%	0%	0%	0%
Total Percent	0%	100%	0%	100%	0%	100%
Total Enrolled	0	55	0	60	0	73

Chabot Success Rates By Gender and Semester Course: ECD 150C



	Fa 2007	Sp 2008	Fa 2008	Sp 2009	Fa 2009	Sp 2010
Men						
Success	0%	0%	0%	100%	0%	50%
Non-Success	0%	100%	0%	0%	0%	50%
Withdrawal	0%	0%	0%	0%	0%	0%
Total Percent	0%	100%	0%	100%	0%	100%
Total Enrolled	0	1	0	1	0	2
Women						
Success	0%	58%	0%	57%	0%	65%
Non-Success	0%	42%	0%	43%	0%	35%
Withdrawal	0%	0%	0%	0%	0%	0%
Total Percent	0%	100%	0%	100%	0%	100%
Total Enrolled	0	53	0	58	0	69

Chabot Success Rates By Ethnicity and Semester Course: ECD 150C



		Fa 2007	Sp 2008	Fa 2008	Sp 2009	Fa 2009	Sp 2010
African Ar							
	Success	0%	38%	0%	33%	0%	29%
	Non-Success	0%	63%	0%	67%	0%	71%
	Withdrawal	0%	0%	0%	0%	0%	0%
	Total Percent	0%	100%	0%	100%	0%	100%
	Total Enrolled	0	8	0	6	0	14
Asian							
	Success	0%	70%	0%	57%	0%	94%
	Non-Success	0%	30%	0%	43%	0%	6%
	Withdrawal	0%	0%	0%	0%	0%	0%
	Total Percent	0%	100%	0%	100%	0%	100%
	Total Enrolled	0	10	0	14	0	17
Filipino							
	Success	0%	0%	0%	75%	0%	40%
	Non-Success	0%	100%	0%	25%	0%	60%
	Withdrawal	0%	0%	0%	0%	0%	0%
	Total Percent	0%	100%	0%	100%	0%	100%
	Total Enrolled	0	4	0	8	0	5
Latino							
	Success	0%	65%	0%	60%	0%	77%
	Non-Success	0%	35%	0%	40%	0%	23%
	Withdrawal	0%	0%	0%	0%	0%	0%
	Total Percent	0%	100%	0%	100%	0%	100%
	Total Enrolled	0	23	0	20	0	22
Middle Ea		· ·	20	· ·		•	
	Success	0%	0%	0%	0%	0%	0%
	Non-Success	0%	0%	0%	0%	0%	0%
	Withdrawal	0%	0%	0%	0%	0%	0%
	Total Percent	0%	0%	0%	0%	0%	0%
	Total Enrolled	0 /8	0 /8	0 /8	0 /8	0 /8	0 /8
Native Am		U	U	U	U	U	U
Native An	Success	0%	0%	0%	0%	0%	100%
	Non-Success	0%	0%	0%	0%	0%	
							0%
	Withdrawal	0%	0%	0%	0%	0%	0%
	Total Percent	0%	0%	0%	0%	0%	100%
- ·/· · ·	Total Enrolled	0	0	0	0	0	1
Pacific Isl			201	a a/	a a/	2 2/	
	Success	0%	0%	0%	0%	0%	0%
	Non-Success	0%	0%	0%	0%	0%	0%
	Withdrawal	0%	0%	0%	0%	0%	0%
	Total Percent	0%	0%	0%	0%	0%	0%
	Total Enrolled	0	0	0	0	0	0
White							
	Success	0%	63%	0%	50%	0%	64%
	Non-Success	0%	38%	0%	50%	0%	36%
	Withdrawal	0%	0%	0%	0%	0%	0%
	Total Percent	0%	100%	0%	100%	0%	100%
	Total Enrolled	0	8	0	10	0	11