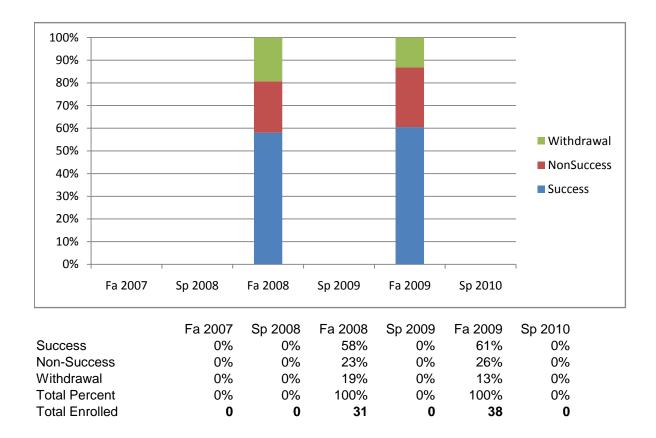
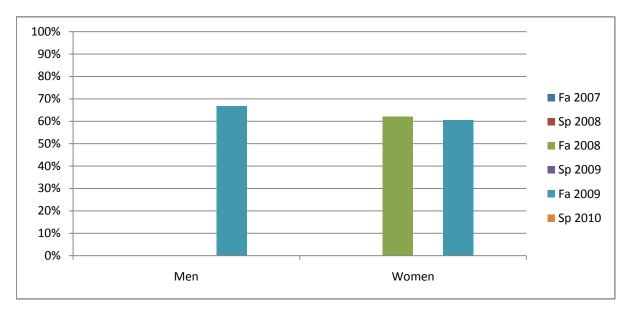
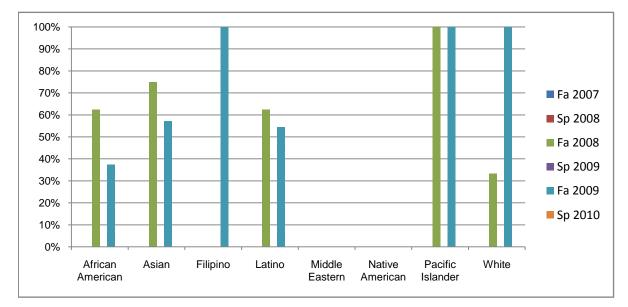
Chabot Success, Non-Success, and Withdrawal Rates By Semester Course: ECD 40





## Chabot Success Rates By Gender and Semester Course: ECD 40

	Fa 2007	Sp 2008	Fa 2008	Sp 2009	Fa 2009	Sp 2010
Men						
Success	0%	0%	0%	0%	67%	0%
Non-Success	0%	0%	50%	0%	33%	0%
Withdrawal	0%	0%	50%	0%	0%	0%
Total Percent	0%	0%	100%	0%	100%	0%
Total Enrolled	0	0	2	0	3	0
Women						
Success	0%	0%	62%	0%	61%	0%
Non-Success	0%	0%	21%	0%	24%	0%
Withdrawal	0%	0%	17%	0%	15%	0%
Total Percent	0%	0%	100%	0%	100%	0%
Total Enrolled	0	0	29	0	33	0



## Chabot Success Rates By Ethnicity and Semester Course: ECD 40

		Fa 2007	Sp 2008	Fa 2008	Sp 2009	Fa 2009	Sp 2010
African American							
	Success	0%	0%	63%	0%	38%	0%
	Non-Success	0%	0%	25%	0%	38%	0%
	Withdrawal	0%	0%	13%	0%	25%	0%
	Total Percent	0%	0%	100%	0%	100%	0%
	Total Enrolled	0	0	8	0	8	0
Asian							
	Success	0%	0%	75%	0%	57%	0%
	Non-Success	0%	0%	25%	0%	29%	0%
	Withdrawal	0%	0%	0%	0%	14%	0%
	Total Percent	0%	0%	100%	0%	100%	0%
	Total Enrolled	0	0	4	0	7	0
Filipino							
-	Success	0%	0%	0%	0%	100%	0%
	Non-Success	0%	0%	0%	0%	0%	0%
	Withdrawal	0%	0%	0%	0%	0%	0%
	Total Percent	0%	0%	0%	0%	100%	0%
	Total Enrolled	0	0	0	0	2	0
Latino							
	Success	0%	0%	63%	0%	55%	0%
	Non-Success	0%	0%	25%	0%	45%	0%
	Withdrawal	0%	0%	13%	0%	0%	0%
	Total Percent	0%	0%	100%	0%	100%	0%
	Total Enrolled	0	0	8	0	11	0
Middle Ea	astern						
	Success	0%	0%	0%	0%	0%	0%
	Non-Success	0%	0%	0%	0%	0%	0%
	Withdrawal	0%	0%	0%	0%	100%	0%

	Total Percent	0%	0%	0%	0%	100%	0%
	Total Enrolled	0	0	0	0	1	0
Native A	merican						
	Success	0%	0%	0%	0%	0%	0%
	Non-Success	0%	0%	0%	0%	0%	0%
	Withdrawal	0%	0%	0%	0%	0%	0%
	Total Percent	0%	0%	0%	0%	0%	0%
	Total Enrolled	0	0	0	0	0	0
Pacific Is	slander						
	Success	0%	0%	100%	0%	100%	0%
	Non-Success	0%	0%	0%	0%	0%	0%
	Withdrawal	0%	0%	0%	0%	0%	0%
	Total Percent	0%	0%	100%	0%	100%	0%
	Total Enrolled	0	0	1	0	1	0
White							
	Success	0%	0%	33%	0%	100%	0%
	Non-Success	0%	0%	22%	0%	0%	0%
	Withdrawal	0%	0%	44%	0%	0%	0%
	Total Percent	0%	0%	100%	0%	100%	0%
	Total Enrolled	0	0	9	0	7	0