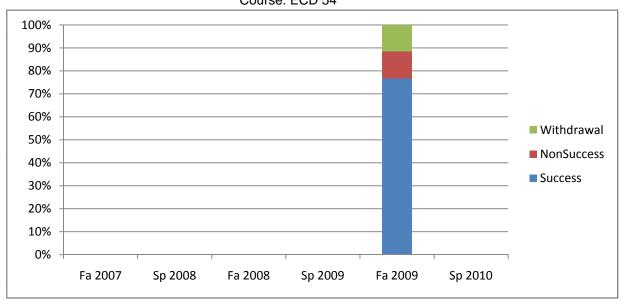
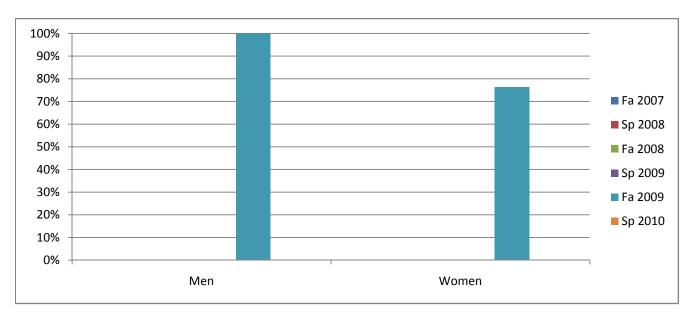
Chabot Success, Non-Success, and Withdrawal Rates By Semester Course: ECD 54



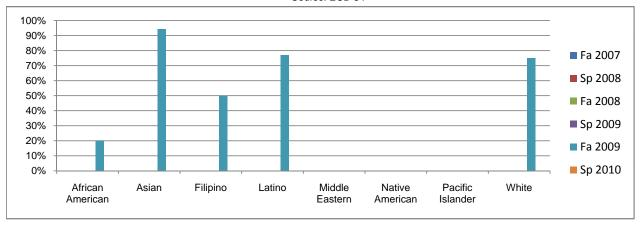
	Fa 2007	Sp 2008	Fa 2008	Sp 2009	Fa 2009	Sp 2010
Success	0%	0%	0%	0%	77%	0%
Non-Success	0%	0%	0%	0%	12%	0%
Withdrawal	0%	0%	0%	0%	12%	0%
Total Percent	0%	0%	0%	0%	100%	0%
Total Enrolled	0	0	0	0	43	0

Chabot Success Rates By Gender and Semester Course: ECD 54



	Fa 2007	Sp 2008	Fa 2008	Sp 2009	Fa 2009	Sp 2010
Men						
Success	0%	0%	0%	0%	100%	0%
Non-Success	0%	0%	0%	0%	0%	0%
Withdrawal	0%	0%	0%	0%	0%	0%
Total Percent	0%	0%	0%	0%	100%	0%
Total Enrolled	0	0	0	0	2	0
Women						
Success	0%	0%	0%	0%	76%	0%
Non-Success	0%	0%	0%	0%	13%	0%
Withdrawal	0%	0%	0%	0%	11%	0%
Total Percent	0%	0%	0%	0%	100%	0%
Total Enrolled	0	0	0	0	38	0

Chabot Success Rates By Ethnicity and Semester Course: ECD 54



		Fa 2007	Sp 2008	Fa 2008	Sp 2009	Fa 2009	Sp 2010
African Ar	merican						
	Success	0%	0%	0%	0%	20%	0%
	Non-Success	0%	0%	0%	0%	60%	0%
	Withdrawal	0%	0%	0%	0%	20%	0%
	Total Percent	0%	0%	0%	0%	100%	0%
	Total Enrolled	0	0	0	0	5	0
Asian							
	Success	0%	0%	0%	0%	94%	0%
	Non-Success	0%	0%	0%	0%	6%	0%
	Withdrawal	0%	0%	0%	0%	0%	0%
	Total Percent	0%	0%	0%	0%	100%	0%
	Total Enrolled	0	0	0	0	17	0
Filipino		-	-				-
	Success	0%	0%	0%	0%	50%	0%
	Non-Success	0%	0%	0%	0%	0%	0%
	Withdrawal	0%	0%	0%	0%	50%	0%
	Total Percent	0%	0%	0%	0%	100%	0%
	Total Enrolled	0	0	0	0	2	0
Latino	Total Emolica	•	Ū	Ū	·	-	Ū
Latino	Success	0%	0%	0%	0%	77%	0%
	Non-Success	0%	0%	0%	0%	8%	0%
	Withdrawal	0%	0%	0%	0%	15%	0%
	Total Percent	0%	0%	0%	0%	100%	0%
Middle Ea	Total Enrolled	0	0	0	0	13	0
wildule Eas		00/	00/	00/	00/	00/	00/
	Success	0%	0%	0%	0%	0%	0%
	Non-Success	0%	0%	0%	0%	0%	0%
	Withdrawal	0%	0%	0%	0%	0%	0%
	Total Percent	0%	0%	0%	0%	0%	0%
	Total Enrolled	0	0	0	0	0	0
Native Am							
	Success	0%	0%	0%	0%	0%	0%
	Non-Success	0%	0%	0%	0%	0%	0%
	Withdrawal	0%	0%	0%	0%	0%	0%
	Total Percent	0%	0%	0%	0%	0%	0%
	Total Enrolled	0	0	0	0	0	0
Pacific Isla							
	Success	0%	0%	0%	0%	0%	0%
	Non-Success	0%	0%	0%	0%	0%	0%
	Withdrawal	0%	0%	0%	0%	0%	0%
	Total Percent	0%	0%	0%	0%	0%	0%
	Total Enrolled	0	0	0	0	0	0
White							
	Success	0%	0%	0%	0%	75%	0%
	Non-Success	0%	0%	0%	0%	0%	0%
	Withdrawal	0%	0%	0%	0%	25%	0%
	Total Percent	0%	0%	0%	0%	100%	0%