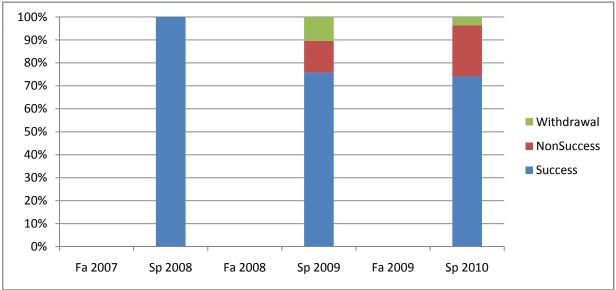
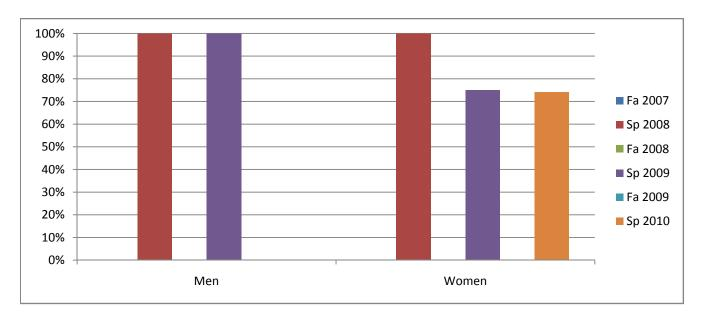
Chabot Success, Non-Success, and Withdrawal Rates By Semester Course: ECD 68



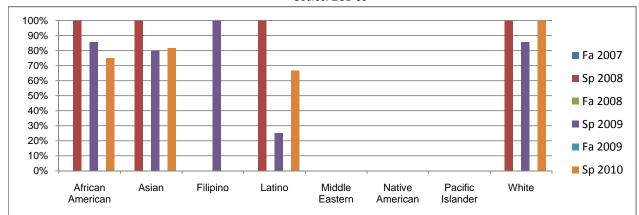
	Fa 2007	Sp 2008	Fa 2008	Sp 2009	Fa 2009	Sp 2010
Success	0%	100%	0%	76%	0%	74%
Non-Success	0%	0%	0%	14%	0%	22%
Withdrawal	0%	0%	0%	10%	0%	4%
Total Percent	0%	100%	0%	100%	0%	100%
Total Enrolled	0	28	0	29	0	27

## Chabot Success Rates By Gender and Semester Course: ECD 68



	Fa 2007	Sp 2008	Fa 2008	Sp 2009	Fa 2009	Sp 2010
Men						
Success	0%	100%	0%	100%	0%	0%
Non-Success	0%	0%	0%	0%	0%	0%
Withdrawal	0%	0%	0%	0%	0%	0%
Total Percent	0%	100%	0%	100%	0%	0%
Total Enrolled	0	1	0	1	0	0
Women						
Success	0%	100%	0%	75%	0%	74%
Non-Success	0%	0%	0%	14%	0%	22%
Withdrawal	0%	0%	0%	11%	0%	4%
Total Percent	0%	100%	0%	100%	0%	100%
Total Enrolled	0	27	0	28	0	27

Chabot Success Rates By Ethnicity and Semester Course: ECD 68



		Fa 2007	Sp 2008	Fa 2008	Sp 2009	Fa 2009	Sp 2010
African A	merican						
	Success	0%	100%	0%	86%	0%	75%
	Non-Success	0%	0%	0%	14%	0%	25%
	Withdrawal	0%	0%	0%	0%	0%	0%
	Total Percent	0%	100%	0%	100%	0%	100%
	Total Enrolled	0	4	0	7	0	4
Asian							
	Success	0%	100%	0%	80%	0%	82%
	Non-Success	0%	0%	0%	20%	0%	18%
	Withdrawal	0%	0%	0%	0%	0%	0%
	Total Percent	0%	100%	0%	100%	0%	100%
	Total Enrolled	0	6	0	5	0	11
Filipino							
	Success	0%	0%	0%	100%	0%	0%
	Non-Success	0%	0%	0%	0%	0%	100%
	Withdrawal	0%	0%	0%	0%	0%	0%
	Total Percent	0%	0%	0%	100%	0%	100%
	Total Enrolled	0	0	0	1	0	1
Latino							
	Success	0%	100%	0%	25%	0%	67%
	Non-Success	0%	0%	0%	50%	0%	33%
	Withdrawal	0%	0%	0%	25%	0%	0%
	Total Percent	0%	100%	0%	100%	0%	100%
	Total Enrolled	0	13	0	4	0	3
Middle Ea		-				-	
	Success	0%	0%	0%	0%	0%	0%
	Non-Success	0%	0%	0%	0%	0%	0%
	Withdrawal	0%	0%	0%	0%	0%	0%
	Total Percent	0%	0%	0%	0%	0%	0%
	Total Enrolled	0	0	0	0	0	0
Native Am	nerican	-	-			-	-
	Success	0%	0%	0%	0%	0%	0%
	Non-Success	0%	0%	0%	0%	0%	0%
	Withdrawal	0%	0%	0%	0%	0%	0%
	Total Percent	0%	0%	0%	0%	0%	0%
	Total Enrolled	0	0	0	0	0	0
Pacific Isl		·	·	·	·	·	•
	Success	0%	0%	0%	0%	0%	0%
	Non-Success	0%	0%	0%	0%	0%	0%
	Withdrawal	0%	0%	0%	0%	0%	0%
	Total Percent	0%	0%	0%	0%	0%	0%
	Total Enrolled	0	0	0	0	0	0
White		v	v	·	•	•	•
	Success	0%	100%	0%	86%	0%	100%
	Non-Success	0%	0%	0%	0%	0%	0%
	Withdrawal	0%	0%	0%	14%	0%	0%
	Total Percent	0%	100%	0%	14%	0%	100%
	Total Enrolled	0 %	100 % 2	0 %	7 100 7	0 %	6
	TOTAL ETHOLEU	U	2	U	1	U	O