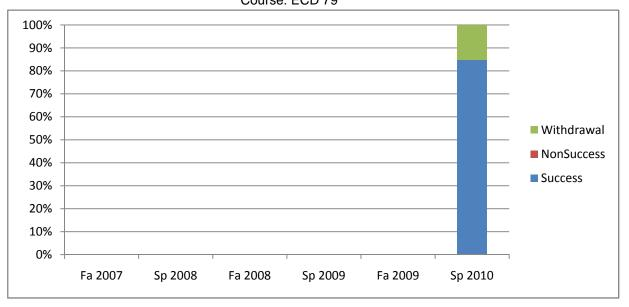
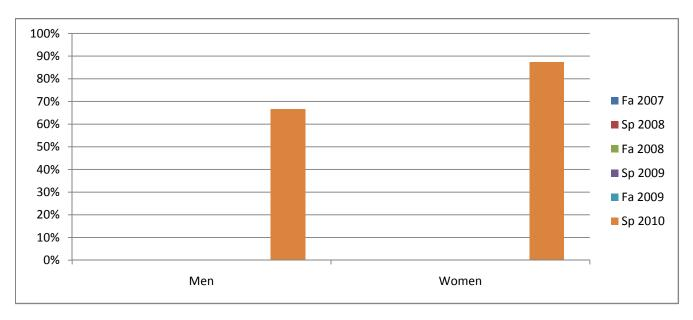
Chabot Success, Non-Success, and Withdrawal Rates By Semester Course: ECD 79



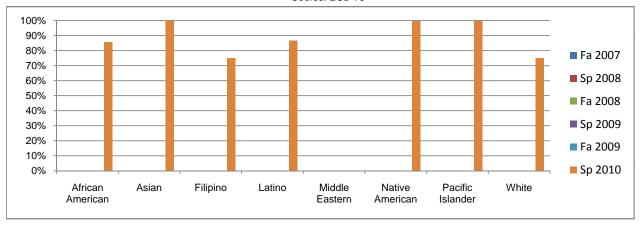
	Fa 2007	Sp 2008	Fa 2008	Sp 2009	Fa 2009	Sp 2010
Success	0%	0%	0%	0%	0%	85%
Non-Success	0%	0%	0%	0%	0%	0%
Withdrawal	0%	0%	0%	0%	0%	15%
Total Percent	0%	0%	0%	0%	0%	100%
Total Enrolled	0	0	0	0	0	46

Chabot Success Rates By Gender and Semester Course: ECD 79



	Fa 2007	Sp 2008	Fa 2008	Sp 2009	Fa 2009	Sp 2010
Men						
Success	0%	0%	0%	0%	0%	67%
Non-Success	0%	0%	0%	0%	0%	0%
Withdrawal	0%	0%	0%	0%	0%	33%
Total Percent	0%	0%	0%	0%	0%	100%
Total Enrolled	0	0	0	0	0	6
Women						
Success	0%	0%	0%	0%	0%	88%
Non-Success	0%	0%	0%	0%	0%	0%
Withdrawal	0%	0%	0%	0%	0%	13%
Total Percent	0%	0%	0%	0%	0%	100%
Total Enrolled	0	0	0	0	0	40

## Chabot Success Rates By Ethnicity and Semester Course: ECD 79



		Fa 2007	Sp 2008	Fa 2008	Sp 2009	Fa 2009	Sp 2010
African A	merican						
	Success	0%	0%	0%	0%	0%	86%
	Non-Success	0%	0%	0%	0%	0%	0%
	Withdrawal	0%	0%	0%	0%	0%	14%
	Total Percent	0%	0%	0%	0%	0%	100%
	Total Enrolled	0	0	0	0	0	7
Asian							
	Success	0%	0%	0%	0%	0%	100%
	Non-Success	0%	0%	0%	0%	0%	0%
	Withdrawal	0%	0%	0%	0%	0%	0%
	Total Percent	0%	0%	0%	0%	0%	100%
	Total Enrolled	0	0	0	0	0	7
Filipino		Ţ	•	•	•	•	•
	Success	0%	0%	0%	0%	0%	75%
	Non-Success	0%	0%	0%	0%	0%	0%
	Withdrawal	0%	0%	0%	0%	0%	25%
	Total Percent	0%	0%	0%	0%	0%	100%
	Total Enrolled	0	0	0	0	0	4
Latino	rotal Emoliod	· ·	ŭ	ŭ	·	ŭ	•
241110	Success	0%	0%	0%	0%	0%	87%
	Non-Success	0%	0%	0%	0%	0%	0%
	Withdrawal	0%	0%	0%	0%	0%	13%
	Total Percent	0%	0%	0%	0%	0%	100%
	Total Enrolled	0 % <b>0</b>	0 %	0 %	0 %	0 %	100 %
Middle Ea		U	U	U	U	U	13
Wildule La	Success	0%	0%	0%	0%	0%	0%
		0%	0%	0%	0%	0%	
	Non-Success						0%
	Withdrawal	0%	0%	0%	0%	0%	0%
	Total Percent	0%	0%	0%	0%	0%	0%
N. 42 . A	Total Enrolled	0	0	0	0	0	0
Native Am		201	00/	201	00/	00/	4000/
	Success	0%	0%	0%	0%	0%	100%
	Non-Success	0%	0%	0%	0%	0%	0%
	Withdrawal	0%	0%	0%	0%	0%	0%
	Total Percent	0%	0%	0%	0%	0%	100%
	Total Enrolled	0	0	0	0	0	1
Pacific Isl							
	Success	0%	0%	0%	0%	0%	100%
	Non-Success	0%	0%	0%	0%	0%	0%
	Withdrawal	0%	0%	0%	0%	0%	0%
	Total Percent	0%	0%	0%	0%	0%	100%
	Total Enrolled	0	0	0	0	0	1
White							
	Success	0%	0%	0%	0%	0%	75%
	Non-Success	0%	0%	0%	0%	0%	0%
	Withdrawal	0%	0%	0%	0%	0%	25%
	Total Percent	0%	0%	0%	0%	0%	100%
	Total Enrolled						