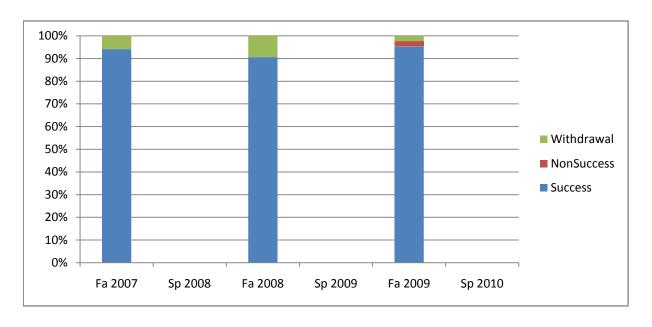
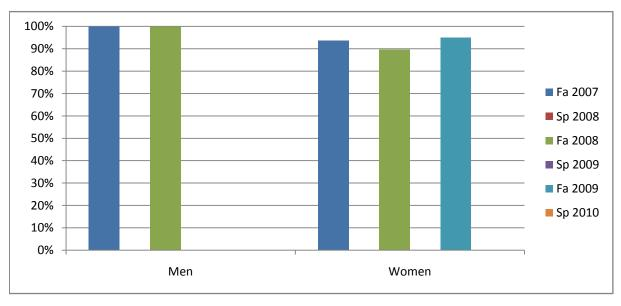
Chabot Success, Non-Success, and Withdrawal Rates By Semester Course: ECD 83



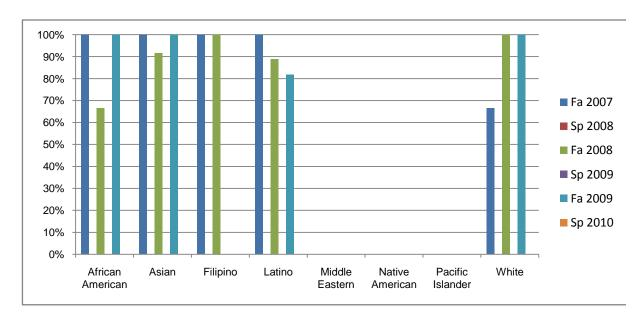
Total Enrolled	17	0	32	0	42	0
Total Percent	100%	0%	100%	0%	100%	0%
Withdrawal	6%	0%	9%	0%	2%	0%
Non-Success	0%	0%	0%	0%	2%	0%
Success	94%	0%	91%	0%	95%	0%
	Fa 2007	Sp 2008	Fa 2008	Sp 2009	Fa 2009	Sp 2010

Chabot Success Rates By Gender and Semester Course: ECD 83



	Fa 2007	Sp 2008	Fa 2008	Sp 2009	Fa 2009	Sp 2010
Men						
Success	100%	0%	100%	0%	0%	0%
Non-Success	0%	0%	0%	0%	0%	0%
Withdrawal	0%	0%	0%	0%	0%	0%
Total Percent	100%	0%	100%	0%	0%	0%
Total Enrolled	1	0	2	0	0	0
Women						
Success	94%	0%	90%	0%	95%	0%
Non-Success	0%	0%	0%	0%	2%	0%
Withdrawal	6%	0%	10%	0%	2%	0%
Total Percent	100%	0%	100%	0%	100%	0%
Total Enrolled	16	0	29	0	41	0

Chabot Success Rates By Ethnicity and Semester Course: ECD 83



		Fa 2007	Sp 2008	Fa 2008	Sp 2009	Fa 2009	Sp 2010
African A	merican						
	Success	100%	0%	67%	0%	100%	0%
	Non-Success	0%	0%	0%	0%	0%	0%
	Withdrawal	0%	0%	33%	0%	0%	0%
	Total Percent	100%	0%	100%	0%	100%	0%
	Total Enrolled	3	0	3	0	3	0
Asian							
	Success	100%	0%	92%	0%	100%	0%
	Non-Success	0%	0%	0%	0%	0%	0%
	Withdrawal	0%	0%	8%	0%	0%	0%
	Total Percent	100%	0%	100%	0%	100%	0%
	Total Enrolled	7	0	12	0	12	0
Filipino							
	Success	100%	0%	100%	0%	0%	0%
	Non-Success	0%	0%	0%	0%	0%	0%
	Withdrawal	0%	0%	0%	0%	0%	0%
	Total Percent	100%	0%	100%	0%	0%	0%
	Total Enrolled	1	0	1	0	0	0
Latino							
	Success	100%	0%	89%	0%	82%	0%
	Non-Success	0%	0%	0%	0%	9%	0%
	Withdrawal	0%	0%	11%	0%	9%	0%
	Total Percent	100%	0%	100%	0%	100%	0%
	Total Enrolled	3	0	9	0	11	0
Middle Ea	astern						
	Success	0%	0%	0%	0%	0%	0%
	Non-Success	0%	0%	0%	0%	0%	0%
	Withdrawal	0%	0%	0%	0%	0%	0%

	Tital Division	00/	00/	00/	00/	00/	00/
	Total Percent	0%	0%	0%	0%	0%	0%
	Total Enrolled	0	0	0	0	0	0
Native A	American						
	Success	0%	0%	0%	0%	0%	0%
	Non-Success	0%	0%	0%	0%	0%	0%
	Withdrawal	0%	0%	0%	0%	0%	0%
	Total Percent	0%	0%	0%	0%	0%	0%
	Total Enrolled	0	0	0	0	0	0
Pacific I	slander						
	Success	0%	0%	0%	0%	0%	0%
	Non-Success	0%	0%	0%	0%	0%	0%
	Withdrawal	0%	0%	0%	0%	0%	0%
	Total Percent	0%	0%	0%	0%	0%	0%
	Total Enrolled	0	0	0	0	0	0
White							
	Success	67%	0%	100%	0%	100%	0%
	Non-Success	0%	0%	0%	0%	0%	0%
	Withdrawal	33%	0%	0%	0%	0%	0%
	Total Percent	100%	0%	100%	0%	100%	0%
	Total Enrolled	3	0	6	0	15	0