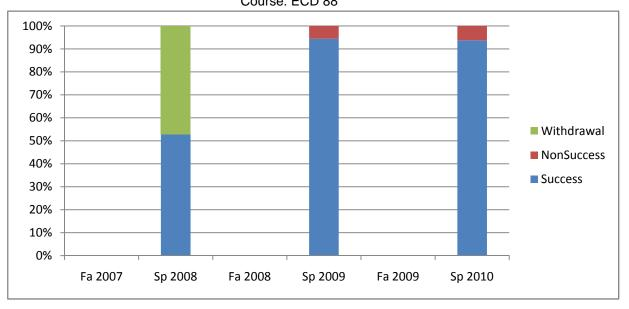
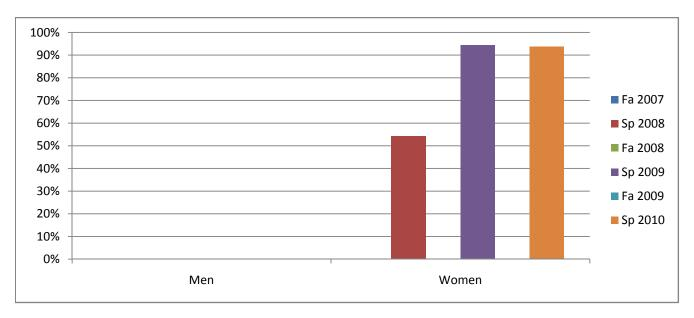
Chabot Success, Non-Success, and Withdrawal Rates By Semester Course: ECD 88



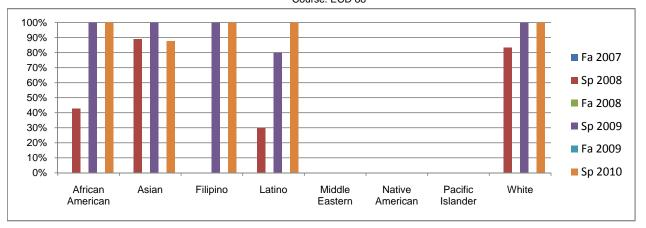
	Fa 2007	Sp 2008	Fa 2008	Sp 2009	Fa 2009	Sp 2010
Success	0%	53%	0%	94%	0%	94%
Non-Success	0%	0%	0%	6%	0%	6%
Withdrawal	0%	47%	0%	0%	0%	0%
Total Percent	0%	100%	0%	100%	0%	100%
Total Enrolled	0	36	0	18	0	16

Chabot Success Rates By Gender and Semester Course: ECD 88



	Fa 2007	Sp 2008	Fa 2008	Sp 2009	Fa 2009	Sp 2010
Men						
Success	0%	0%	0%	0%	0%	0%
Non-Success	0%	0%	0%	0%	0%	0%
Withdrawal	0%	0%	0%	0%	0%	0%
Total Percent	0%	0%	0%	0%	0%	0%
Total Enrolled	0	0	0	0	0	0
Women						
Success	0%	54%	0%	94%	0%	94%
Non-Success	0%	0%	0%	6%	0%	6%
Withdrawal	0%	46%	0%	0%	0%	0%
Total Percent	0%	100%	0%	100%	0%	100%
Total Enrolled	0	35	0	18	0	16

## Chabot Success Rates By Ethnicity and Semester Course: ECD 88



		Fa 2007	Sp 2008	Fa 2008	Sp 2009	Fa 2009	Sp 2010
African A	merican						
	Success	0%	43%	0%	100%	0%	100%
	Non-Success	0%	0%	0%	0%	0%	0%
	Withdrawal	0%	57%	0%	0%	0%	0%
	Total Percent	0%	100%	0%	100%	0%	100%
	Total Enrolled	0	7	0	2	0	1
Asian							
	Success	0%	89%	0%	100%	0%	88%
	Non-Success	0%	0%	0%	0%	0%	13%
	Withdrawal	0%	11%	0%	0%	0%	0%
	Total Percent	0%	100%	0%	100%	0%	100%
	Total Enrolled	0	9	0	7	0	8
Filipino							
•	Success	0%	0%	0%	100%	0%	100%
	Non-Success	0%	0%	0%	0%	0%	0%
	Withdrawal	0%	100%	0%	0%	0%	0%
	Total Percent	0%	100%	0%	100%	0%	100%
	Total Enrolled	0	1	0	2	0	1
Latino		·	•	•	_	•	•
	Success	0%	30%	0%	80%	0%	100%
	Non-Success	0%	0%	0%	20%	0%	0%
	Withdrawal	0%	70%	0%	0%	0%	0%
	Total Percent	0%	100%	0%	100%	0%	100%
	Total Enrolled	0	100 %	0	5	0	2
Middle Ea		U	10	U	3	U	2
viiuuie La	Success	0%	0%	0%	0%	0%	0%
	Non-Success	0%	0%	0%	0%	0%	0%
	Withdrawal						
		0%	0%	0%	0%	0%	0%
	Total Percent	0%	0%	0%	0%	0%	0%
	Total Enrolled	0	0	0	0	0	0
Native Am		201	00/	00/	00/	00/	201
	Success	0%	0%	0%	0%	0%	0%
	Non-Success	0%	0%	0%	0%	0%	0%
	Withdrawal	0%	100%	0%	0%	0%	0%
	Total Percent	0%	100%	0%	0%	0%	0%
	Total Enrolled	0	1	0	0	0	0
Pacific Isl							
	Success	0%	0%	0%	0%	0%	0%
	Non-Success	0%	0%	0%	0%	0%	0%
	Withdrawal	0%	0%	0%	0%	0%	0%
	Total Percent	0%	0%	0%	0%	0%	0%
	Total Enrolled	0	0	0	0	0	0
White							
	Success	0%	83%	0%	100%	0%	100%
	Non-Success	0%	0%	0%	0%	0%	0%
	Withdrawal	0%	17%	0%	0%	0%	0%
	Total Percent	0%	100%	0%	100%	0%	100%
	Total Enrolled	0	6	0	1	0	4