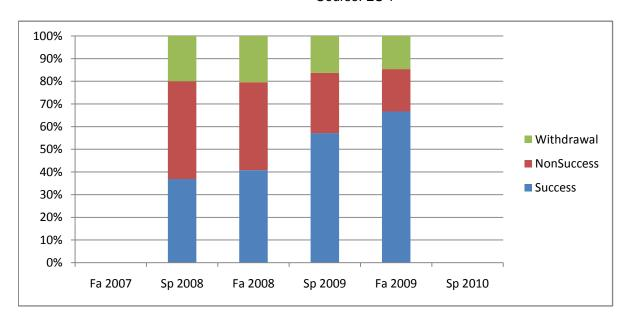
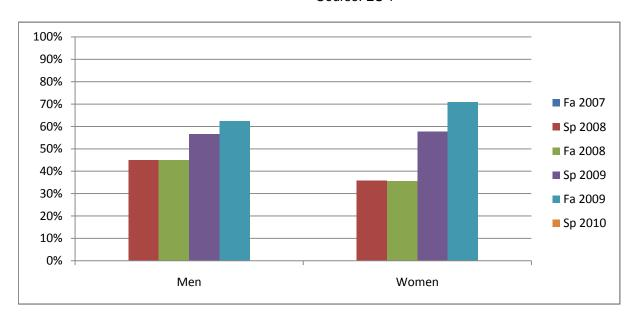
Chabot Success, Non-Success, and Withdrawal Rates By Semester Course: ES 1



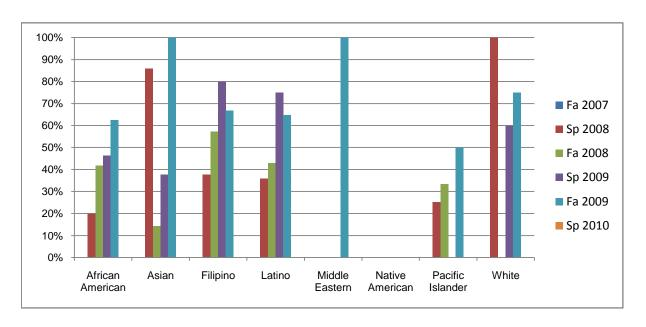
	Fa 2007	Sp 2008	Fa 2008	Sp 2009	Fa 2009	Sp 2010
Success	0%	37%	41%	57%	67%	0%
Non-Success	0%	43%	39%	27%	19%	0%
Withdrawal	0%	20%	20%	16%	15%	0%
Total Percent	0%	100%	100%	100%	100%	0%
Total Enrolled	0	65	49	49	48	0

Chabot Success Rates By Gender and Semester Course: ES 1



	Fa 2007	Sp 2008	Fa 2008	Sp 2009	Fa 2009	Sp 2010
Men				-		-
Success	0%	45%	45%	57%	63%	0%
Non-Success	0%	40%	40%	30%	21%	0%
Withdrawal	0%	15%	15%	13%	17%	0%
Total Percent	0%	100%	100%	100%	100%	0%
Total Enrolled	0	20	20	23	24	0
Women						
Success	0%	36%	36%	58%	71%	0%
Non-Success	0%	46%	39%	23%	17%	0%
Withdrawal	0%	18%	25%	19%	13%	0%
Total Percent	0%	100%	100%	100%	100%	0%
Total Enrolled	0	39	28	26	24	0

Chabot Success Rates By Ethnicity and Semester Course: ES 1



		Fa 2007	Sp 2008	Fa 2008	Sp 2009	Fa 2009	Sp 2010
African A	merican						
	Success	0%	20%	42%	46%	63%	0%
	Non-Success	0%	67%	33%	38%	25%	0%
	Withdrawal	0%	13%	25%	15%	13%	0%
	Total Percent	0%	100%	100%	100%	100%	0%
	Total Enrolled	0	15	12	13	8	0
Asian							
	Success	0%	86%	14%	38%	100%	0%
	Non-Success	0%	0%	57%	50%	0%	0%
	Withdrawal	0%	14%	29%	13%	0%	0%
	Total Percent	0%	100%	100%	100%	100%	0%
	Total Enrolled	0	7	7	8	3	0
Filipino							
	Success	0%	38%	57%	80%	67%	0%
	Non-Success	0%	38%	43%	20%	0%	0%
	Withdrawal	0%	25%	0%	0%	33%	0%
	Total Percent	0%	100%	100%	100%	100%	0%
	Total Enrolled	0	8	7	5	3	0
Latino							
	Success	0%	36%	43%	75%	65%	0%
	Non-Success	0%	39%	36%	6%	18%	0%
	Withdrawal	0%	25%	21%	19%	18%	0%
	Total Percent	0%	100%	100%	100%	100%	0%
	Total Enrolled	0	28	14	16	17	0
Middle Ea	stern						
	Success	0%	0%	0%	0%	100%	0%
	Non-Success	0%	0%	0%	0%	0%	0%
	Withdrawal	0%	0%	0%	0%	0%	0%

	Total Percent	0%	0%	0%	0%	100%	0%
	Total Enrolled	0	0	0	0	1	0
Native A	merican						
	Success	0%	0%	0%	0%	0%	0%
	Non-Success	0%	0%	0%	100%	100%	0%
	Withdrawal	0%	0%	0%	0%	0%	0%
	Total Percent	0%	0%	0%	100%	100%	0%
	Total Enrolled	0	0	0	1	1	0
Pacific Is	slander						
	Success	0%	25%	33%	0%	50%	0%
	Non-Success	0%	75%	67%	0%	25%	0%
	Withdrawal	0%	0%	0%	0%	25%	0%
	Total Percent	0%	100%	100%	0%	100%	0%
	Total Enrolled	0	4	3	0	4	0
White							
	Success	0%	100%	0%	60%	75%	0%
	Non-Success	0%	0%	0%	20%	25%	0%
	Withdrawal	0%	0%	100%	20%	0%	0%
	Total Percent	0%	100%	100%	100%	100%	0%
	Total Enrolled	0	1	1	5	4	0