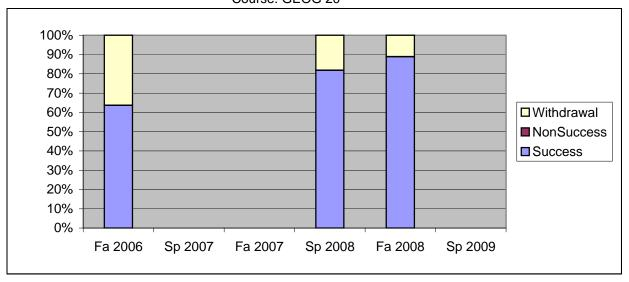
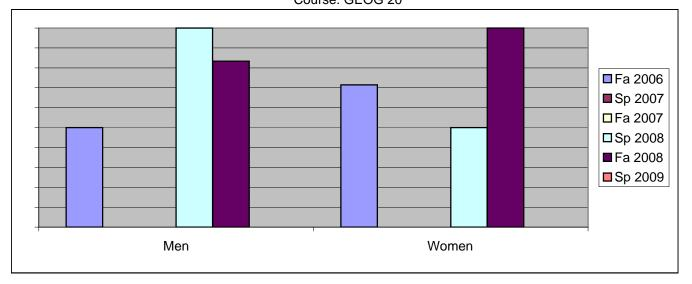
Chabot Success, Non-Success, and Withdrawal Rates By Semester Course: GEOG 20



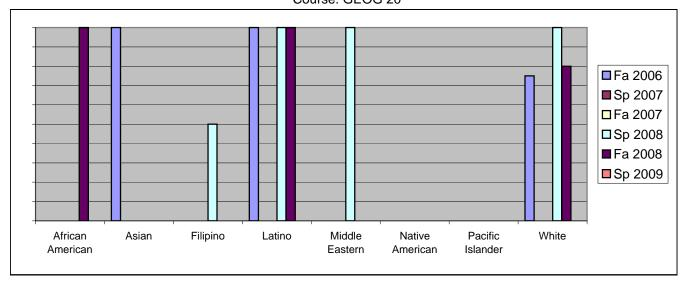
	Fa 2006	Sp 2007	Fa 2007	Sp 2008	Fa 2008	Sp 2009
Success	64%	0%	0%	82%	89%	0%
Non-Success	0%	0%	0%	0%	0%	0%
Withdrawal	36%	0%	0%	18%	11%	0%
Total Percent	100%	0%	0%	100%	100%	0%
Total Enrolled	11	0	0	11	9	0

Chabot Success Rates By Gender and Semester Course: GEOG 20



	Fa 2006	Sp 2007	Fa 2007	Sp 2008	Fa 2008	Sp 2009
Men		•		·		•
Success	50%	0%	0%	100%	83%	0%
Non-Success	0%	0%	0%	0%	0%	0%
Withdrawal	50%	0%	0%	0%	17%	0%
Total Percent	100%	0%	0%	100%	100%	0%
Total Enrolled	4	0	0	5	6	0
Women						
Success	71%	0%	0%	50%	100%	0%
Non-Success	0%	0%	0%	0%	0%	0%
Withdrawal	29%	0%	0%	50%	0%	0%
Total Percent	100%	0%	0%	100%	100%	0%
Total Enrolled	7	0	0	4	3	0

Chabot Success Rates By Ethnicity and Semester Course: GEOG 20



		Fa 2006	Sp 2007	Fa 2007	Sp 2008	Fa 2008	Sp 2009	
African American								
	Success	0%	0%	0%	0%			
	Non-Success	0%	0%					
	Withdrawal	100%						
	Total Percent	100%						
	Total Enrolled	3	0	0	0	2	0	
Asian								
	Success	100%						
	Non-Success	0%			0%			
	Withdrawal	0%	0%					
	Total Percent	100%	0%	0%	100%	0%	0%	
	Total Enrolled	1	0	0	1	0	0	
Filipino								
	Success	0%						
	Non-Success	0%			0%			
	Withdrawal	0%	0%	0%			0%	
	Total Percent	0%	0%	0%	100%	0%	0%	
	Total Enrolled	0	0	0	2	0	0	
Latino								
	Success	100%	0%	0%	100%	100%	0%	
	Non-Success	0%	0%	0%	0%	0%	0%	
	Withdrawal	0%						
	Total Percent	100%	0%	0%	100%	100%	0%	
	Total Enrolled	2	0	0	2	1	0	
Middle E	astern							
	Success	0%						
	Non-Success	0%	0%	0%	0%		0%	
	Withdrawal	0%	0%	0%	0%	0%	0%	
	Total Percent	0%	0%	0%	100%	0%	0%	
	Total Enrolled	0	0	0	1	0	0	
Native American								
	Success	0%						
	Non-Success	0%	0%	0%	0%	0%	0%	
	Withdrawal	0%	0%	0%	0%	0%	0%	

	Total Percent	0%	0%	0%	0%	0%	0%
	Total Enrolled	0	0	0	0	0	0
Pacific Is	slander						
	Success	0%	0%	0%	0%	0%	0%
	Non-Success	0%	0%	0%	0%	0%	0%
	Withdrawal	0%	0%	0%	0%	0%	0%
	Total Percent	0%	0%	0%	0%	0%	0%
	Total Enrolled	0	0	0	0	0	0
White							
	Success	75%	0%	0%	100%	80%	0%
	Non-Success	0%	0%	0%	0%	0%	0%
	Withdrawal	25%	0%	0%	0%	20%	0%
	Total Percent	100%	0%	0%	100%	100%	0%
	Total Enrolled	4	0	0	3	5	0