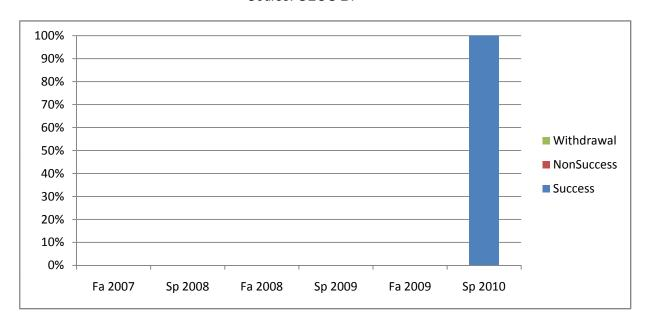
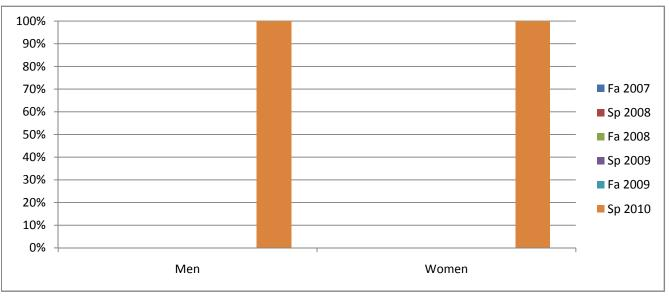
Chabot Success, Non-Success, and Withdrawal Rates By Semester Course: GEOG 21



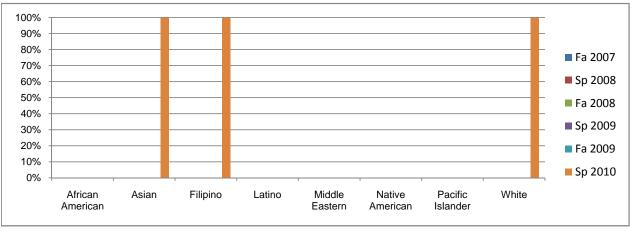
Total Enrolled	0	0	0	0	0	5
Total Percent	0%	0%	0%	0%	0%	100%
Withdrawal	0%	0%	0%	0%	0%	0%
Non-Success	0%	0%	0%	0%	0%	0%
Success	0%	0%	0%	0%	0%	100%
	Fa 2007	Sp 2008	Fa 2008	Sp 2009	Fa 2009	Sp 2010

Chabot Success Rates By Gender and Semester Course: GEOG 21



	Fa 2007	Sp 2008	Fa 2008	Sp 2009	Fa 2009	Sp 2010
Men						
Success	0%	0%	0%	0%	0%	100%
Non-Success	0%	0%	0%	0%	0%	0%
Withdrawal	0%	0%	0%	0%	0%	0%
Total Percent	0%	0%	0%	0%	0%	100%
Total Enrolled	0	0	0	0	0	2
Women						
Success	0%	0%	0%	0%	0%	100%
Non-Success	0%	0%	0%	0%	0%	0%
Withdrawal	0%	0%	0%	0%	0%	0%
Total Percent	0%	0%	0%	0%	0%	100%
Total Enrolled	0	0	0	0	0	3

Chabot Success Rates By Ethnicity and Semester Course: GEOG 21



		Fa 2007	Sp 2008	Fa 2008	Sp 2009	Fa 2009	Sp 2010
African Americ	an						
Sı	uccess	0%	0%	0%	0%	0%	0%
N	on-Success	0%	0%	0%	0%	0%	0%
W	/ithdrawal	0%	0%	0%	0%	0%	0%
To	otal Percent	0%	0%	0%	0%	0%	0%
To	otal Enrolled	0	0	0	0	0	0
Asian							
Sı	uccess	0%	0%	0%	0%	0%	100%
N	on-Success	0%	0%	0%	0%	0%	0%
W	/ithdrawal	0%	0%	0%	0%	0%	0%
To	otal Percent	0%	0%	0%	0%	0%	100%
To	otal Enrolled	0	0	0	0	0	1
ilipino							
Sı	uccess	0%	0%	0%	0%	0%	100%
N	on-Success	0%	0%	0%	0%	0%	0%
W	/ithdrawal	0%	0%	0%	0%	0%	0%
To	otal Percent	0%	0%	0%	0%	0%	100%
To	otal Enrolled	0	0	0	0	0	1
atino							
Sı	uccess	0%	0%	0%	0%	0%	0%
N	on-Success	0%	0%	0%	0%	0%	0%
W	/ithdrawal	0%	0%	0%	0%	0%	0%
To	otal Percent	0%	0%	0%	0%	0%	0%
To	otal Enrolled	0	0	0	0	0	C
liddle Eastern							
Sı	uccess	0%	0%	0%	0%	0%	0%
N	on-Success	0%	0%	0%	0%	0%	0%
W	/ithdrawal	0%	0%	0%	0%	0%	0%
To	otal Percent	0%	0%	0%	0%	0%	0%
To	otal Enrolled	0	0	0	0	0	C
ative America		•	•	•		•	
	uccess	0%	0%	0%	0%	0%	0%
_	on-Success	0%	0%	0%	0%	0%	0%
	ithdrawal	0%	0%	0%	0%	0%	0%
	otal Percent	0%	0%	0%	0%	0%	0%
	otal Enrolled	0	0	0	0	0	0
acific Islander		·	ŭ	ŭ	ŭ	ŭ	•
	uccess	0%	0%	0%	0%	0%	0%
_	on-Success	0%	0%	0%	0%	0%	0%
	ithdrawal	0%	0%	0%	0%	0%	0%
= =	otal Percent	0%	0%	0%	0%	0%	0%
	otal Enrolled	0 %	0	0	0	0	0 /0
Vhite	Juli Elliolieu	U	· ·	0	ŭ	o o	•
	uccess	0%	0%	0%	0%	0%	100%
_	on-Success	0%	0%	0%	0%	0%	0%
	ithdrawal	0%	0%	0%	0%	0%	0%
	otal Percent	0%	0%	0%	0%	0%	
							100%
10	otal Enrolled	0	0	0	0	0	2