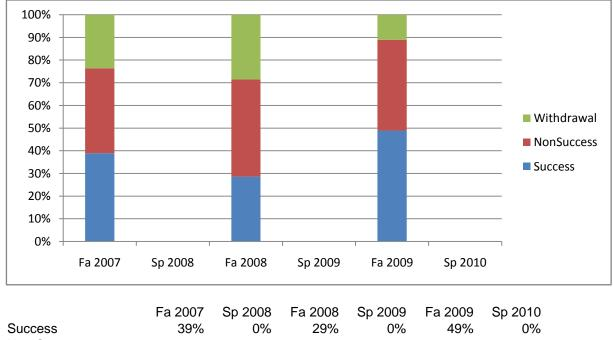
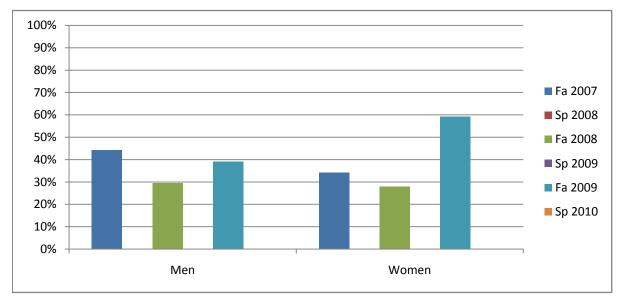
Chabot Success, Non-Success, and Withdrawal Rates By Semester Course: HIS 20

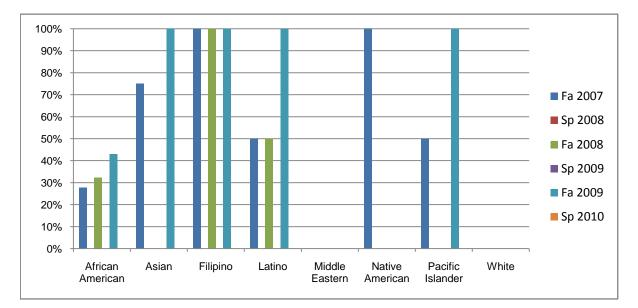


	1 4 2007	Op 2000	1 a 2000	Op 2003	1 a 2005	00 2010
Success	39%	0%	29%	0%	49%	0%
Non-Success	38%	0%	43%	0%	40%	0%
Withdrawal	24%	0%	29%	0%	11%	0%
Total Percent	100%	0%	100%	0%	100%	0%
Total Enrolled	72	0	42	0	45	0



## Chabot Success Rates By Gender and Semester Course: HIS 20

	Fa 2007	Sp 2008	Fa 2008	Sp 2009	Fa 2009	Sp 2010
Men						
Success	44%	0%	29%	0%	39%	0%
Non-Success	35%	0%	35%	0%	39%	0%
Withdrawal	21%	0%	35%	0%	22%	0%
Total Percent	100%	0%	100%	0%	100%	0%
Total Enrolled	34	0	17	0	23	0
Women						
Success	34%	0%	28%	0%	59%	0%
Non-Success	39%	0%	48%	0%	41%	0%
Withdrawal	26%	0%	24%	0%	0%	0%
Total Percent	100%	0%	100%	0%	100%	0%
Total Enrolled	38	0	25	0	22	0



## Chabot Success Rates By Ethnicity and Semester Course: HIS 20

		Fa 2007	Sp 2008	Fa 2008	Sp 2009	Fa 2009	Sp 2010
African A	merican						
	Success	28%	0%	32%	0%	43%	0%
	Non-Success	44%	0%	39%	0%	43%	0%
	Withdrawal	28%	0%	29%	0%	14%	0%
	Total Percent	100%	0%	100%	0%	100%	0%
	Total Enrolled	54	0	31	0	35	0
Asian							
	Success	75%	0%	0%	0%	100%	0%
	Non-Success	0%	0%	0%	0%	0%	0%
	Withdrawal	25%	0%	0%	0%	0%	0%
	Total Percent	100%	0%	0%	0%	100%	0%
	Total Enrolled	4	0	0	0	1	0
Filipino							
	Success	100%	0%	100%	0%	100%	0%
	Non-Success	0%	0%	0%	0%	0%	0%
	Withdrawal	0%	0%	0%	0%	0%	0%
	Total Percent	100%	0%	100%	0%	100%	0%
	Total Enrolled	1	0	1	0	2	0
Latino							
	Success	50%	0%	50%	0%	100%	0%
	Non-Success	0%	0%	0%	0%	0%	0%
	Withdrawal	50%	0%	50%	0%	0%	0%
	Total Percent	100%	0%	100%	0%	100%	0%
	Total Enrolled	2	0	2	0	2	0
Middle Ea	astern						
	Success	0%	0%	0%	0%	0%	0%
	Non-Success	0%	0%	0%	0%	0%	0%
	Withdrawal	0%	0%	0%	0%	0%	0%

	Total Percent	0%	0%	0%	0%	0%	0%
	Total Enrolled	0	0	0	0	0	0
Native American							
	Success	100%	0%	0%	0%	0%	0%
	Non-Success	0%	0%	0%	0%	0%	0%
	Withdrawal	0%	0%	0%	0%	0%	0%
	Total Percent	100%	0%	0%	0%	0%	0%
	Total Enrolled	1	0	0	0	0	0
Pacific Is	slander						
	Success	50%	0%	0%	0%	100%	0%
	Non-Success	50%	0%	0%	0%	0%	0%
	Withdrawal	0%	0%	0%	0%	0%	0%
	Total Percent	100%	0%	0%	0%	100%	0%
	Total Enrolled	2	0	0	0	1	0
White							
	Success	0%	0%	0%	0%	0%	0%
	Non-Success	0%	0%	100%	0%	0%	0%
	Withdrawal	0%	0%	0%	0%	0%	0%
	Total Percent	0%	0%	100%	0%	0%	0%
	Total Enrolled	0	0	1	0	0	0