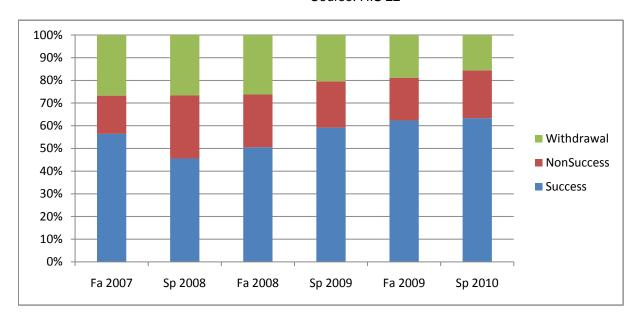
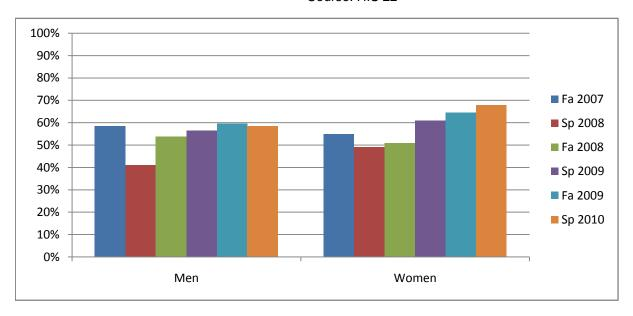
Chabot Success, Non-Success, and Withdrawal Rates By Semester Course: HIS 22



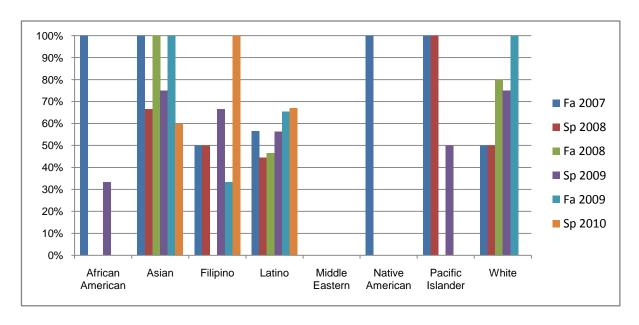
Total Enrolled	101	90	103	93	138	109
Total Percent	100%	100%	100%	100%	100%	100%
Withdrawal	27%	27%	26%	20%	19%	16%
Non-Success	17%	28%	23%	20%	19%	21%
Success	56%	46%	50%	59%	62%	63%
	Fa 2007	Sp 2008	Fa 2008	Sp 2009	Fa 2009	Sp 2010

Chabot Success Rates By Gender and Semester Course: HIS 22



	Fa 2007	Sp 2008	Fa 2008	Sp 2009	Fa 2009	Sp 2010
Men		•				·
Success	58%	41%	54%	57%	60%	58%
Non-Success	15%	15%	21%	20%	19%	26%
Withdrawal	27%	44%	26%	24%	21%	15%
Total Percent	100%	100%	100%	100%	100%	100%
Total Enrolled	48	39	39	46	57	53
Women						
Success	55%	49%	51%	61%	65%	68%
Non-Success	20%	39%	25%	22%	19%	16%
Withdrawal	25%	12%	25%	17%	16%	16%
Total Percent	100%	100%	100%	100%	100%	100%
Total Enrolled	51	49	61	46	79	56

Chabot Success Rates By Ethnicity and Semester Course: HIS 22



	Fa 2007	Sp 2008	Fa 2008	Sp 2009	Fa 2009	Sp 2010
African American		•				
Success	100%	0%	0%	33%	0%	0%
Non-Success	0%	0%	0%	0%	100%	100%
Withdrawal	0%	100%	100%	67%	0%	0%
Total Percent	100%	100%	100%	100%	100%	100%
Total Enrolled	1	2	1	3	3	2
Asian						
Success	100%	67%	100%	75%	100%	60%
Non-Success	0%	0%	0%	25%	0%	20%
Withdrawal	0%	33%	0%	0%	0%	20%
Total Percent	100%	100%	100%	100%	100%	100%
Total Enrolled	3	3	5	4	1	5
Filipino						
Success	50%	50%	0%	67%	33%	100%
Non-Success	0%	0%	0%	0%	17%	0%
Withdrawal	50%	50%	0%	33%	50%	0%
Total Percent	100%	100%	0%	100%	100%	100%
Total Enrolled	2	2	0	3	6	1
Latino						
Success	57%	44%	47%	56%	65%	67%
Non-Success	18%	31%	24%	21%	16%	19%
Withdrawal	25%	25%	29%	23%	19%	14%
Total Percent	100%	100%	100%	100%	100%	100%
Total Enrolled	83	72	86	71	113	94
Middle Eastern						
Success	0%	0%	0%	0%	0%	0%
Non-Success	0%	0%	0%	0%	0%	0%
Withdrawal	0%	0%	0%	0%	0%	0%

	Total Percent	0%	0%	0%	0%	0%	0%
	Total Enrolled	0	0	0	0	0	0
Native A	merican						
	Success	100%	0%	0%	0%	0%	0%
	Non-Success	0%	0%	0%	0%	0%	0%
	Withdrawal	0%	0%	100%	0%	0%	0%
	Total Percent	100%	0%	100%	0%	0%	0%
	Total Enrolled	1	0	1	0	0	0
Pacific Is	slander						
	Success	100%	100%	0%	50%	0%	0%
	Non-Success	0%	0%	0%	50%	100%	0%
	Withdrawal	0%	0%	0%	0%	0%	0%
	Total Percent	100%	100%	0%	100%	100%	0%
	Total Enrolled	1	1	0	2	2	0
White							
	Success	50%	50%	80%	75%	100%	0%
	Non-Success	0%	38%	20%	25%	0%	50%
	Withdrawal	50%	13%	0%	0%	0%	50%
	Total Percent	100%	100%	100%	100%	100%	100%
	Total Enrolled	2	8	5	4	3	2