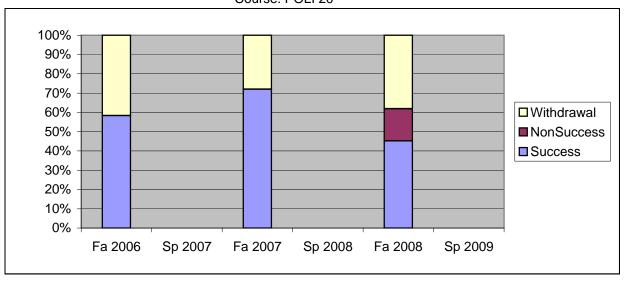
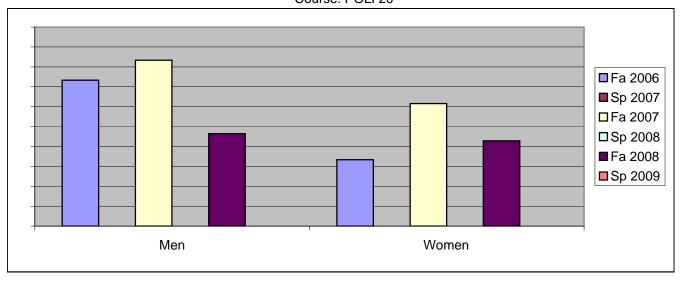
Chabot Success, Non-Success, and Withdrawal Rates By Semester Course: POLI 20



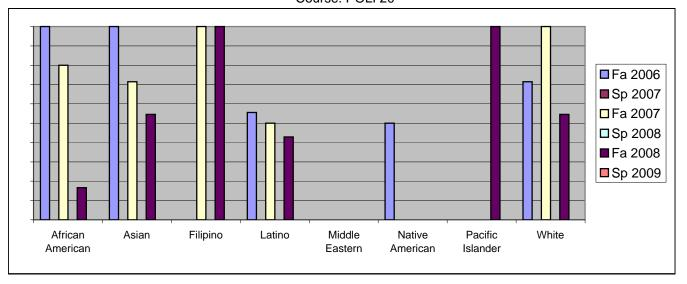
	Fa 2006	Sp 2007	Fa 2007	Sp 2008	Fa 2008	Sp 2009
Success	58%	0%	72%	0%	45%	0%
Non-Success	0%	0%	0%	0%	17%	0%
Withdrawal	42%	0%	28%	0%	38%	0%
Total Percent	100%	0%	100%	0%	100%	0%
Total Enrolled	24	0	25	0	42	0

Chabot Success Rates By Gender and Semester Course: POLI 20



	Fa 2006	Sp 2007	Fa 2007	Sp 2008	Fa 2008	Sp 2009
Men		•		·		•
Success	73%	0%	83%	0%	46%	0%
Non-Success	0%	0%	0%	0%	21%	0%
Withdrawal	27%	0%	17%	0%	32%	0%
Total Percent	100%	0%	100%	0%	100%	0%
Total Enrolled	15	0	12	0	28	0
Women						
Success	33%	0%	62%	0%	43%	0%
Non-Success	0%	0%	0%	0%	7%	0%
Withdrawal	67%	0%	38%	0%	50%	0%
Total Percent	100%	0%	100%	0%	100%	0%
Total Enrolled	9	0	13	0	14	0

Chabot Success Rates By Ethnicity and Semester Course: POLI 20



		Fa 2006	Sp 2007	Fa 2007	Sp 2008	Fa 2008	Sp 2009
African A	merican						
	Success	100%			0%		
	Non-Success	0%			0%		
	Withdrawal	0%	0%		0%		
	Total Percent	100%			0%	100%	0%
	Total Enrolled	1	0	5	0	6	0
Asian							
	Success	100%					
	Non-Success	0%	0%	0%	0%		
	Withdrawal	0%	0%		0%		
	Total Percent	100%	0%	100%	0%		0%
	Total Enrolled	1	0	7	0	11	0
Filipino							
	Success	0%	0%	100%	0%	100%	0%
	Non-Success	0%	0%	0%	0%	0%	0%
	Withdrawal	100%	0%	0%	0%	0%	0%
	Total Percent	100%	0%	100%	0%	100%	0%
	Total Enrolled	3	0	1	0	1	0
Latino							
	Success	56%	0%	50%	0%	43%	0%
	Non-Success	0%	0%	0%	0%	14%	0%
	Withdrawal	44%	0%	50%	0%	43%	0%
	Total Percent	100%	0%	100%	0%	100%	0%
	Total Enrolled	9	0	6	0	7	0
Middle Ea	astern						
	Success	0%	0%	0%	0%	0%	0%
	Non-Success	0%	0%	0%	0%	0%	0%
	Withdrawal	0%	0%	0%	0%	0%	0%
	Total Percent	0%	0%	0%	0%	0%	0%
	Total Enrolled	0	0	0	0	0	0
Native Ar	merican						
	Success	50%					
	Non-Success	0%	0%	0%			0%
	Withdrawal	50%	0%	0%	0%	0%	0%

	Total Percent	100%	0%	0%	0%	0%	0%	
	Total Enrolled	2	0	0	0	0	0	
Pacific Is	slander							
	Success	0%	0%	0%	0%	100%	0%	
	Non-Success	0%	0%	0%	0%	0%	0%	
	Withdrawal	0%	0%	0%	0%	0%	0%	
	Total Percent	0%	0%	0%	0%	100%	0%	
	Total Enrolled	0	0	0	0	1	0	
White	Total Enrolled	0	0	0	0	1	0	
White	Total Enrolled Success	0 71%	0 0%	0 100%	0	1 55%	0 0%	
White			-	-	-	•	-	
White	Success	71%	0%	100%	0%	55%	0%	
White	Success Non-Success	71% 0%	0% 0%	100% 0%	0% 0%	55% 18%	0% 0%	