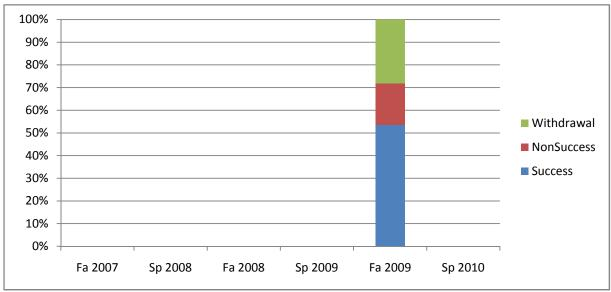
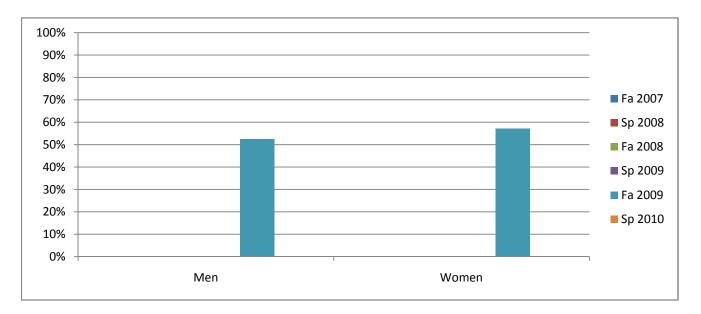
Chabot Success, Non-Success, and Withdrawal Rates By Semester Course: POLI 40



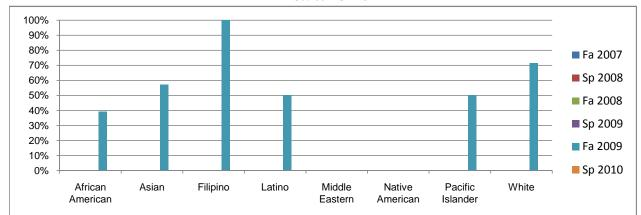
	Fa 2007	Sp 2008	Fa 2008	Sp 2009	Fa 2009	Sp 2010
Success	0%	0%	0%	0%	54%	0%
Non-Success	0%	0%	0%	0%	18%	0%
Withdrawal	0%	0%	0%	0%	28%	0%
Total Percent	0%	0%	0%	0%	100%	0%
Total Enrolled	0	0	0	0	71	0

Chabot Success Rates By Gender and Semester Course: POLI 40



	Fa 2007	Sp 2008	Fa 2008	Sp 2009	Fa 2009	Sp 2010
Men						
Success	0%	0%	0%	0%	53%	0%
Non-Success	0%	0%	0%	0%	20%	0%
Withdrawal	0%	0%	0%	0%	28%	0%
Total Percent	0%	0%	0%	0%	100%	0%
Total Enrolled	0	0	0	0	40	0
Women						
Success	0%	0%	0%	0%	57%	0%
Non-Success	0%	0%	0%	0%	18%	0%
Withdrawal	0%	0%	0%	0%	25%	0%
Total Percent	0%	0%	0%	0%	100%	0%
Total Enrolled	0	0	0	0	28	0

Chabot Success Rates By Ethnicity and Semester Course: POLI 40



		Fa 2007	Sp 2008	Fa 2008	Sp 2009	Fa 2009	Sp 2010
African Ar	nerican						
	Success	0%	0%	0%	0%	39%	0%
	Non-Success	0%	0%	0%	0%	22%	0%
	Withdrawal	0%	0%	0%	0%	39%	0%
	Total Percent	0%	0%	0%	0%	100%	0%
	Total Enrolled	0	0	0	0	23	0
Asian							
	Success	0%	0%	0%	0%	57%	0%
	Non-Success	0%	0%	0%	0%	14%	0%
	Withdrawal	0%	0%	0%	0%	29%	0%
	Total Percent	0%	0%	0%	0%	100%	0%
	Total Enrolled	0	0	0	0	7	0
Filipino							
	Success	0%	0%	0%	0%	100%	0%
	Non-Success	0%	0%	0%	0%	0%	0%
	Withdrawal	0%	0%	0%	0%	0%	0%
	Total Percent	0%	0%	0%	0%	100%	0%
	Total Enrolled	0	0	0	0	1	0
Latino							
	Success	0%	0%	0%	0%	50%	0%
	Non-Success	0%	0%	0%	0%	33%	0%
	Withdrawal	0%	0%	0%	0%	17%	0%
	Total Percent	0%	0%	0%	0%	100%	0%
	Total Enrolled	0	0	0	0	18	0
Middle East	stern						
	Success	0%	0%	0%	0%	0%	0%
	Non-Success	0%	0%	0%	0%	0%	0%
	Withdrawal	0%	0%	0%	0%	0%	0%
	Total Percent	0%	0%	0%	0%	0%	0%
	Total Enrolled	0	0	0	0	0	0
Native Am			-			-	
	Success	0%	0%	0%	0%	0%	0%
	Non-Success	0%	0%	0%	0%	0%	0%
	Withdrawal	0%	0%	0%	0%	0%	0%
	Total Percent	0%	0%	0%	0%	0%	0%
	Total Enrolled	0	0	0	0	0	0
Pacific Isla		·	•	•	•	•	•
i donio ion	Success	0%	0%	0%	0%	50%	0%
	Non-Success	0%	0%	0%	0%	0%	0%
	Withdrawal	0%	0%	0%	0%	50%	0%
	Total Percent	0%	0%	0%	0%	100%	0%
	Total Enrolled	0/8	0 /8	0 /8	0 /8	2	0 /8
White	Total Enrolled	U	Ū	Ū	U	2	U
winte	Success	0%	0%	0%	0%	71%	0%
	Non-Success	0%	0%	0%	0%	7%	0%
	Withdrawal	0%	0%	0%	0%	21%	0%
	Total Percent	0%	0% 0%	0%	0%	21% 100%	0%
	Total Enrolled	0%	0%	0%	0%	100% 14	0%
	rotar Enrolled	U	U	U	U	14	U